

NPK Exclusively from MPT



PNEUMATIC TOOL

Industrial Air Tools

Get it Fast Get it First

Serving All Industries

- Aircraft
- Rental
- Assembly
- Foundry
- Automotive
 Construction
- Petro Chemical

1-800-521-8104 · www.michiganpneumatic.com

The Michigan Pneumatic Tool Experts Deliver The Solutions To Your Air Tool Needs

Need to know where to turn for the right tools for your job? Our dedicated team has the experience and know-how to give you the quality products and service you require. Take advantage of our knowledge today for the solutions to your air tool needs.

Michigan Pneumatic air tools are designed to be safe, dependable and affordable. Our products are highly engineered to meet our rigid quality standards. Every tool in the **MPT** line is tested for performance, strength, durability and precision accuracy to ensure unsurpassed quality. This quality, plus great savings, is reflected in the increasing number of **MPT** tools found in every industry around the world.

MPT tools are completely guaranteed. When a tool shows signs of wear and parts need to be replaced, we are ready to provide any part you need from our large inventory. You are assured fast, reliable service from company you know and trust.



Gary Wine



OPERATIONSMatthew Holiday, Tracy Monthei
Bridget Butler, Michelle Dankanics



CUSTOMER SERVICE
Theresa Charles, Julie Sprau
Dawn Mathews



Robert Arthur Vice President



Howard Davidson
General Manager



ACCOUNTING
Karen Polaski, Nancy Self
Bev Lakomy, Gayle Vernatt

MICHIGAN PNEUMATIC TOOL, INC.

America's Largest, Most Dependable Air Tool Dealer, Featuring Top Quality, Guaranteed Air Tools And Equipment For Immediate Delivery At Competitive Prices







The MPT Promise

Michigan Pneumatic is committed to providing top quality products designed to stand up under the most rigorous applications, as well as providing fully personalized service for every sale by our qualified staff. We promise to every MPT distributor and end user to maintain our standard of high dependability at competitive and reasonable prices. We insist upon quality, and backup every product with our MPT warranty. That's a promise we strive to keep.

Full Line Inventory

Michigan Pneumatic maintains millions of dollars of inventory, in a wide selection of tools and equipment for a wide range of business and industries. Our product line includes all kinds of hoisting and material handling equipment; a complete line of air tools and accessories for every job, from sanders, hammers, impacts and grinders to powerful tuggers. Our service oriented company and well-stocked warehouse assure fast, dependable delivery.

Parts Department

We at MPT take pride in the size and efficiency of our parts department. Our goal is to keep a continuous stock of replacement parts for immediate delivery. From the smallest washer to any large housing, you can rely on our parts department for speedy, efficient service. We carry a comprehensive parts inventory for all air tools sold by Michigan Pneumatic Tool, as well as ensuring all parts are available for quick delivery. Rest assured that when replacement parts are needed, our qualified staff can select from one of the largest parts departments in the nation.

Unique Trade-In Offer

Michigan Pneumatic offers a generous trade-in allowance on used air tools. This allowance will be applied toward the purchase of any new MPT tool. We will gladly assign a value upon receipt of your surplus or unneeded tools. We are sure you will be pleased with our favorable quotations. Send in your old tools and save.

Repair Department

Our repair department is staffed by competent technicians who know air tools. Our experienced technicians are trained to rebuild any make of air tool, the factory way. Every tool is completely torn down and examined for wear and tear. Worn parts are replaced to reduce maintenance costs and unnecessary tool replacement. We will furnish an estimate when the cost to repair exceeds 50% of the price of the tool, or when requested. Every repair is completely guaranteed. Send your tools in today.

Pricing Policy

Dependability and fair pricing are features of **Michigan Pneumatic**. We offer savings of up to 50% in comparison with other manufacturers selling quality industrial tools. How do we do it? We work on a small markup and fast turnover. The customer benefits on the price. You buy with complete confidence because every tool is completely guaranteed.



Dave Dolinski, Jeff Dever Eric Moon, Derrick Trottier



Joe Ruder, Robert Ferrari, Rick Stillings Alan Kurth, Jason Mumau, Ken Thompson



SHIPPING
Nick Ploch, Sam Collier, Eric Socia
Tommy Gordon, Tracy Monthei



MICHIGAN PNEUMATIC® Tool, Inc.

Dear Customer,

We here at Michigan Pneumatic Tool proudly present our newest, most comprehensive catalog ever. This edition has been carefully compiled to inform you of our wide selection of quality products at reasonable and competitive prices. In addition to our quality tools and equipment that you've come to know and trust, we are pleased to introduce the latest new air tool models on the market.

Michigan Pneumatic Tool has always been a service-oriented company, stocking a tremendous variety of tools and equipment for immediate delivery. Most orders are shipped from stock the same day they are received, and as always, our repair department provides you with expert service and replacement parts for all brands of air tools.

All of our products are covered by our unconditional money back guarantee. We take special pride in our selection of tools and the service provided by Michigan Pneumatic Tool, where sixty-six years of experience accompanies every tool.

Our staff promises to provide you with fast and efficient service for all of your air tool requirements.

Yours truly,

Gary Wine President

Michigan Pneumatic Tool, Inc.

Michigan Pneumatic Stretches Air Tool Buying Power

As a leader in the industry, **Michigan Pneumatic** was the first to import quality air tools over forty years ago. Today, combined expertise in this field and tremendous buying power assures you, the customer, of getting more for your money with **Michigan Pneumatic**.

Significant savings are only part of the **Michigan Pneumatic** objective. We save you time by offering the ability to compare the advantages of various tools at your convenience. Buy with complete confidence knowing every product is quality tested and completely guaranteed. **Michigan Pneumatic** insists on quality, and every product is backed up with the **Michigan Pneumatic** warranty.

LIMITED EXPRESS WARRANTY

Michigan Pneumatic Tool, Inc. makes every effort to ensure that its products are of high quality, and warrants all new products it sells to be free from defects in materials and workmanship for a period of one hundred eighty (180) days from the date of original purchase. All rebuilt products carry a thirty (30) day warranty.

This warranty shall not apply to defects due, directly or indirectly, to abuse, misuse, negligence, normal wear and tear or improper maintenance, nor shall it apply to any product which has been repaired or altered outside of our facilities.

Should any product fail to provide satisfactory service, return the complete product requiring warranty service to **Michigan Pneumatic Tool** for examination, with transportation charges prepaid, together with an explanation of the complaint and proof of purchase. **Michigan Pneumatic Tool** guarantees to repair or replace any product found upon our inspection to be so defective.

Michigan Pneumatic Tool makes no other warranty expressed or implied and expressly disclaims any implied warranty of merchantability or fitness for a particular purpose. There are no warranties which extend beyond the description contained herein.

Michigan Pneumatic Tool shall in no event be liable for death, injuries to persons or property, or for incidental, consequential, indirect or special damages of any nature arising from the sale or use of the products, excepting only the cost or expense of repair and replacement as described above.

This warranty gives the customer specific legal rights. Other legal rights may vary from state to state.

Delivery	
	the world. Any shipments over 150 lbs. will be shipped
	via truck, freight collect.
Terms	Net 30 days, FOB Detroit. 1-1/2% service charge per
	month (18% per annum) will be added on past due
	invoices. For immediate delivery, if credit has not yet been
	established, we will gladly ship C.O.D., freight collect, or
	accept MC/VISA (Some restrictions may apply). When
	sending a check with your order, add a minimum shipping
	and handling charge of \$8.50. We will bill you for any
	difference in freight charges.
Handling Fee	\$4.25 per package (UPS), \$5.00 per pallet LTL
Minimum Billing	\$25.00 Net. (\$50.00 if using Credit Card)
Returns	There is a 20% restocking charge on all returns. Before
	returning items, you must obtain a Return Authorization
	Number. This must be done within five (5) days of receipt
	of items. Ship returns, freight prepaid, in the original
	cartons. Upon receipt of the returned items, in unused
	and acceptable condition, we will issue a credit to your
	account.
	dooddiit.

Damages/Shortages On arrival, the consignments should be carefully and

thoroughly inspected for any sign of damage or shortage.

Any damage or shortage should be noted on the freight bill before signing the receipt. If the item cannot be inspected properly, we recommend you sign the freight bill marked "Subject To Inspection". It is your responsibility to report immediately to the carrier any package or crate received in a damaged condition, and to request an inspection report. If you notice any damage after unpacking the shipment, notify the transport company immediately and request an inspection. Damage claims must be made with the carrier.

NOTE: All packaging material must be retained until the shipment is inspected by the carrier and your claim is settled. Prices of any product are subject to change or withdrawal without notice.

MasterCard V/SA

Prices

When using a credit card, please have your card number, expiration date, V-code and cardholder's name ready.

Table of Contents



Impact Wrenches	. 4
Pulsus Tools	17
Sockets & Screwdriver Accessories	22
Screwdrivers	26
Drills	30
Sanders	44
Die Grinders & Routers	53
Wheel Grinders	62
Air Nippers & Saws	74
Shears & Nibblers	80
Riveters	86
Air Hammers	99
Aircraft Riveters 1	00
Planishing Hammer Accessories	04
Rivet Busters	05
Chipping Hammers	09
Scalers	15
Rammers	24
Clay Diggers & Pavement Breakers 1	29
Concrete Vibrators	35
Rock Drills	36
Hoists & Tuggers	38
Trolleys	44
Tool Balancers & Hose Reels	48
Clamps & Vises	50
Air Line Accessories	52
Filters, Regulators & Lubricators	53
Air Manifolds	56
Hoses & Couplers	57
Air Movers	61
losless d	00



Call Toll Free: I-800-521-8104

Phone: (313) 933-5890 • Fax: (313) 933-0440

www.michiganpneumatic.com • e-mail: mpt@michiganpneumatic.com

America's Largest Manufacturer of Air Tools and Replacement Parts Serving All Industries: Aircraft, Assembly, Automotive, Construction, Foundry and Petro Chemical

PRICES SUBJECT TO CHANGE WITHOUT NOTICE. THIS CATALOG SUPERSEDES ALL PREVIOUS CATALOGS. Copyright ©2008 Michigan Pneumatic® Tool, Inc.

Reversible Auto-Impacts & Ratchets





Features a ball-type anvil. Versatility that combines speed with power. Uses include small engine repairs, water pumps, radiators and air conditioning units. Ideal for use in limited work areas. SH-0719RA 1/4" ratchet head assembly available for Model MP-2760C-ST. SH-30RA 3/8" ratchet head assembly available for MP-728-ST. SH-735RA 1/2" ratchet head assembly available for Model MP-1625-ST.

Model No.	Square Drive	Free Speed	Ultimate Torque	Length	Weight	Rec'd Hose Size	Air Inlet Thread	Avg. Air Consumption
MP-2760C-ST	1/4"	240 rpm	18 ftlbs.	6-1/4"	1.0 lb.	1/4"	1/4"	3.0 cfm
MP-728-ST	3/8"	150 rpm	50 ftlbs.	10"	2.5 lbs.	3/8"	1/4"	4.0 cfm
MP-1625-ST	1/2"	150 rpm	90 ftlbs.	15"	4.5 lbs.	3/8"	1/4"	5.0 cfm



Michigan Pneumatic Model MP-2402P-DD

Power Ratchet - 1/2" Square Drive

Features a ball-type anvil. A true 1/2" ratchet for heavy duty applications. The length of the tool allows for increased leverage on high torque bolts. Ideal for use in limited work areas.

Square Drive1/2"	Length10-11/16"
Free Speed160 rpm	Weight3.0 lbs.
Ultimate Torque95 ftlbs.	Air Inlet Thread1/4"
Rec'd Hose Size3/8"	Avg. Air Consumption 5.0 cfm





Michigan Pneumatic Model MP-720-ST

Straight Impact - 3/8" Square Drive

Features a friction ring anvil. This compact impact is easily maneuverable for hard to reach places, rugged and lightweight. The aluminum housing is protected by rubber guards. Equipped with swivel air inlet and built-in regulator. Butterfly trigger for better speed control.

Square Drive3/8"	Length5-1/2"
Free Speed10000 rpm	Weight2.25 lbs.
Ultimate Torque75 ftlbs.	Air Inlet Thread1/4"
Rec'd Hose Size3/8"	Avg. Air Consumption 3.0 cfm



Ingersoll-Rand Model IR-5000A

Pistol Impact - 1/4" Square Drive

Features a pin-type anvil. Designed for the removal of small nuts and bolts, assembly line work or for use in restricted quarters. **Model MP-5000A-IR** with screwdriver attachment available.

Square Drive1/4" Free Speed1400 rpm	Length
Ultimate Torque20-40 inlbs.	Air Inlet Thread1/4"
Rec'd Hose Size3/8"	Avg. Air Consumption 6.0 cfm

Reversible Auto-Impacts







Michigan Pneumatic Model MP-7125

Angle Impact - 3/8" Square Drive

Features a friction ring anvil. This popular "Angle" 3/8" drive wrench features a rocking dog impact mechanism, built-in power regulator and an instant forward and reverse throttle for speed control. New streamlined design with motor behind clutch mechanism for easy handling.

Square Drive Free Speed	LengthWeight	
Ultimate Torque Rec'd Hose Size	Air Inlet ThreadAvg. Air Consumption	





Michigan Pneumatic Model MP-135-ST

Angle Impact - 3/8" Square Drive

Features a friction ring anvil. Features a built-in regulator for positive speed and torque control and single-handed thru bolt action reverse operation. A ring socket retainer allows for rapid socket changes.

Square	e Drive	3/8"	Length	5"
Free S	peed	10000 rpm	Weight	2.625 lbs.
Ultima	te Torque	75 ftlbs.	Air Inlet Thread	1/4"
Rec'd	Hose Size	3/8"	Avg. Air Consumption	3.0 cfm





Nippon Pneumatic Model SW-12

Angle Impact - 3/8" Square Drive

Features a friction ring anvil. Used mostly in repair shops and garages. Features include lightweight, low air consumption and exceptionally powerful impacting per blow. Also features a built-in power regulator for easy adjustment.

Square Drive3/8"	Length4-7/8"
Free Speed8000 rpm	Weight2.8 lbs.
Ultimate Torque165 ftlbs.	Air Inlet Thread1/4"
Rec'd Hose Size1/4"	Avg. Air Consumption 3.5 cfm





Michigan Pneumatic Model MP-SWH-13

Angle Impact - 1/2" Square Drive

Features a pin-type anvil. Close quarter industrial angle wrench is fully reversible and perfectly balanced for easy maneuverability. Built-in power regulator matches speed and power to each job. **Uses brass end plates for longer wear.**

Square Drive	1/2"	Length	7-7/8"
Free Speed	5800 rpm	Weight	5.3 lbs.
Ultimate Torque	225 ftlbs.	Air Inlet Thread	1/4"
Rec'd Hose Size	3/8"	Avg. Air Consumption	4.0 cfm





Michigan Pneumatic Model MP-121T-ST

Pistol Impact - 1/2" Square Drive

Features a friction ring anvil. Medium duty air wrench has a durable, one-piece balanced housing for comfortable use. Equipped with a single hammer rocking dog clutch mechanism. Has a built-in power regulator for adjustable torque output. Ideal for automobile repair work.

Square Drive	1/2"	Length	6-1/4"
Free Speed	7000 rpm	Weight	5.25 lbs.
Ultimate Torque	250 ftlbs.	Air Inlet Thread	1/4"
Rec'd Hose Size	3/8"	Ava. Air Consumption	4.0 cfm

General Line Impact Wrenches







Michigan Pneumatic Model MP-1700

Pistol Impact - 1/2" Square Drive

Features a friction ring anvil. Twin Hammer clutch mechanism provides good durability and performance. Excellent weight and balance to reduce operator fatigue. High output motor provides high torque levels for removing nuts. Model MP-1700P2 with a 2" extended anvil available. Model MP-1700PA with pin-type anvil available.

Fr To	quare Drive ee Speed orque Range ec'd Hose Size	6500 rpm 37-370 ftlbs.	Weight5.3 I Air Inlet Thread1	bs. /4"
Re	ec'd Hose Size	1/4"	Avg. Air Consumption 23.8	С





Michigan Pneumatic Model MP-3344

Pistol Impact - 1/2" Square Drive

Features a pin-type anvil. Designed for heavy production assembly. Short length for close quarter nutrunning. Uses brass end plates for longer wear. Model MP-3344P2 with a 2" extended anvil available. Industrial model.

Square Drive1/2"	Length7-1/4"
Free Speed7000 rpm	Weight6.6 lbs.
Torque Range 100-331 ftlbs.	Air Inlet Thread1/4"
Rec'd Hose Size3/8"	Avg. Air Consumption 5.3 cfm





Michigan Pneumatic Model MP-2006-ST

Pistol Impact - 3/4" Square Drive

Features a friction ring anvil. Twin hammer design built for power and durability. Well-balanced, comfortable grip handle and low noise combine to reduce operator fatigue. Features a three position power regulator built-in.

Square Drive3/4" Free Speed5500 rpm Torque Range150-950 ftlbs.	Length
Rec'd Hose Size1/2"	Avg. Air Consumption 60 cfm



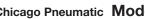


Michigan Pneumatic Model MP-1100-A2

Pistol Impact - 3/4" Square Drive

Features a friction ring anvil. Compact, lightweight wrench has an adjustable power regulator for stabilized torque. 2" extended anvil is standard. Good for medium-duty tire repair and heavy-duty automotive repair.

Square Drive3/ Free Speed5000 rp	•
Torque Range 125-525 ftlk Rec'd Hose Size3/	



Chicago Pneumatic Model CP-797-6

Impact Wrench - 1" Square Drive

Features a friction ring anvil. The 1" workhorse for dependable, reliable service. A truck and trailer tire industry icon.



Working Torque 150-900 ftlbs.	Weight29.75 lbs. Air Inlet Thread1/2"
Rec'd Hose Size1/2"	Avg. Air Consumption 12.0 cfm

General Line Impact Wrenches







Michigan Pneumatic Model MP-1241P-ST

Pistol Impact - 3/8" Square Drive

Features a friction ring anvil. Lightweight, composite motor housing for use in repair shops and garages. Features twin hammer mechanism for power. One hand push button forward-reverse and built-in power regulator.

Square Drive3 Free Speed10000 r	•	
Working Torque 25-200 ftI Rec'd Hose Size3		





Michigan Pneumatic Model MP-1243P-ST

Pistol Impact - 1/2" Square Drive

Features a friction ring anvil. Twin hammer mechanism for power and durability. Features one hand push button forward-reverse and built-in power regulator.

Square Drive1/2"	Length6"
Free Speed11000 rpm	Weight2.6 lbs.
Working Torque 25-250 ftlbs.	Air Inlet Thread1/4"
Rec'd Hose Size3/8"	Avg. Air Consumption 4.0 cfm





Michigan Pneumatic Model MP-3143P1-ST

Pistol Impact - 1/2" Square Drive

Features a friction ring anvil. Ergonomic handle features a thumb operated three position forward and full power reverse lever. Twin hammer mechanism for power.

Square Drive1/2"	Length8"
Free Speed6000 rpm	Weight4.85 lbs.
Working Torque 50-460 ftlbs.	Air Inlet Thread1/4"
Rec'd Hose Size1/2"	Avg. Air Consumption 4.4 cfm



Ingersoll-Rand Model IR-2112

Pistol Impact - 3/8" Square Drive

Features a friction ring anvil. A new addition to the IR line. Ergonomic, lightweight and very high torque.

Square Drive3/8" Free Speed10000 rpm	Length6" Weight
Working Torque 20-150 ftlbs.	Air Inlet Thread1/4"
Rec'd Hose Size3/8"	Avg. Air Consumption 2.5 cfm



Ingersoll-Rand Model IR-2131A

Pistol Impact - 1/2" Square Drive

Features a friction ring anvil. Lightweight, ergonomic impact with push button control features extremely high torque in forward and reverse.

Square Drive	1/2"	Length	7"
Free Speed	9500 rpm	Weight	4.5 lbs.
Working Torque 50	0-400 ftlbs.	Air Inlet Thread	1/4"
Rec'd Hose Size	3/8"	Avg. Air Consumption	4.8 cfm

General Line Impact Wrenches





Ingersoll-Rand Model IR-212

Pistol Impact - 3/8" Square Drive

Features a friction ring anvil. Lightweight, high-torque impact wrench, perfect for repair shops and garages — a mechanic's true best friend.

Square Drive3/8"	Length6"
Free Speed10000 rpm Working Torque 20-150 ftlbs.	Weight2.89 lbs. Air Inlet Thread1/4"
Rec'd Hose Size3/8"	Avg. Air Consumption 2.5 cfm



Ingersoll-Rand Model IR-231C

Pistol Impact - 1/2" Square Drive

Features a friction ring anvil. Double hammer impact mechanism offers long, dependable service.

Square Drive1/2"	Length7-1/4"
Free Speed8000 rpm	Weight5.8 lbs.
Working Torque 25-300 ftlbs.	Air Inlet Thread1/4"
Rec'd Hose Size3/8"	Avg. Air Consumption 4.2 cfm



Chicago Pneumatic Model CP-734H

Pistol Impact - 1/2" Square Drive

Features a friction ring anvil. Dependable, serviceable tool with high torque.

Free Speed9000 rpm	•
Working Torque 25-310 ftlbs.	Air Inlet Thread1/4"
Rec'd Hose Size3/8"	Avg. Air Consumption 3.5 cfm



Chicago Pneumatic Model CP-772H

Pistol Impact - 3/4" Square Drive

Features a friction ring anvil. Heavy-duty impact for fast and reliable impacting on heavy mechanical work.

Square Drive3/4"	Length9-5/8"
Free Speed5750 rpm	Weight10.5 lbs.
Working Torque 100-500 ftlbs.	Air Inlet Thread1/4"
Rec'd Hose Size3/8"	Avg. Air Consumption7.5 cfm



Ingersoll-Rand Model IR-261

Pistol Impact - 3/4" Square Drive

Features a friction ring anvil. For big jobs that require a compact and powerful 3/4" impact to do the work that 1" tools stumble over. **Model IR-295A 1" pistol impact available.**

Square Drive3/4"	Length8-3/4"
Free Speed5500 rpm	Weight12.4 lbs.
Working Torque 200-900 ftlbs.	Air Inlet Thread3/8"
Rec'd Hose Size1/2"	Avg. Air Consumption 9.5 cfm



NPK



Nippon Pneumatic Model NW-800S

Straight Impact - 3/8" Square Drive

Features a pin-type anvil. Used mostly in repair shops, garages and assembly applications. Features include lightweight, low air consumption and exceptional power. **Industrial model.**

Square Drive3/8"	Length7"
Free Speed8000 rpm	Weight2.4 lbs.
Torque Range 16-48 ftlbs.	Air Inlet Thread1/4"
Rec'd Hose Size1/4"	Avg. Air Consumption 3.5 cfm

NPK



Nippon Pneumatic Model NAW-1200SPTS

Straight Impact - 1/2" Square Drive

Features a pin-type anvil. Single hammer impact wrench is used in repair and garage work shops. Features a built-in power regulator to provide four steps of power control. This wrench is distinguished by its light weight, low air consumption and powerful impacting per blow. **Uses brass end plates for longer wear. Industrial model.**

Square Drive1/2"	Length11"
Free Speed7000 rpm	Weight4.3 lbs.
Torque Range 80-170 ftlbs.	Air Inlet Thread1/4"
Rec'd Hose Size3/8"	Avg. Air Consumption 3.5 cfm

NPK



Nippon Pneumatic Model NW-1200BPTS

Pistol Impact - 1/2" Square Drive

Features a pin-type anvil. This compact, single hammer impact wrench is easily maneuverable for hard to reach places, rugged and lightweight. Features built-in 4-step power regulator standard. Frequently used in repair shops, garages and assembly applications.

Square Drive1/2"	Length6-7/8"
Free Speed7000 rpm	Weight4.0 lbs.
Torque Range 55-118 ftlbs.	Air Inlet Thread1/4"
Rec'd Hose Size1/4"	Avg. Air Consumption3.5 cfm

NPK



Nippon Pneumatic Model NW-1600HARTR

Pistol Impact - 1/2" Square Drive

Features a combination friction ring and through-hole anvil. Lightweight single hammer impact wrench ideal for automotive repair and assembly applications. Features an ergonomic grip, quick reverse lever and built-in 4-step power regulator standard.

Square Drive1/2" Free Speed5000 rpm Torque Range74-184 ftlbs.	S .
Rec'd Hose Size1/4"	Avg. Air Consumption 5.3 cfm





Nippon Pneumatic Model NW-2000HAPTS

Pistol Impact - 3/4" Square Drive

Features a pin-type anvil. Heavy-duty single hammer impact wrench ideal for assembly and industrial applications. Features an ergonomic grip, quick reverse lever and built-in 4-step power regulator standard. Dependable, serviceable tool with high torque.

Square Drive3/4"	Length9-1/16"
Free Speed4500 rpm	Weight8.4 lbs.
Torque Range 170-405 ftlbs.	Air Inlet Thread1/4"
Rec'd Hose Size3/8"	Avg. Air Consumption 7.1 cfm

General Line & Industrial Impact Wrenches





Michigan Pneumatic Model MP-181SX-A6

Impact Wrench - 1" Square Drive

Features a combination friction ring and through-hole anvil. Heavy-duty 6" extended shank impact is ideal for use on wheels with recessed rims. Double blow impact mechanism provides high torque output.

·	Weight27 lbs. Air Inlet Thread1/2"
---	------------------------------------





Michigan Pneumatic Model MP-612

Pistol Impact - 1" Square Drive

Features a friction ring anvil. Lightweight, compact, heavy-duty impact is recommended for heavy assembly work. Used in fleet, spring and farm equipment shops. Also good for servicing wheel nuts on big trucks.

Square Drive1"	Length10-1/4"
Free Speed4000 rpm	Weight19.5 lbs.
Torque Range 280-1000 ftlbs.	Air Inlet Thread1/2"
Rec'd Hose Size1/2"	Avg. Air Consumption 10.0 cfm





Michigan Pneumatic Model MP-3200P

Pistol Impact - 1" Square Drive

Features a through-hole anvil. Industrial Model. Short length and perfectly centered dead handle allow easy handling in cramped spaces. Built-in power regulator is standard. **Model MP-3200P6 with a 6" extended anvil available. Uses brass end plates for longer wear.**

Square Drive1"	Length11-3/8"
Free Speed4000 rpm	Weight26.2 lbs.
Torque Range 290-1008 ftlbs.	Air Inlet Thread3/8"
Rec'd Hose Size1/2"	Avg. Air Consumption 10.6 cfm





Nippon Pneumatic Model NW-3500P

Pistol Impact - 1" Square Drive

Features a through-hole anvil. Industrial Model. Heavy-duty single hammer design used mainly in garages and repair shops. Built-in power regulator and thumb operated forward-reverse lever.

Square Drive1" Free Speed4000 rpm	Length11" Weight20.2 lbs.
Torque Range 472-1032 ftlbs.	Air Inlet Thread3/8" Avg. Air Consumption10.6 cfm

NPK



Nippon Pneumatic Model NWH-320P

Pistol Impact - 1" Square Drive

Features a through-hole anvil. Industrial Model. Efficient, heavy-duty clutch impact allows fast rundown and high torque output. Very effective in shipyards, bridge building, construction sites and heavy manufacturing plants.

Square Drive1" Free Speed4000 rpm	Length
Torque Range 280-1327 ftlbs.	Air Inlet Thread3/8"
Rec'd Hose Size1/2"	Avg. Air Consumption 17.7 cfm





Nippon Pneumatic Model NW-22AA

Impact Wrench - 3/4" Square Drive

Features a through-hole anvil. Twin hammer mechanism for power and durability. Designed for assembly line work. Features a low vibration handle and four step power regulator.

Square Drive	3/4"	Length	15-11/16"
Free Speed45	00 rpm	Weight	17.6 lbs.
Torque Range 398-627	ftlbs.	Air Inlet Thread	3/8"
Rec'd Hose Size	1/2"	Avg. Air Consumption	21.2 cfm



Nippon Pneumatic Model NWH-320AU

Impact Wrench - 1" Square Drive

Features a through-hole anvil. Ideal for extra heavy-duty jobs, eliminating the use of hand wrenches. Efficient, heavy duty clutch allows fast rundown and high torque output. Uses brass end plates for longer wear. Model NWH-320A with outside trigger available.

Rec'd Hose Size1/2" Avg. Air Consumption17.7 cfm		Square Drive	Length
--------------------------------------------------	--	--------------	--------



Nippon Pneumatic Model NW-32LA

Impact Wrench - 1" Square Drive

Features a through-hole anvil. Straight type impact is ideal for extra heavy-duty jobs. Has terrific power for its weight. Will remove wheel nuts from big trucks and buses with ease. **Uses brass end plates for longer wear.**

Length15-1/16"
Weight23.5 lbs.
Air Inlet Thread1/2"
Avg. Air Consumption 30.0 cfm



Nippon Pneumatic Model NW-4300GAU

Impact Wrench - 1" Square Drive

Features a through-hole anvil. Powerful single hammer mechanism for heavy-duty jobs. Features a four step power regulator built-in. Durable construction for longer life. **Model NW-4300GA with outside trigger available.**

Square Drive1" Free Speed4000 rpm	Length17-13/16" Weight28.4 lbs.
Torque Range 664-1327 ftlbs.	Air Inlet Thread1/2"
Rec'd Hose Size1/2"	Avg. Air Consumption 14.1 cfm



Nippon Pneumatic Model NW-5000A

Impact Wrench - 1" Square Drive

Features a through-hole anvil. Single hammer impact offers the ultimate power for those tough jobs. Heavy-duty construction for dependability. Features a built-in four step power regulator.

Square Drive1"	Length 16-15/16"
Free Speed3000 rpm	Weight36.3 lbs.
Torque Range 840-1696 ftlbs.	Air Inlet Thread1/2"
Rec'd Hose Size1/2"	Avg. Air Consumption15.9 cfm







Michigan Pneumatic Model MP-3600M

Impact Wrench - 3/4" Square Drive

Features a through-hole anvil. Features a two-hammer impact mechanism for greater power output. Steel clutch housing and brass end plates ensure a long, trouble free life. Built-in power regulator provides power control. **Uses brass end plates for longer wear.**

Square Drive3/4" Free Speed4000 rpm Working Torque604 ftlbs.	Weight17.6 lbs. Air Inlet Thread3/8"
Rec'd Hose Size1/2"	Avg. Air Consumption 9.4 cfm



Michigan Pneumatic Model MP-3600M6

Impact Wrench - 3/4" Square Drive

Features a through-hole anvil. Reversible impact wrench is lightweight and easy to handle. 6" extended anvil is standard. Designed for studs in recessed quarters. Tremendous tightening and loosening power. **Uses brass end plates for longer wear.**

Square Drive3/4"	Length20"
Free Speed4000 rpm	Weight18 lbs.
Working Torque575 ftlbs.	Air Inlet Thread3/8"
Rec'd Hose Size1/2"	Avg. Air Consumption 9.4 cfm



Michigan Pneumatic Model MP-3200G

Impact Wrench - 1" Square Drive

Features a through-hole anvil. Straight type impact is ideal for extra heavy-duty jobs. Has terrific power for its weight. Will remove wheel nuts from big trucks and buses with ease. Model MP-3200G6 with a 6" extended anvil available. Uses brass end plates for longer wear.

·	" Length16"
Free Speed4000 rpr	n Weight26.5 lbs.
Working Torque900 ftlbs	. Air Inlet Thread3/8"
Rec'd Hose Size1/2	" Avg. Air Consumption 10.6 cfm



Michigan Pneumatic Model MP-3650M

Impact Wrench - 1" Square Drive

Features a through-hole anvil. Light, compact impact is recommended for heavy assembly work, managing wheel nuts on big trucks and buses. Will faithfully serve shipbuilders and bridge builders. **Uses brass end plates for longer wear.**

Free Speed3500 rpm	Length18" Weight29 lbs.
Working Torque1008 ftlbs.	Air Inlet Thread1/2"
Rec'd Hose Size1/2"	Avg. Air Consumption 14.1 cfm



Michigan Pneumatic Model MP-3650M6

Impact Wrench - 1" Square Drive

Features a through-hole anvil. Designed to drive studs in recessed spaces. Has a high power-to-weight ratio and durable construction for long working life. 6" extended anvil is standard. Model MP-3650M6-5SPLN with a spline drive available. Uses brass end plates for longer wear.

Square Drive1" Free Speed3500 rpm Working Torque925 ftlbs.	Length
Rec'd Hose Size1/2"	Avg. Air Consumption 14.1 cfm





Michigan Pneumatic Model MP-6100

Impact Wrench - 1" Square Drive

Features a through-hole anvil. Ideal for extra heavy-duty jobs, eliminating hand wrenches. Light, compact wrench for heavy assembly work. Efficient, heavy duty clutch allows fast rundown and high torque output. Model MP-6100-5SPLN with spline drive or MP-6100G6 with 6" extended anvil available. Uses brass end plates for longer wear. Parts are interchangeable with CP-610 impact.

Square Drive1"	Length14-1/2"
Free Speed4000 rpm	Weight20 lbs.
Working Torque1440 ftlbs.	Air Inlet Thread1/2"
Rec'd Hose Size1/2"	Avg. Air Consumption 17.7 cfm



Michigan Pneumatic Model MP-6100I

Inside Trigger Impact - 1" Square Drive

Features a through-hole anvil. Ideal for extra heavy-duty jobs, eliminating the use of hand wrenches. Efficient, heavy duty clutch allows fast rundown and high torque output. Model MP-6100I-5SPLN with spline drive or MP-6100I6 with 6" extended anvil available. Uses brass end plates for longer wear. Parts are interchangeable with CP-610 impact.

7.00 G 7.000 C.20 IIIIIIIIIIII 7.7 OIII	Square Drive 1" Free Speed 4000 rpm Working Torque 1440 ftlbs. Rec'd Hose Size 1/2"	Length
- 1		Free Speed4000 rpm Working Torque1440 ftlbs.



Nippon Pneumatic Model NAW-1200

Right Angle Impact - 1/2" Square Drive

Features a pin-type anvil. Single hammer impact wrench is used in repair and garage work shops. Features a pin-type anvil and four steps of power control. This wrench is distinguished by its light weight, low air consumption and powerful impacting per blow. **Uses brass end plates for longer wear.**

Square Drive1/2		Length14-11/32"
Free Speed7000 rpr	n	Weight6.6 lbs.
Working Torque120 ftlbs	3.	Air Inlet Thread1/4"
Angle Height3-1/16	"	Avg. Air Consumption3.5 cfm



Nippon Pneumatic Model NAW-19A

Right Angle Impact - 3/4" Square Drive

Features a through-hole anvil. Right angle impact puts out the right amount of power for fast, effortless nutrunning of 3/4" nuts and bolts. Compact size and easy maneuverability permits nutrunning with minimum clearance. Built-in power regulator. **Uses brass end plates for longer wear.**

Square Drive	3/4"	Length	16-3/8"
Free Speed	4000 rpm	Weight	23.3 lbs.
Working Torque	470 ftlbs.	Air Inlet Thread	3/8"
Angle Height	5-13/16"	Avg. Air Consumption	17.7 cfm



Michigan Pneumatic Model MP-3650RAN

Right Angle Impact - 1" Square Drive

Features a through-hole anvil. This 90° angle impact will perform with a gear assembly designed to bear heavy pounding. Used anywhere a straight type won't reach. Offers the ultimate in power for hard, big, tough nutrunning jobs in hard to reach areas with a minimum of clearance. **Uses brass end plates for longer wear.**

Square Drive1"	Length17-3/8"
Free Speed3500 rpm	Weight39.6 lbs.
Working Torque925 ftlbs.	Air Inlet Thread1/2"
Angle Height7-1/2"	Avg. Air Consumption30 cfm

Heavy-Duty Impact Wrenches



Heavy-Duty Impacts







Model MP-1034EITH

Model MP-1040EITH

Model MP-1550EITH

Features a twin hammer clutch for more power per pound, a pressure fed clutch lubrication system, two piece motor housing for easy maintenance, a built-in muffler for low noise and direct drive for fast run down. Parts are interchangeable with Ingersoll-Rand 2934, 2940 and 2950 series impact wrenches.

Model No. Shank Size		Handle Type	Torque Range	Length	Weight	Air Inlet Thread*	Avg. Air Consumption
MP-1034EITH MP-1034EOTH MP-1034EI5S MP-1034EO5S	1" Sq. Through-Hole 1" Sq. Through-Hole #5 Spline #5 Spline	Inside Trigger Outside Trigger Inside Trigger Outside Trigger	1100-1500 ftlbs.	11-1/4"	19 lbs.	1/2"	47 cfm
MP-1040EITH MP-1040EOTH MP-1040EI5S MP-1040EO5S	1" Sq. Through-Hole 1" Sq. Through-Hole #5 Spline #5 Spline	Inside Trigger Outside Trigger Inside Trigger Outside Trigger	1600-2000 ftlbs.	12-13/32"	22 lbs.	1/2"	58 cfm
MP-1550EITH MP-1550EOTH MP-1550EI5S MP-1550EO5S	1-1/2" Sq. Through-Hole 1-1/2" Sq. Through-Hole #5 Spline #5 Spline	Inside Trigger Outside Trigger Inside Trigger Outside Trigger	2500-3000 ftlbs.	14-1/2"	33 lbs.	1/2"	70 cfm

Heavy-Duty Impacts



Model MP-1011EOTH



Model MP-1520EITH

Features a high energy per blow two jaw clutch, rugged steel clutch housing machined from bar stock, bronze alloy end plates for long motor life, a three piece housing for ease of maintenance, high power-to-weight ratio. Parts are interchangeable with Chicago Pneumatic 611 and 6120 series impact wrenches.

Model No.	Shank Size	Handle Type	Torque Range	Length	Weight	Air Inlet Thread*	Avg. Air Consumption
MP-1011EITH MP-1011EOTH MP-1011EI5S MP-1011EO5S	1" Sq. Through-Hole 1" Sq. Through-Hole #5 Spline #5 Spline	Inside Trigger Outside Trigger Inside Trigger Outside Trigger	1800-2800 ftlbs.	12-1/2"	22.50 lbs.	1/2"	47 cfm
MP-1520EITH MP-1520EI5S	1-1/2" Sq. Through-Hole #5 Spline	Inside Trigger	2500-3500 ftlbs.	14-3/4"	33.75 lbs.	1/2"	70 cfm

Heavy-Duty Impact Wrenches







Michigan Pneumatic Model 2920

Pistol Impact - 3/4" Square Drive

Features a through-hole anvil. Rugged steel alloy hammer case machined from solid bar. Twin hammer mechanism for high power-to-weight ratio. Model 2920-1 with a 1" through-hole anvil available. Parts are interchangeable with Ingersoll-Rand Model 2920P1.

Square Drive	3/4"	Length
Free Speed		Weight
Torque Range	800-1100 ftlbs.	Air Inlet Thread
Rec'd Hose Size	1/2"	Avg. Air Consumpti

.....12-1/2"12 lbs.3/8" tion38 cfm





Michigan Pneumatic Model MP-7560

Pistol Impact - 3/4" Square Drive

Features a through-hole anvil. Powerful two-jaw clutch and steel clutch housing design offers power and dependability. Adjustable power regulator for forward-reverse control built-in. Parts are interchangeable with Chicago Pneumatic Model 6060SASAB. Model MP-7560-1 with a 1" through-hole anvil available.

Square Drive3/4"
Free Speed 3000 rpm
Torque Range560-1100 ft-lbs.
Rec'd Hose Size1/2"

Length	12-1/2"
Weight	
Air Inlet Thread	
Avg. Air Consumption	38 cfm

Extra Heavy-Duty Impacts





parts are interchangeable with Ingersoll-Rand Model 588.



Model No.	Shank Size	Torque Range	Length	Weight	Rec'd Hose Size	Air Inlet Thread	Avg. Air Consumption
MP-1578	1-1/2" Sq. Through-Hole	5500-10000 ftlbs.	23"	86 lbs.	3/4"	3/4"	138 cfm
MP-2588	2-1/2" Sq. Through-Hole	25000-50000 ftlbs.	25-3/8"	215 lbs.	1"	1"	155 cfm

Extra Heavy-Duty Impacts



Nippon Pneumatic Model NWH-500

Extra Heavy-Duty Impact

Features a through-hole anvil. For extra heavy nutrunning jobs performed by slow and laborious hand wrench methods. Eliminates costly sledging, battering and burning of frozen nuts. Indispensable for production and maintenance jobs in shipyards, steel mills and heavy machinery manufacturing plants. Save manpower by using toolpower. Uses brass end plates for longer wear.



Model NWH-750-24

Nippin Pneumatic Model NWH-750-24

Extra Heavy-Duty Impact

Features a through-hole anvil. Designed to produce an exceptionally high torque output. Effective for shipyards, bridge construction, building construction and heavy manufacturing plants. Lightweight aluminum housing allows the operator to manipulate this powerful tool in tight spaces. Uses brass end plates for longer wear.

Michigan Pneumatic Model MP-5888

Extra Heavy-Duty Impact

Features a through-hole anvil. Offers the ultimate in power for handling big, tough nutrunning and removal jobs. Used in shipyards, locomotive shops and heavy equipment industrial plants. Save manpower and reduce downtime by using tool power.



Model No.	Shank Size	Free Speed	Torque Range	Length	Weight	Rec'd Hose Size	Air Inlet Thread	Avg. Air Consumption
NWH-500	1-1/2" Sq.	3500 rpm	1800-4425 ftlbs.	22-3/16"	63.8 lbs.	3/4"		43 cfm
NWH-750-24	2-1/2" Sq.	2200 rpm	10000-15000 ftlbs.	25-7/16"	115.7 lbs.	3/4"	1"	53 cfm
MP-5888	2-1/2" Sq.	2600 rpm	7200-25000 ftlbs.	24-1/2"	167 lbs.	1"		85 cfm

Pulsus Tools

Nippon Pneumatic

Pistol Pulsus Wrench

- Ergonomic Grip
- Reduced Trigger Pull
- Unique Oil Bypass Port
- Single Blow per Revolution
- Significant Oil Life Extension



The N-DuraPulse Series' unique single bypass inertia pulse mechanism delivers adjustable, yet stable, tightening torque while extending the oil life and decreasing the downtime for routine maintenance.

The ergonomic grip and reduced trigger pull also make this series more comfortable and less taxing for the operator.



Model NPP-06PTS



Model NPP-08PTS

Pulsus Wrench Specifications

Model No.	Shank Size	Retainer Type	Free Speed	Torque Range	Length	Weight	Rec'd Hose Size	Air Inlet Thread	Avg. Air Consumption
NPP-06PTS NPP-08PTS	3/8" Sq.	Pin-Type	6500 rpm	16-27 ftlbs. 26-37 ftlbs.	5-3/4" 6"	1.87 lbs. 1.96 lbs.	1/4"	1/4"	10.6 cfm

Nippon Pneumatic

Automatic Shut-Off Pulsus Wrench



Model NPR-05PTS





Model NPR-07PTS

Automatic Shut-Off Pulsus Wrench Specifications

Model No.	Shank Size	Retainer Type	Free Speed	Torque Range (soft joint)	Length	Weight	Rec'd Hose Size	Air Inlet Thread	Avg. Air Consumption
NPR-05PTS NPR-06PTS NPR-07PTS NPR-08PTS NPR-09PTS NPR-10PTS	3/8" Sq. 3/8" Sq. 3/8" Sq. 3/8" Sq. 1/2" Sq. 1/2" Sq.	Pin-Type	6000 rpm 6000 rpm 5800 rpm 5800 rpm 5500 rpm 5300 rpm	5-8 ftlbs. 7-15 ftlbs. 14-22 ftlbs. 22-36 ftlbs. 36-59 ftlbs. 59-80 ftlbs.	6-1/2" 6-3/4" 6-3/4" 7" 7-11/16" 7-11/16"	2.2 lbs. 2.4 lbs. 2.4 lbs. 3.1 lbs. 3.7 lbs. 4.4 lbs.	1/4"	1/4"	12.4 cfm 12.4 cfm 12.4 cfm 15.9 cfm 17.7 cfm 19.4 cfm

Nippon Pneumatic



Pistol Pulsus Wrench & Screwdriver





NPW-450A-DX0 1/4" Female Hex Pulsus Screwdriver

NPW-1600APTS-000 3/4" Sq. Drive Pulsus Wrench

NPK's "Pulsus" oil pulse mechanism tools feature a dual chambered air motor, which needs no lubrication and provides low vibration, low noise, and high durability. These lightweight, compact tools offer high performance and highly accurate tightening torque with easy torque adjustment. Other features include an ergonomic grip and a quick reverse that can be moved from the left side of the tool to the right side for left handed operation.

Pulsus Wrench Specifications

Model No.	Shank Size	Retainer Type	Free Speed	Torque Range	Length	Weight	Rec'd Hose Size	Air Inlet Thread	Avg. Air Consumption
NPW-450APTS-000	3/8" Sq.		6500 rpm	18-31 ftlbs.	6-1/16"	2.0 lbs.	1/4"		10.6 cfm
NPW-550APTS-000	3/8" Sq.		6500 rpm	20-38 ftlbs.	6-1/4"	2.2 lbs.	3/8"		12.4 cfm
NPW-650APTS-000	3/8" Sq.		5500 rpm	32-47 ftlbs.	6-3/4"	2.3 lbs.	3/8"		15.9 cfm
NPW-800BPTS-000	3/8" Sq.	Din Time	5300 rpm	47-69 ftlbs.	7"	3.2 lbs.	3/8"	1/4"	17.7 cfm
NPW-1000APTS-000	1/2" Sq.	Pin-Type	5300 rpm	52-81 ftlbs.	7-9/16"	4.2 lbs.	3/8"	1/4	19.4 cfm
NPW-1200APTS-000	1/2" Sq.		4200 rpm	66-101 ftlbs.	7-11/16"	5.1 lbs.	3/8"		21.2 cfm
NPW-1400APTS-000	1/2" Sq.		3500 rpm	87-123 ftlbs.	8-9/16"	6.2 lbs.	3/8"		28.3 cfm
NPW-1600APTS-000	3/4" Sq.		3000 rpm	95-155 ftlbs.	9-7/16"	7.9 lbs.	3/8"		31.8 cfm

Pulsus Screwdriver Specifications

i aloud coloniali	or opcome	ationio						
Model No.	Shank Size	Free Speed	Torque Range	Length	Weight	Rec'd Hose Size	Air Inlet Thread	Avg. Air Consumption
NPW-450A-DX0 NPW-550A-DX0	1/4" Hex	6500 rpm	18-23 ftlbs. 20-29 ftlbs.	6-3/16" 6-5/16"	2.0 lbs. 2.2 lbs.	3/8"	1/4"	10.6 cfm 12.4 cfm

Nippon Pneumatic



Automatic Shut-Off Pulsus Wrench & Screwdriver



NPW-450A-TDX
1/4" Female Hex Pulsus Screwdriver

NPW-550APTS-T00 3/8" Sq. Drive Pulsus Wrench

NPK's "Pulsus" oil pulse mechanism tools feature a dual chambered air motor, which needs no lubrication and provides low vibration, low noise, and high durability. These lightweight, compact tools offer high performance and highly accurate tightening torque with easy torque adjustment. Other features include an ergonomic grip and a quick reverse that can be moved from the left side of the tool to the right side for left handed operation.

Automatic Shut-Off Pulsus Wrench Specifications

Model No.	Shank Size	Retainer Type	Free Speed	Torque Range	Length	Weight	Rec'd Hose Size	Air Inlet Thread	Avg. Air Consumption
NPW-450APTS-T00 NPW-550APTS-T00 NPW-650APTS-T00 NPW-800BPTS-T00	3/8" Sq.	Pin-Type	6000 rpm 6000 rpm 5800 rpm 5500 rpm	15-21 ftlbs. 19-29 ftlbs. 29-40 ftlbs. 42-55 ftlbs.	7-1/2" 7-1/2" 8-1/8" 8-3/8"	2.9 lbs. 2.9 lbs. 3.3 lbs. 3.7 lbs.	1/4" 1/4" 3/8" 3/8"	1/4"	12 cfm 12 cfm 16 cfm 18 cfm

Automatic Shut-Off Pulsus Screwdriver Specifications

Model No.	Shank Size	Free Speed	Torque Range	Length	Weight	Rec'd Hose Size	Air Inlet Thread	Avg. Air Consumption
NPW-450A-TDX NPW-550A-TDX	1/4" Hex	6000 rpm	15-20 ftlbs. 19-24 ftlbs.	7-3/4" 7-3/4"	2.9 lbs. 3.0 lbs.	1/4" 3/8"	1/4"	12 cfm

Pulsus & Hydrotension Tools



Straight Pulsus Wrench & Screwdriver



3/8" Sq. Drive Straight Pulsus Wrench



1/4" Female Hex Straight Pulsus Screwdriver

NPK

Model No.	Shank Size	Retainer Type	Free Speed	Torque Range	Length	Weight	Rec'd Hose Size	Air Inlet Thread	Avg. Air Consumption
NPW-450EAPTS-000 NPW-450EA-DX0	3/8" Sq. 1/4" Hex	Pin-Type -	6000 rpm	14-20 ftlbs. 14-20 ftlbs.	9-17/32" 9-19/32"	1.9 lbs.	1/4"	1/4"	8.1 cfm

Straight Hydrotension Pulse Wrench





NPW-80SPTS



ench

NPW-100SPTS
1/2" Sq. Drive Straight Pulse Wrench

3/8" Sq. Drive Straight Pulse Wrench

3/8" Sq. Drive Straight Pulse Wrench

Model No.	Shank Size	Retainer Type	Free Speed	Torque Range	Length	Weight	Rec'd Hose Size	Air Inlet Thread	Avg. Air Consumption
NPW-50SPTS NPW-60SPTS NPW-80SPTS NPW-100SPTS	3/8" Sq. 3/8" Sq. 3/8" Sq. 1/2" Sq.	Pin-Type	9000 rpm 10500 rpm 9000 rpm 7500 rpm	13-20 ftlbs. 15-28 ftlbs. 19-35 ftlbs. 30-58 ftlbs.	8-1/8" 7-27/32" 8-11/32" 11-9/16"	2.2 lbs. 2.3 lbs. 2.9 lbs. 4.4 lbs.	1/4" 1/4" 1/4" 3/8"	1/4"	7.1 cfm 7.1 cfm 8.8 cfm 10.6 cfm

Pistol Hydrotension Pulse Wrench



NPW-60PTS 3/8" Sq. Drive Pulse Wrench



NPW-140PTS 1/2" Sq. Drive Pulse Wrench



NPW-180PTS 3/4" Sq. Drive Pulse Wrench

Model No.	Shank Size	Retainer Type	Free Speed	Torque Range	Length	Weight	Rec'd Hose Size	Air Inlet Thread	Avg. Air Consumption
NPW-50PTS	3/8" Sq.		9000 rpm	13-20 ftlbs.	6-25/32"	2.3 lbs.	1/4"		7.1 cfm
NPW-60PTS	3/8" Sq.		10500 rpm	15-28 ftlbs.	5-25/32"	2.9 lbs.	1/4"		7.1 cfm
NPW-80PTS	3/8" Sq.		9000 rpm	19-35 ftlbs.	6-11/32"	3.2 lbs.	1/4"		8.8 cfm
NPW-100PTS	1/2" Sq.	Dia Tura	7500 rpm	30-58 ftlbs.	7-1/4"	4.6 lbs.	3/8"	4 / 4	10.6 cfm
NPW-120PTS	1/2" Sq.	Pin-Type	6000 rpm	40-74 ftlbs.	7-13/32"	5.3 lbs.	3/8"	1/4"	10.6 cfm
NPW-140PTS	1/2" Sq.		5200 rpm	63-108 ftlbs.	7-5/8"	6.4 lbs.	3/8"		17.7 cfm
NPW-160PTS	1/2" Sq.		4500 rpm	81-130 ftlbs.	8-11/32"	7.5 lbs.	3/8"		17.7 cfm
NPW-180PTS	3/4" Sq.		4000 rpm	121-173 ftlbs.	8-21/32"	8.4 lbs.	3/8"		19.4 cfm

Hydrotension Tools & Torque Controlled Impacts



Automatic Shut-Off Hydrotension Pulse Wrench



NPW-80TPTS 3/8" Sq. Drive Pulse Wrench



NPW-160TPTS 1/2" Sq. Drive Pulse Wrench



NPW-200TPTS
3/4" Sq. Drive Pulse Wrench

Model No.	Shank Size	Retainer Type	Free Speed	Torque Range	Length	Weight	Rec'd Hose Size	Air Inlet Thread	Avg. Air Consumption
NPW-60TPTS	3/8" Sq.	Pin-Type	9500 rpm	14-25 ftlbs.	6-25/32"	3.3 lbs.	1/4"	1/4"	7.1 cfm
NPW-80TPTS	3/8" Sq.		8000 rpm	17-31 ftlbs.	7-5/16"	3.6 lbs.	1/4"	1/4"	7.1 cfm
NPW-160TPTS	1/2" Sq.		4000 rpm	70-118 ftlbs.	9-11/16"	8.1 lbs.	3/8"	1/4"	15.9 cfm
NPW-180TPTS	3/4" Sq.		3600 rpm	107-155 ftlbs.	10"	9.2 lbs.	3/8"	1/4"	17.7 cfm
NPW-200TPTS	3/4" Sq.		3500 rpm	206-298 ftlbs.	10-15/16"	15.8 lbs.	1/2"	3/8"	19.4 cfm

NPK



Nippon Pneumatic Model TM-2000A

Torque Meter

Useful for torque adjustment and control of hydrotension wrenches, calibrating torque wrenches and checking the torque of nutrunners. Features a digital display, high measurement accuracy, and a peak holding circuit for easy reading of displayed values. Includes one 3/8" square socket adapter, one 1/2" square socket adapter and connecting cable.

Measuring Range 0~199.9 Nm	Power SupplyAC 100/110V
Amplifier Weight 3.5 lbs.	Amp. Dimensions: 11" x 7-1/2" x 3-1/2"
Sensor Weight14.3 lbs.	Sensor Dimensions: 7-1/2" x 4" x 3"



Michigan Pneumatic Model MP-6100TA

Torque impact - 1" Square Drive

Features a through-hole anvil. Torque controlled impact provides easy torque adjustment and uniform torque output. "Auto-Stop" feature tightens bolts to pre-specified tension. When preset torque is reached, tool stops automatically. **Some MP-6100TA parts are interchangeable with the CP-610T impact.**

Square Drive1" Free Speed4000 rpm	Length16-11/16" Weight23.5 lbs.
Torque Range 300-1400 ftlbs. Rec'd Hose Size	Air Inlet Thread



Michigan Pneumatic Model MP-6100TA-5SPLN

Torque impact - #5 Spline Drive

Features a pin-type anvil. Torque controlled impact provides easy torque adjustment and uniform torque output. "Auto-Stop" feature tightens bolts to pre-specified tension. When preset torque is reached, tool stops automatically. Some MP-6100TA-5SPLN parts are interchangeable with the CP-610T impact.

Spline Drive#5	Length17-1/16"
Free Speed4000 rpm	Weight23.7 lbs.
Torque Range 300-1400 ftlbs.	Air Inlet Thread1/2"
Rec'd Hose Size 1/2"	Avg. Air Consumption17.7 cfm

Heavy-Duty Industrial Impact Sockets



3/8" Sq. Drive - 6 Point Hex

5/5 5q. E	0.10.1.110.	•
Size	Standard	Deep
5/16"	3810	3910
3/8"	3812	3912
7/16"	3814	3914
1/2"	3816	3916
9/16"	3818	3918
5/8"	3820	3920
11/16"	3822	3922
3/4"	3824	3924

1/2" Sq. Drive - 6 Point Hex, Metric

		,
Size	Standard	Deep
10mm	48-10mm	49-10mm
11mm	48-11mm	49-11mm
12mm	48-12mm	49-12mm
13mm	48-13mm	49-13mm
14mm	48-14mm	49-14mm
15mm	48-15mm	49-15mm
16mm	48-16mm	49-16mm
17mm	48-17mm	49-17mm
18mm	48-18mm	49-18mm
19mm	48-19mm	49-19mm
20mm	48-20mm	49-20mm
21mm	48-21mm	49-21mm
22mm	48-22mm	49-22mm
23mm	48-23mm	49-23mm
24mm	48-24mm	49-24mm
25mm	48-25mm	-
26mm	48-26mm	-
27mm	48-27mm	49-27mm
28mm	48-28mm	-
29mm	-	49-29mm
30mm	48-30mm	49-30mm
32mm	48-32mm	49-32mm
34mm	-	49-34mm
35mm	-	49-35mm
36mm	48-36mm	49-36mm





3/8" Sq. Drive - 6 Point Hex, Metric

Size	Standard	Deep
6mm	38-06mm	39-06mm
7mm	38-07mm	39-07mm
8mm	38-08mm	39-08mm
9mm	38-09mm	39-09mm
10mm	38-10mm	39-10mm
11mm	38-11mm	39-11mm
12mm	38-12mm	39-12mm
13mm	38-13mm	39-13mm
14mm	38-14mm	39-14mm
15mm	38-15mm	39-15mm
16mm	38-16mm	39-16mm
17mm	38-17mm	39-17mm
18mm	38-18mm	39-18mm
19mm	38-19mm	39-19mm



Size	Standard	Deep
3/4"	8824	8924
13/16"	8826	8926
7/8"	8828	8928
15/16"	8830	8930
1"	8832	8932
1-1/16"	8834	8933
1-1/8"	8836	8936
1-3/16"	8838	8938
1-1/4"	8840	8939
1-5/16"	8842	8942
1-3/8"	8844	8944
1-7/16"	8846	8946
1-1/2"	8848	8948
1-9/16"	8850	8950
1-5/8"	8852	8952
1-11/16"	8854	8954
1-3/4"	8856	8956
1-13/16"	8858	8958
1-7/8"	8860	8960
1-15/16"	8862	8962
2"	8864	8964
2-1/16"	8866	8966
2-1/8"	8868	8968
2-3/16"	8870	8970
2-1/4"	8872	8972
2-5/16"	8874	8974
2-3/8"	8876	8976
2-7/16"	8878	-
2-1/2"	8880 8882	-
2-9/16"	8884	8981
2-5/8"		-
2-11/16" 2-3/4"	8886 8888	- 8988
2-13/16"	8890	-
2-7/8"	8892	_
2-15/16"	8894	_
3"	8896	-
3-1/8"	8897	-
3-1/4"	8897A	-
3-3/8"	8898	-
3-1/2"	8899	-
3-5/8"	88116	-
3-7/8"	88124	-
4"	88128	-
4-1/8"	88132	-
4-1/4"	88136	-

88144

4-1/2"





Size	Standard	реер
9/16"	6818	6918
5/8"	6820	6920
11/16"	6822	6922
3/4"	6824	6924
13/16"	6826	6926
7/8"	6828	6928
15/16"	6830	6930
1"	6832	6932
1-1/16"	6834	6934
1-1/8"	6836	6936
1-3/16"	6838	6938
1-1/4"	6840	6940
1-5/16"	6842	6942
1-3/8"	6844	6944
1-7/16"	6846	6946
1-1/2"	6848	6948
1-9/16"	6850	6950
1-5/8"	6852	6952
1-11/16"	6854	6954
1-3/4"	6856	6956
1-13/16"	6858	6958
1-7/8"	6860	6960
1-15/16"	6862	6962
2"	6864	6964
2-1/16"	6890	-
2-1/8"	6892	6968
2-3/16"	6894	-
2-1/4"	6896	-





1/2" Sq. Drive - 6 Point Hex

1/2 3q. Drive - 0 Follit Hex		
Size	Standard	Deep
3/8"	4812	4912
7/16"	4814	4914
1/2"	4816	4916
9/16"	4818	4918
5/8"	4820	4920
11/16"	4822	4922
3/4"	4824	4924
13/16"	4826	4926
7/8"	4828	4928
15/16"	4830	4930
1"	4832	4932
1-1/16"	4834	4934
1-1/8"	4836	4936
1-3/16"	4838	4938
1-1/4"	4840	4940
1-5/16"	4842	4942
1-3/8"	4844	4944
1-7/16"	4846	4946
1-1/2"	4848	4948

2-3/8"

Heavy-Duty Industrial Impact Sockets







Female Dr.	Male Sq. Dr.	Part No.
7/8"	5828	-
15/16"	5830	-
1"	5832	-
1-1/16"	5834	5934
1-1/8"	5836	5936
1-3/16"	5838	5938
1-1/4"	5840	5940
1-5/16"	5842	5942
1-3/8"	5844	-
1-7/16"	5846	5946
1-1/2"	5848	5948
1-5/8"	5852	-
1-3/4"	5856	-
1-13/16"	5858	-
1-7/8"	5860	-
2"	5864	-
2-1/8"	Z9534	-



1-1/2" Sq. Drive - 6 Point Hex

1-1/2 Sq. Dilve - 0 Folint flex		
Size	Standard	Deep
1-3/8"	84822	84922
1-7/16"	84823	84923
1-1/2"	84824	84924
1-9/16"	84825	84925
1-5/8"	84826	84926
1-11/16"	84827	84927
1-3/4"	84828	84928
	84829	84929
1-13/16"		
1-7/8"	84830	84930
1-15/16"	84831	84931
2"	84832	84932
2-1/16"	84833	84933
2-1/8"	84834	84934
2-3/16"	84835	84935
2-1/4"	84836	84936
2-5/16"	84837	84937
2-3/8"	84838	84938
2-7/16"	84839	84939
2-1/2"	84840	84940
2-9/16"	84841	84941
2-5/8"	84842	84942
2-11/16"	84843	84943
2-3/4"	84844	84944
2-13/16"	84845	84945
2-7/8"	84846	84946
2-15/16"	84847	84947
3"	84848	84948
3-1/16"	84849	84949
3-1/8"	84850	84950
3-3/16"	84851	84951
3-1/4"	84852	84952
3-5/16"	84853	84953
3-3/8"	84854	84954
3-7/16"	84855	84955
3-1/2"	84856	84956
3-9/16"	84857	84957
3-5/8"	84858	84958
3-11/16"	84859	84959
3-3/4"	84860	84960
3-13/16"	84861	84961
3-7/8"	84862	84962
3-15/16"	84863	84963
4"	84864	84964
4-1/16"	84865	84965
4-1/8"	84866	84966
4-3/16"	84867	84967
4-1/4"	84868	84968
-		
4-5/16"	84869	84969
4-3/8"	84870	84970
4-7/16"	84871	84971
4-1/2"	84872	84972
4-5/8"	84874	84974
4-3/4"	84876	84976



2-1/2" Sq. Drive - 6 Point Hex

Size	Standard
1-3/4"	85814
1-7/8"	85815
2"	85816
2-1/8"	85817
2-1/4"	85818
2-3/8"	85819
2-9/16"	85820A
2-5/8"	85821
2-3/4"	85822
2-15/16"	85823
3"	85824
3-1/8"	85825
3-1/4"	85826
3-3/8"	85827
3-1/2"	85828
3-5/8"	85829
3-3/4"	85830
3-7/8"	85831
4"	85832
4-1/8"	85833
4-1/4"	85834
4-3/8"	85835
4-1/2"	85836
4-5/8"	85837
4-3/4"	85838
4-7/8"	85839
5"	85840
5-1/8"	85841
5-1/4"	85842
5-3/8"	85843
5-1/2"	85844
5-5/8"	85845
5-3/4"	85846
6-1/8"	85849
6-1/2"	85852
6-3/4"	85854
6-7/8"	85855
7-5/8"	85861
8"	85864
0	00004

Extension Bars

Female Dr.	Male Sq. Dr.	Part No.
3/8"	1/2"	3899
-, -	., =	
1/2"	3/8"	4900
1/2"	5/8"	A0810
1/2"	3/4"	4902
5/8"	1/2"	A1008
5/8"	3/4"	A1012
3/4"	1/2"	6900
3/4"	5/8"	A1210
3/4"	1"	6901
1"	3/4"	8900
1"	1-1/2"	8902
1"	#5 Spline	A1695
1-1/2"	1"	84900
1-1/2"	#5 Spline	A2495
#5 Spline	1"	5901
#5 Spline	1-1/2"	A9524



Extension Bars

Extension burs		
Size	Standard	Deep
3/8"	3"	3903
3/8"	6"	3906
1/2"	2"	4903
1/2"	5"	4905
1/2"	10"	4909
5/8"	7-1/2"	7185P
3/4"	7"	6907
3/4"	10"	6910
3/4"	13"	6913
1"	7-1/2"	8907
1"	10"	8910
1"	13"	8913
1"	4"	E1604
1-1/2"	8"	84908
1-1/2"	12"	84912
1-1/2"	15"	84915

Industrial Impact Wrench Accessories

Impact Wrench Drill Chuck



Hex Drive Shank Adapters



Designed for use on standard impact tools.

Model	Description
1012C	1/2" Square Drive to 1/2" Chuck
1014C	3/8" Square Drive to 3/8" Chuck

Universal Joints

Drive	Part No.
3/8"	3800
1/2"	4800
5/8"	U1010
3/4"	6800
1"	8800
1-1/2"	U2424
#5 Spline	U9595



Converts slip chuck to square drive

Hex Drive	Sq. Drive	Length	Part No.
1/4"	1/4"	2"	250SH14-2
	1/4"	4"	250SH14-4
	1/4"	6"	250SH14-6
	3/8"	2"	250SH38-2
7/16"	3/8"	3"	437SH38-3
	3/8"	5"	437SH38-5
	1/2"	3"	437SH12-3
	1/2"	4"	437SH12-4
5/8"	1/2"	3"	EX502-3
	1/2"	5"	EX502-5
	5/8"	3"	7151-3
	5/8"	6"	7152-6
	3/4"	3"	EX758-3
	3/4"	5"	EX758-5

Other sizes and lengths available.

Industrial-Duty Impact Socket Sets

6 pt. Standard 3/8" Drive

Set No. 313SS - 8 pieces (with tray)

Sizes: 5/16", 3/8", 7/16", 1/2",

9/16", 5/8", 11/16", 3/4"



6 pt. Deep 3/8" Drive

Set No. 314SS - 8 pieces (with tray))

Sizes: 5/16", 3/8", 7/16", 1/2",

9/16", 5/8", 11/16", 3/4"



6 pt. Standard 1/2" Drive

Set No. 411 - 11 pieces (with tray)

Sizes: 7/16", 1/2", 9/16", 5/8", 11/16", 3/4", 13/16",

11/16", 3/4", 13/16", 7/8", 15/16", 1", 1-1/16"



.

6 pt. Deep 1/2" Drive

Set No. 412 - 11 pieces (with tray)

Sizes: 3/8", 7/16", 1/2", 9/16", 5/8", 11/16", 3/4",

13/16", 7/8", 15/16", 1"



6 pt. Deep 3/4" Drive

Set No. 608 - 8 pieces (tray not included)

Sizes: 7/8", 15/16", 1", 1-1/16", 1-1/8", 1-1/4",

1-5/16", 1-1/2"



6 pt. Deep 3/4" Drive

Set No. 609 - 9 pieces (tray not included)

Sizes: 3/4", 13/16", 7/8", 15/16", 1", 1-1/16",

1-1/8",1-3/16", 1-1/4"

6 pt. Standard 3/4" Drive

Set No. IS-68 - 8 pieces (with metal tray)

Sizes: 1", 1-1/16", 1-1/8",

1-1/4", 1-5/16", 1-3/8"

1-7/16", 1-1/2'



Michigan Pneumatic Model T01044BK

Driver Set - 99 Pieces (with case)

- (8) PH: 0, 1, 2, 2, 2, 2, 2, 3
- (8) PZ: 0, 1, 2, 2, 2, 2, 2, 3 (10) Star: T8, T10, T20, T25, T27,
- T30, T30, T40, T45
 (8) Star (tamper): T8, T10, T15, T20, T25, T27, T30, T40
- (9) Hex: 1.5, 2, 2.5, 3, 4, 5, 5.5, 6, 8mm
- (10) Hex: 1/16, 5/64, 3/32, 7/64, 1/8, 9/64, 5/32, 3/16, 7/32, 1/4"
- (6) Hex (tamper): 2, 2.5, 3, 4, 5, 6mm
- (4) Square: 0, 1, 2, 3

- (6) Hex (tamper): 5/64, 3/32, 7/64, 1/8, 9/64, 5/32"
- (3) Clutch: 1, 2, 3
- (3) Torq-set: 6, 8, 10
- (4) Tri-wing[®]: 1, 2, 3, 4
- (4) Spanner: 4, 6, 8, 10(3) Spline: M5, M6, M8
- (9) Slotted: 3, 4, 4.5, 5, 5.5, 6, 6.5, 7, 8mm
- (1) Coupler 1/4" Dr. x 1/4" Hex
- (1) 1/4" Dr. x H1/4" Aluminum Bit Holder
- (1) 1/4" Dr. Ratchet Head
- (1) Multihandle





Impact & Screwdriver Accessories



Slotted Insert Bits

1/4" Hex

Screw Size	Part No.
1 2	250SS1 250SS2
3 4	250SS3 250SS4



Phillips® Insert Bits

1/4" Hex

Screw Size	Part No.
0	250PB0
1	250PB1
2	250PB2
3	250PB3



Bit Holder for 1/4" Hex Insert Bits

Magnetic

MBHR14 2-7/8" Length, 1/4" Hex Shank

Non-Magnetic

BHR14 2-7/8" Length, 1/4" Hex Shank



Hex Socket Insert Bits

1/4" Hex



Screw Size			
Cap Set		Hex Size	Part No.
0	3	1/20"	250H0
1	5-6	1/16"	250H1
2-3	8	5/64"	250H2
4-5	10	3/32"	250H3
-	1/4"	1/8"	250H5
10	5/16"	5/32"	250H7
1/4"	3/8"	3/16"	250H8
-	7/16"	7/32"	250H9
5/16"	1/2"	1/4"	250H10
3/8"	5/8"	5/16"	250H11
7/16" - 1/2"	3/4"	3/8"	250H12
-	-	2mm	74-2
-	-	3mm	74-3
-	-	4mm	74-4
-	-	5mm	74-5
-	-	6mm	74-6
-	-	8mm	74-8

Additional types and models of bits available.

Slotted Power Bits

1/4" Hex

Screw Size

1F-2R



Part No.

20-1S

	Hex Socket Power Bits
and the last of th	1/4" Hex



Screv	v Size		Overall	
Cap	Set	Hex Size	Length	Part No.
1	5-6	1/16"		70-H1
2-3	8	5/64"		70-H2
4-5	10	3/32"		70-H3
-	1/4"	1/8"	1-15/16"	70-H5
10	5/16"	5/32"	1-15/16	70-H7
1/4"	3/8"	3/16"		70-H8
-	7/16"	7/32"		70-H9
5/16"	1/2"-9/16"	1/4"		70-H10

2F-3R 20-2S 3F-4R 20-3S 4F-5R 20-4S 5F-6R 1-15/16" 20-5S 6F-7R 20-7S 8F-10R 20-8S 10F-12R 20-9S 12F-14R 20-10S 1F-2R 23-1S 2F-3R 23-2S 3F-4R 23-3S 4F-5R 23-4S 5F-6R 3" 23-5S 6F-7R 23-6S 8F-10R 23-8S 10F-12R 23-9S

Overall Length

Phillips® Power Bits

1/4" Hex

12F-14R



23-10S

Point Size	Overall Length	Part No.
1		30-1P
2	1-15/16"	30-2P
3		30-3P

TORX® Power Bits

1/4" Hex



TORX® Size	Overall Length	Part No.
T8 T10 T15 T20 T25 T27 T30 T40	1-15/16"	62-T8 62-T10 62-T15 62-T20 62-T25 62-T27 62-T30 62-T40

Reversible Screwdrivers



NPK



Nippon Pneumatic Model ND-6SDY

Screwdriver - Impact Type

Heavy-duty straight impact driver for production fastening applications. Features a built-in power regulator and 1/4" slip chuck bit holder.

Screw Capacity600	<u> </u>	
Torque Range159-442 ir Rec'd Hose Size	lbs. Air Inlet Thread	1/4"

NPK



Nippon Pneumatic Model ND-6HSX

Screwdriver - Impact Type

Heavy-duty, high speed, high torque impact driver features a divertible rear exhaust, straight handle and easy to operate lever throttle. Also features a 1/4" slip chuck bit holder for rapid bit change.

Screw Capacity5/16"	Length8-11/16"
Free Speed10500 rpm	Weight2.1 lbs.
Torque Range215-575 inlbs.	Air Inlet Thread1/4"
Rec'd Hose Size1/4"	Avg. Air Consumption 8.8 cfm

NPK°

Nippon Pneumatic Model ND-5LPX

Screwdriver - Impact Type

High speed impacting type screwdriver for heavy-duty production fastening applications. Lightweight and ergonomically balanced with a divertible exhaust for changing positions rapidly.

Screw Capacity1/4"	Length 6-13/32"
Free Speed11000 rpm	Weight1.4 lbs.
Torque Range160-200 inlbs.	Air Inlet Thread1/4"
Rec'd Hose Size1/4"	Avg. Air Consumption 5.3 cfm



Nippon Pneumatic Model ND-6HPAX

Screwdriver - Impact Type

High torque impact driver featuring a 1/4" slip chuck bit holder for rapid bit change. Lightweight and easy to operate.

Screw Capacity5/16"	Length 6-11/16"
Free Speed8000 rpm	Weight2.2 lbs.
Torque Range250-575 inlbs.	Air Inlet Thread1/4"
Rec'd Hose Size1/4"	Avg. Air Consumption8.8 cfm

NPK



Nippon Pneumatic Model ND-6LFAX

Screwdriver - Impact Type

High torque pistol impact driver with a rapid forward and reverse thumb lever offers fast rundown of fasteners. Ideal for large wood screws or self-drilling and tapping screws.

Screw Capacity1/4" Free Speed11000 rpm	Length6" Weight
·	3
Torque Range215-395 inlbs.	Air Inlet Thread1/4"
Rec'd Hose Size1/4"	Avg. Air Consumption 8.8 cfm

Reversible Screwdrivers





Michigan Pneumatic Model MP-800-ST

Screwdriver - Adjustable Clutch

Industrial, rear exhaust screwdriver is equipped with a quick change chuck for greater ease. An adjustable clutch provides a high degree of torque control through internal spring tension. Ideal for most applications.

Screw Capacity1/4"	Length10"
Free Speed1800 rpm	Weight2.5 lbs.
Torque Range45-115 inlbs.	Air Inlet Thread1/4"
Rec'd Hose Size3/8"	Avg. Air Consumption 4 cfm



Michigan Pneumatic Model MP-525DD Model MP-527DD

Screwdriver - Direct Drive

Reversible 1/4" hex nutrunner is ideal for maintenance and assembly. **Equipped with QC-50 screwdriver attachment.**

Model	MP-525DD	MP-527DD	
Torque Range	19-55 inlbs.	35-75 inlbs.	
Free Speed	2000 rpm	500 rpm	
Rec'd Hose Size	1/4"	3/8"	
Length	6-1/2"	7-1/2"	
Weight	2.25 lbs.	3 lbs.	



Michigan Pneumatic Model MP-9905-ST

Screwdriver - Adjustable Clutch

Lightweight screwdriver perfect for small parts rebuilding, metal and wood component work. Adjustable torque control is easily changed by tightening or loosening the control spring.

Screw Capacity1/4"	Length7-3/4"
Free Speed1800 rpm	Weight2.3 lbs.
Torque Range20-60 inlbs.	Air Inlet Thread1/4"
Rec'd Hose Size3/8"	Avg. Air Consumption 4 cfm



Michigan Pneumatic Model MP-0955-ST

Screwdriver - Positive Clutch

Positive clutch screwdriver provides manually controlled clutch engagement and release by operator pressure on the tool. Ideal for applications where pull-up conditions require greater running torque than final torque. Great for overcoming difficult screwdriving jobs.

Screw Capacity1/4"	Length7"
Free Speed1800 rpm	Weight2.3 lbs.
Torque Range45-115 inlbs.	Air Inlet Thread1/4"
Rec'd Hose Size3/8"	Avg. Air Consumption 4 cfm



Michigan Pneumatic Model MP-7855-ST

Screwdriver - Adjustable Clutch

Adjustable or cushion type clutch provides adjustable automatic torque control through internal spring tension on clutch jaws. This general purpose clutch is suitable for most applications.

Screw Capacity1/4"	Length7"
Free Speed1800 rpm	Weight2.5 lbs.
Torque Range45-115 inlbs.	Air Inlet Thread1/4"
Rec'd Hose Size3/8"	Avg. Air Consumption 4 cfm

Reversible & Shut-Off Screwdrivers







Michigan Pneumatic Model MP-0909-ST

Screwdriver - Adjustable Clutch

This tool provides full power performance with little maintenance. Ideal for production use where maximum power output is needed. Reversible with pressure actuated trigger.

Screw Capacity1/4 Free Speed1500 rp	" Length8-1/4" n Weight1.3 lbs.
Torque Range10-30 inlb Rec'd Hose Size3/	



Nippon Pneumatic Model SD-4

Screwdriver - Adjustable Clutch

Industrial screwdriver features a push to start mechanism for greater operator control. Adjustable torque control is easily changed by tightening or loosening control spring. Lightweight for industrial applications.

Screw Capacity	3/16"	Length	8-3/4"
Free Speed	2000 rpm	Weight	1.3 lbs.
Torque Range	9-30 inlbs.	Air Inlet Thread	1/8"
Rec'd Hose Size	1/4"	Avg. Air Consumption	3 cfm







Michigan Pneumatic Model MP-76-A

Screwdriver - Positive Clutch

Lightweight screwdriver provides industrial quality at a low price. Excellent balance and a high torque mechanism. Good for small parts rebuilding, wood and metal component work, and auto service work. Reversible with pressure actuated trigger.

Screw Capacity5/32"	Length7-9/16"
Free Speed9000 rpm	Weight2.2 lbs.
Torque Range12-20 inlbs.	Air Inlet Thread1/8"
Rec'd Hose Size1/4"	Avg. Air Consumption 3 cfm



Michigan Pneumatic Model MP-000AR2LC12

Screwdriver - Adjustable Clutch

Adjustable or cushion type clutch provides adjustable automatic torque control through internal spring tension on clutch jaws. This general purpose clutch is suitable for most applications.

Screw Capacity #12	Length8-3/4"
Free Speed1850 rpm	Weight2.25 lbs.
Torque Range3-14 inlbs.	Air Inlet Thread1/4"
Rec'd Hose Size3/8"	Avg. Air Consumption 4 cfm



Michigan Pneumatic Model MP-30P-IR

Screwdriver - Adjustable Clutch

Cushion clutch is adjustable for accurate torque control. Once set, it will not tighten beyond the predetermined torque limit. Reduces work spoilage. Parts are interchangeable with Ingersoll-Rand Model 00AR-2LCX21 screwdrivers.

Screw Capacity1	/4" Length	9-5/8"
Free Speed1300 r	om Weight	2.438 lbs.
Torque Range20-90 inI	bs. Air Inlet Thread	1/8"
Rec'd Hose Size3	/8" Avg. Air Consumpt	tion 4 cfm

Reversible Shut-Off Screwdrivers



Michigan Pneumatic

Straight Automatic Shut-Off Screwdrivers



Straight Shut-Off Screwdriver Specifications

Model No.	Free Speed	Torque	Length	Weight	Rec'd Hose Size	Air Inlet Thread	Avg. Air Consumption
MP-ST-1011	1100 rpm	2 - 6 inlbs.	8"	0.6 lbs.	1/4"	1/8"	5.2 cfm
MP-ST-1015	1500 rpm	3.5 - 8.7 inlbs.	8"	0.6 lbs.	1/4"	1/8"	5.6 cfm
MP-ST-1409	900 rpm	9.6 - 17 inlbs.	8-1/2"	1.3 lbs.	1/4"	1/8"	7.0 cfm
MP-ST-1807	700 rpm	13 - 34.5 inlbs.	9-3/8"	1.8 lbs.	3/8"	1/4"	10.5 cfm
MP-ST-1817	1700 rpm	8.5 - 26 inlbs.	9-3/8"	1.8 lbs.	3/8"	1/4"	10.5 cfm
MP-ST-2208	800 rpm	26 - 52 inlbs.	10-1/2"	2.5 lbs.	3/8"	1/4"	17.5 cfm

Michigan Pneumatic

Pistol Automatic Shut-Off Screwdrivers



Pistol Shut-Off Screwdriver Specifications

Model No.	Free Speed	Torque	Length	Weight	Rec'd Hose Size	Air Inlet Thread	Avg. Air Consumption
MP-STP-1011	1100 rpm	2 - 6 inlbs.	7"	1.10 lbs.	1/4"		7.0 cfm
MP-STP-1015	1500 rpm	3.5 - 8.7 inlbs.	7-1/4"	1.40 lbs.	1/4"	1/4"	7.0 cfm
MP-STP-1409	900 rpm	9.6 - 17 inlbs.	7-1/4"	1.80 lbs.	1/4"		10.5 cfm
MP-STP-1807	700 rpm	13 - 34.5 inlbs.	8-1/8"	2.40 lbs.	3/8"		17.5 cfm
MP-STP-1817	1700 rpm	8.5 - 26 inlbs.	8-1/8"	2.40 lbs.	3/8"		17.5 cfm
MP-STP-2208	800 rpm	26 - 52 inlbs.	8-7/8"	2.80 lbs.	3/8"		17.5 cfm
MP-201AS-ST MP-200AS-ST	1100 rpm 550 rpm	3-40 inlbs. 2-45 inlbs.	8-5/16" 8-3/4"	1.80 lbs. 1.85 lbs.	3/8"	1/4"	4.0 cfm

for different torque ranges, depending on application.

Angle & General Line Drills







Michigan Pneumatic Model MP-31DR-ST

1/4" Air Drill - Reversible

Features a forward/reverse switch and a two-speed trigger. Durable composite motor housing and planetary gear system with needle bearings makes for a versatile, lightweight design well-suited for multiple applications. Replacement Jacobs SM1G61-T1 Multi-Craft® chuck available.

Drilling Capacity1/4"	Length 5-13/16"
Free Speed2600 rpm	Weight1.30 lbs.
Spindle Thread 3/8"-24	Air Inlet Thread1/4"
Rec'd Hose Size1/4"	Avg. Air Consumption 4 cfm



Michigan Pneumatic Model MP-1403

1/4" Palm Drill - Non-Reversible

Ideal for aircraft repair and maintenance work. Small and lightweight design to fit in the palm of the hand. **Replacement Jacobs SM1G61-T1 Multi-Craft® chuck available.**

Drilling Capacity1/4"	Length6-7/64"
Free Speed3000 rpm	
Spindle Thread 3/8"-24	Air Inlet Thread1/4"
Rec'd Hose Size1/4"	Avg. Air Consumption 4 cfm





Michigan Pneumatic

3/8" Straight Drills - Non-Reversible

Designed with a three-way planetary gear reduction system for drilling the thickest metal or wood. Housed in a lightweight, rugged aluminum handle. **Equipped with Jacobs SM1G61-T1 Multi-Craft® chuck.**

Model	MP-2100-ST	MP-2145-ST	
Drilling Capacity	3/8"	3/8"	
Free Speed	2200 rpm	4500 rpm	
Spindle Thread	3/8"-24	3/8"-24	
Length	8-1/2"	8-1/4"	
Weight	2 lbs.	2 lbs.	
Air Inlet Thread	1/4"	1/4"	
Avg. Air Consumption	4 cfm	4 cfm	



Michigan Pneumatic Model MP-500AH-ST

3/8" Angle Drill - Non-Reversible

Right angle drill is designed to get into hard to reach areas where pistol types are not accessible. Durable and lightweight. **Equipped with Jacobs SM4G61-T1 Multi-Craft® chuck.**

Drilling Capacity3/8"	Length7-1/4"
Free Speed1900 rpm	Weight2 lbs.
Spindle Thread 3/8"-24	Air Inlet Thread1/4"
Rec'd Hose Size1/4"	Avg. Air Consumption 4 cfm



Michigan Pneumatic Model MP-510AH-ST

3/8" Angle Drill - Reversible

90° right angle drill is designed to get into hard to reach areas. Lightweight, compact, reversible, with variable speed control for most drilling applications. **Equipped with Jacobs SM4G61-T1 Multi-Craft® chuck.**

Drilling Capacity3/8"	Length8-1/4"
Free Speed1400 rpm	Weight2 lbs.
Spindle Thread 3/8"-24	Air Inlet Thread1/4"
Rec'd Hose Size1/4"	Avg. Air Consumption 4 cfm

Aircraft & General Line Drills







Michigan Pneumatic Model MP-31D-ST

1/4" Palm Drill - Non-Reversible

Ideal for aircraft repair and maintenance work. Small and lightweight design to fit in the palm of the hand. **Replacement Jacobs SM1G61-T1 Multi-Craft® chuck available.**

Drilling Capacity	1/4"	Length	5-5/8"
Free Speed	2800 rpm	Weight	1.3 lbs.
Spindle Thread	3/8"-24	Air Inlet Thread	1/4"
Rec'd Hose Size	1/4"	Avg. Air Consumption	4 cfm





Michigan Pneumatic Model MP-7802-ST

3/8" Pistol Drill - Non-Reversible

Lightweight drill designed with a full planetary gearing system for hole sawing and precision drilling. Ideal for production use. **Equipped with Jacobs SM4G61-T1 Multi-Craft® chuck.**

Drilling Capacity		•	
Free Speed22		Weight	
Spindle Thread		Air Inlet Thread	
Rec'd Hose Size	3/8"	Avg. Air Consumption	4 cfm



Michigan Pneumatic Model MP-7803-ST

1/2" Pistol Drill - Non-Reversible

Lightweight drill designed with a full planetary gearing system for hole sawing and precision drilling. Ideal for production use. **Equipped with Jacobs SM8K61-T1 Multi-Craft® chuck and dead handle.**

Drilling Capacity1/2"	Length7"
	Weight4 lbs.
Spindle Thread 3/8"-24	Air Inlet Thread1/4"
Rec'd Hose Size3/8"	Avg. Air Consumption 4 cfm





Michigan Pneumatic Model MP-525-ST

3/8" Pistol Drill - Reversible

Lightweight with a controllable teasing trigger. Features a 1/2 HP motor with a super quiet handle exhaust. Applications include screwdriving, honing and reaming. Equipped with Jacobs SM4G61-T1 Multi-Craft® chuck. QC-50 1/4" hex screwdriver adapter available.

Drilling Capacity3/8"	Length 6-1/2"
Free Speed2000 rpm	Weight2.5 lbs.
Spindle Thread 3/8"-24	Air Inlet Thread1/4"
Rec'd Hose Size1/4"	Avg. Air Consumption 4 cfm





Michigan Pneumatic Model MP-527-ST

1/2" Pistol Drill - Reversible

Double geared drill handles the toughest chores. Features a teasing action trigger for speed control. Great for screwdriving, tapping and hole sawing. Equipped with Jacobs SM8K61-T1 Multi-Craft® chuck and dead handle. QC-50 1/4" hex screwdriver adapter available.

Drilling Capacity	1/2"	Length	7-1/2"
Free Speed	500 rpm	Weight	3.25 lbs.
Spindle Thread	3/8"-24	Air Inlet Thread	1/4"
Rec'd Hose Size	3/8"	Avg. Air Consumption	4 cfm

Aircraft Drills

Michigan Pneumatic

45° & 90° Angle Drills - Non-Reversible





Features rear exhaust. Milled motor housing, steel alloy cylinder and rotor for long tool life. Available in standard or extended length head with 45° or 90° angle. Precision machined for smooth and quiet operation. **Models MP-9039EXT and MP-9039EXT-45 with 9/32"-40 internal spindle thread also available. (Bit not included.)**

Model No.	Head Angle	Drilling Capacity	Free Speed	Internal Spindle Thread	Length	Weight	Rec'd Hose Size	Air Inlet Thread	Avg. Air Consumption
MP-9030 MP-3045 MP-9030EXT MP-9030EXT-45	90° 45° 90° 45°	1/4"	3000 rpm	1/4"-28	10-11/16" 10-29/32" 13-3/8" 14-7/8"	1.90 lbs. 1.90 lbs. 2.00 lbs. 2.00 lbs.	1/4"	1/4"	7.0 cfm



Michigan Pneumatic Model MP-3603

360° Drill - Non-Reversible

Lightweight, powerful drill ideal for aircraft and sheet metal repair. Designed for 1/4"-28 threaded bits. Features a rear exhaust and easy maneuverability to minimize operator fatigue. Milled motor housing, steel alloy cylinder and rotor for long tool life.

Drilling Capacity1/4"	Length10-5/8"
Free Speed3000 rpm	Weight2.0 lbs.
Spindle Thread1/4"-28 Internal	Air Inlet Thread1/4"
Rec'd Hose Size1/4"	Avg. Air Consumption7 cfm

3.35° 2.49° 0.87° 0.87° 0.87° 0.87° 0.87° 0.87° 0.87° 0.87° 0.87° 0.87° 0.87° 0.87° 0.87° 0.87° 0.87° 0.87° 0.87° 0.87° 0.87° 0.87° 0.87° 0.87° 0.87° 0.87° 0.87° 0.87° 0.87° 0.87° 0.87° 0.87° 0.87° 0.87° 0.87° 0.87° 0.87° 0.87° 0.87° 0.87° 0.87° 0.87° 0.87° 0.87° 0.87° 0.87° 0.87° 0.87° 0.87° 0.87° 0.87° 0.87° 0.87° 0.87° 0.87° 0.87° 0.87° 0.87° 0.87° 0.87° 0.87° 0.87° 0.87° 0.87° 0.87° 0.87° 0.87° 0.87° 0.87° 0.87° 0.87° 0.87° 0.87° 0.87° 0.87° 0.87° 0.87° 0.87° 0.87° 0.87° 0.87° 0.87° 0.87° 0.87° 0.87° 0.87° 0.87° 0.87° 0.87° 0.87° 0.87° 0.87° 0.87° 0.87° 0.87° 0.87° 0.87° 0.87° 0.87° 0.87° 0.87° 0.87° 0.87° 0.87° 0.87° 0.87° 0.87° 0.87° 0.87° 0.87° 0.87° 0.87° 0.87° 0.87° 0.87° 0.87° 0.87° 0.87° 0.87° 0.87° 0.87° 0.87° 0.87° 0.87° 0.87° 0.87° 0.87° 0.87° 0.87° 0.87° 0.87° 0.87° 0.87° 0.87° 0.87° 0.87° 0.87° 0.87° 0.87° 0.87° 0.87° 0.87° 0.87° 0.87° 0.87° 0.87° 0.87° 0.87° 0.87° 0.87° 0.87° 0.87° 0.87° 0.87° 0.87° 0.87° 0.87° 0.87° 0.87° 0.87° 0.87° 0.87° 0.87° 0.87° 0.87° 0.87° 0.87° 0.87° 0.87° 0.87° 0.87° 0.87° 0.87° 0.87° 0.87° 0.87° 0.87° 0.87° 0.87° 0.87° 0.87° 0.87° 0.87° 0.87° 0.87° 0.87° 0.87° 0.87° 0.87° 0.87° 0.87° 0.87° 0.87° 0.87° 0.87° 0.87° 0.87° 0.87° 0.87° 0.87° 0.87° 0.87° 0.87° 0.87° 0.87° 0.87° 0.87° 0.87° 0.87° 0.87° 0.87° 0.87° 0.87° 0.87° 0.87° 0.87° 0.87° 0.87° 0.87° 0.87° 0.87° 0.87° 0.87° 0.87° 0.87° 0.87° 0.87° 0.87° 0.87° 0.87° 0.87° 0.87° 0.87° 0.87° 0.87° 0.87° 0.87° 0.87° 0.87° 0.87° 0.87° 0.87° 0.87° 0.87° 0.87° 0.87° 0.87° 0.87° 0.87° 0.87° 0.87° 0.87° 0.87° 0.87° 0.87° 0.87° 0.87° 0.87° 0.87° 0.87° 0.87° 0.87° 0.87° 0.87° 0.87° 0.87° 0.87° 0.87° 0.87° 0.87° 0.87° 0.87° 0.87° 0.87° 0.87° 0.87° 0.87° 0.87° 0.87° 0.87° 0.87° 0.87° 0.87° 0.87° 0.87° 0.87° 0.87° 0.87° 0.87° 0.87° 0.87° 0.87° 0.87° 0.87° 0.87° 0.87° 0.87° 0.87° 0.87° 0.87° 0.87° 0.87° 0.87° 0.87° 0.87° 0.87° 0.87° 0.87° 0.87° 0.87° 0.87° 0.87° 0.87° 0.87° 0.87° 0.87° 0.87° 0.87° 0.87° 0.87° 0.87° 0.87° 0.87° 0.87° 0.87° 0.87° 0.87° 0.87° 0.87° 0.87° 0.87° 0.87° 0.87° 0.87° 0.87° 0.87° 0.87° 0.87° 0.87° 0.87° 0.87°

Bit not included

Michigan Pneumatic Model MP-FD30261

360° Drill - Non-Reversible

Smooth, quiet design featuring steel alloy cylinder and rotor. Feather trigger for better control. Head may be adjusted to desired angle. **Model MP-FD30161 with straight handle available.**

Drilling Capacity1/4"	Length7"
Free Speed3000 rpm	
Spindle Thread1/4"-28 Internal	Air Inlet Thread1/4"
Rec'd Hose Size1/4"	Avg. Air Consumption 4 cfm

Aircraft Drill Accessories

Michigan Pneumatic Model MP-309

Cleco Installation Tool

Ideal for aircraft production assembly and mechanics. Quickly install button type and side grip temporary fasteners. Feather trigger and quiet operation round out the features.



Shown	with	Cleco	fastener
(not inc	luded)	

Length	5-1/2"
Weight	
Rec'd Hose Size	1/4"
Air Inlet Thread	1/4"

100° Countersink Cutters

Fits any micro-stop counter sink or angle drill with a 1/4"-28 spindle. Cutter and integral pilot are precision ground.



Pilot	Body Diameter			
Size	7/16"	3/8"	1/2"	
#40	328-40	328-38-40	328-12-40	
#30	328-30	328-38-30	328-12-30	
#27	328-27	-	-	
#21	328-21	328-38-21	328-12-21	
#10	328-10	328-38-10	328-12-10	
1/4"	328-0.25	_	_	

High Speed Drill Bits - 135° Threaded Shank

Produced from Industrial-Grade Steel. Split point penetrates on contact and prevents "walking" of bit. Designed for steel (low and medium carbon), steel alloy and stainless steel. **Long and Stubby lengths also available.**

- HSS designed for cast iron and steel alloy.
- Cobalt designed for steel (low and medium carbon), steel alloy, and stainless steel alloys.







High Speed Steel Part No.	Cobalt Steel Part No.	Size	Decimal Equivalent	Overall Length
325-40	625-40	#40	0.0980	1"
325-0.125	625-0.125	1/8"	0.1250	
325-30	625-30	#30	0.1285	1-1/4"
325-27	625-27	#27	0.1440	1-1/4
325-0.1562	625-0.1562	5/32"	0.1562	
325-21	625-21	#21	0.1590	
325-20	625-20	#20	0.1610	
325-16	625-16	#16	0.1770	1-1/4"
325-13	625-13	#13	0.1850	
325-0.1875	625-0.1875	3/16"	0.1875	
325-11	625-11	#11	0.1910	
325-10	625-10	#10	0.1935	1-1/4"
325-0.25	625-0.25	1/4"	0.2500	1-1/4
325-F	625-F	"F"	0.2570	

Drill Stops

Helps eliminate the worry of drilling too deep into tubing, wiring, etc.







DS47-2

Part No.	Size	Decimal Equivalent
DS47-0	#50	0.0700
DS47-1	#40	0.0980
DS47-2	#30	0.1285
DS47-22	#27	0.1440
DS47-3	#21	0.1590
DS47-4	#20	0.1610
DS47-42	#16	0.1770
DS47-5	#12	0.1890
DS47-6	#10	0.1935
DS47-7	1/4"	0.2500
DS47-8	5/16"	0.3150

Micro-Stop Countersinks



MPT727 - Mini

Designed to be operated in angle drills with a 1/4"-28 spindle. Features a 3/32" shaft travel and a 9/16" cutter capacity. Adjustable in 0.001 increments and rated for use up to 3000 rpm.



MPT827 - Standard

Features 1/4" shank with 9/32" travel. Will accept up to 1/2" diameter cutters with a 1/4"-28 thread. Rated for up to 3000 rpm and is adjustable in 0.001 increments.



MPT927 - Ball Bearing

The ball bearing style micro-stop countersink featuring same specifications as **Model MPT827**. Rated for up to 10000 rpm.

Floor Drill & Industrial-Duty Drills





Michigan Pneumatic Model MP-719T w/ Bubble Level

Floor Dril

This drill driver is ideal for self-drilling and self-tapping screws in the truck and trailer industries. Featues a lower rpm for higher driving and stall torque. Equipped with Jacobs 33BA-1/2 medium-duty chuck and bubble level.



Drilling Capacity	1/2"
Free Speed	1500 rpm
Spindle Thread	1/2"-20
Width of Motor	2-3/4"
Width w/ Handle	17-3/4"

Length	32-1/2"
Weight	11 lbs.
Rec'd Hose Size	3/8"
Air Inlet Thread	3/8"
Avg. Air Consumption	26 cfm





Michigan Pneumatic Model MP-8009

3/8" Heavy-Duty Drill - Non-Reversible

Heavy-duty drill ideal for the aircraft industry. Small, lightweight design fits comfortably in the operator's hand. Ease of handling and control ensures optimal drilling performance. Parts are interchangeable with the ARO Model 7364-D drill. Equipped with Jacobs 22BA-3/8 industrial-duty chuck.

Drilling Capacity	3/8"	Length	7"
Free Speed	3000 rpm	Weight	2.5 lbs.
Spindle Thread	3/8"-24	Air Inlet Thread	1/4"
Rec'd Hose Size	3/8"	Avg. Air Consumption	. 4 cfm

Industrial-Duty Drills



NPK[®]



Nippon Pneumatic Model NRD-6SAT

1/4" Straight Drill - Non-Reversible

Compact, lightweight drill fits the palm of the hand. Features a lever throttle for safe, easy start up. Ideal for hard to reach drilling areas. Planetary gearing provides sufficient torque for light reaming applications. Equipped with Jacobs 1B-3/8 medium-duty chuck.

Drilling Capacity	1/4"	Length	6-17/32"
Free Speed	2800 rpm	Weight	1.8 lbs.
Spindle Thread	3/8"-24	Air Inlet Thread	1/4"
Rec'd Hose Size	1/4"	Avg. Air Consumption	17.7 cfm

NPK



Nippon Pneumatic Model NRD-6PBT

1/4" Heavy-Duty Drill - Non-Reversible

Ideal for aircraft and sheet metal repair. Lightweight industrial drill with a teasing throttle for starting holes. Exhausts through the handle to avoid blowing debris. Equipped with Jacobs 1B-3/8 medium-duty chuck.

Drilling Capacity1/4"	Length5-7/8"
Free Speed2400 rpm	Weight1.8 lbs.
Spindle Thread 3/8"-24	Air Inlet Thread1/4"
Rec'd Hose Size1/4"	Avg. Air Consumption 17.7 cfm

NPK



Nippon Pneumatic Model NRD-10PT

3/8" Heavy-Duty Drill - Non-Reversible

Production drill designed for use on assembly and maintenance applications. Bronze end plates ensure long life and durability. Power-to-weight ratio exceeds similar models. Equipped with Jacobs 22BA-3/8 industrial-duty

Drilling Capacity	3/8"	Length	6-1/8"
Free Speed	2000 rpm	Weight	2.4 lbs.
Spindle Thread	3/8"-24	Air Inlet Thread	1/4"
Rec'd Hose Size	1/4"	Avg. Air Consumption	19.4 cfm

NPK



Nippon Pneumatic Model NRD-12PAT

1/2" Heavy-Duty Drill - Non-Reversible

Heavy-duty drill built to take the punishment of continuous production use. Rugged design assures the best possible drilling performance. Smoothness allows for accurate drilling, reaming and tapping. Adjustable handle included. Equipped with Jacobs 33BA-1/2 heavy-duty chuck.

Drilling Capacity1/2"	Length7-3/8"
Free Speed1500 rpm	Weight5.7 lbs.
Spindle Thread 1/2"-20	Air Inlet Thread1/4"
Rec'd Hose Size3/8"	Avg. Air Consumption 23 cfm

NPK

NRT-8P-JTC



Tap not included

Nippon Pneumatic Model NRT-8P

Reversible Tapper

Industrial model. Double trigger tapper with two-step quick reverse throttle makes tapping work speedy, leaving a fine finish. Equipped with NPK Model 6551010080 medium-duty chuck. Model NRT-8P-JTC with Jacobs Tap Chuck available.

6570000080 Chuck Key

Capacity5/16"	Length7-1/16"
Free Speed1700 rpm	Weight2.6 lbs.
Spindle Thread #1 Jacobs Taper	Air Inlet Thread1/4"
Rec'd Hose Size3/8"	Avg. Air Consumption 19.4 cfm

Heavy-Duty Drills & Wood Borers



Step 1. Select Motor No.

		Capacity	
Motor No.	Free Speed	Drilling	Reaming/ Tapping
NRD-14R NRD-14RU [‡]	1100 rpm	9/16"	3/8"
NRD-16R NRD-16RU [‡]	900 rpm	5/8"	1/2"
NRD-19R NRD-19RU [‡]	750 rpm	3/4"	5/8"
NRD-22R NRD-22RU [‡]	600 rpm	7/8"	3/4"



Nippon Pneumatic

Heavy-Duty Reversible Drills

Ideal for production work, boasting smooth operation for accurate drilling, reaming, tapping and woodboring. Possesses the lugging power to maintain speed when under load. Powerful and efficient for use in railroad shops, shipyards, tool rooms and all types of construction work. Features ball bearing support for long life. Includes dead handle. Equipped with 1/2" Air Inlet Thread requiring Avg. Air Consumption of 39 cfm. Recommended hose size of 1/2".

- Built-In Lubricator
- 2 Horse Power Motor, 2-3/8" Feed Length

Step 2. Select Spindle Option




NRD-19 and NRD-22 Series only

Includes Breast Plate (Step 4)

Step 3. Select Throttle Option

6C or 7C W



Step 4. Select Rear Feed Option





Option Code	Ordering Exceptions	
Feed Screw	Standard: do not specify	
В	Included with Option W (Step 2)	

Example for Ordering



^{**}Rear Feed Option omitted per Option Code B exception

Heavy-Duty Drills & Wood Borers



Step 1. Select Motor No. Capacity Reaming/ Motor No. Free Speed Drilling **Tapping** NRD-23R 700 rpm 15/16" 3/4" NRD-23RU‡ NRD-25R 1" 570 rpm 7/8" NRD-25RU‡ NRD-28R 450 rpm 1-1/8" 7/8" NRD-28RU‡ NRD-32LR 380 rpm 1-1/4" 1" NRD-32LRU‡

[‡] Underwater Motor



Heavy-Duty Reversible Drills

Heavy-duty reversible drills are preferred for production work as they have absolute smoothness of operation for accurate drilling, reaming, tapping and nutrunning. They possess the lugging power to keep their speed when under a load. Their power and efficiency makes them ideal tools for use in railroad shops, shipyards, tool rooms and all types of construction work. Features ball bearing support for long life. Includes dead handle. Equipped with 3/8" (Safety Lever Throttle) or 1/2" (Self-Closing Roll Throttle) Air Inlet Thread requiring Avg. Air Consumption of 50 cfm. Recommended hose size of 1/2".

- Built-In Lubricator
- Spindle Protection Nut (2M and 3M Spindles only)
- 3 Horse Power, 4" Feed Length

Step 2. Select Spindle Option







Option Code	Ordering Exceptions
2M	NRD-23 Series (Standard: do not specify)
3M	NRD-25 thru NRD-32 (Standard: do not specify)
W	Includes Breast Plate (Step 4)

Step 3. Select Throttle Option





Step 4. Select Rear Feed Option





Option Code	Ordering Exceptions
Feed Screw	Standard: do not specify
В	Included with Option W (Step 2)

Example for Ordering



Heavy-Duty Drill Accessories

Morse Taper Arbors













Model	Taper	Drive	
A0261	#2 Morse	3/8"-24 Threaded	
A0264	#2 Morse	1/2"-20 Threaded	
A0268	#2 Morse	5/8"-16 Threaded	
R33W-151-0.50	#2 Morse	Woodboring Chuck	
R33SW-151A-0.50	#3 Morse	Woodboring Chuck	
2MTX12SQ	#2 Morse	1/2" Square	
3MTX12SQ	#3 Morse	1/2" Square	
3MTX34SQ	#3 Morse	3/4" Square	
33SH-214	#3 Morse	3/4" Square	
5MTX1SQ	#5 Morse	1" Square	



MP-222 Accessories



DE-99C 1/2" Cap. Jacobs Chuck w/K32 Key & Adapter



DE-347A Chuck Nut



DE-99C-625 5/8" Cap. Jacobs Chuck w/K3 Key & Adapter

> **DE-99C-750** 3/4" Cap. Jacobs Chuck w/K4 Key & Adapter



DE-215A 1/2" Sq. Dr. Adapter

DE-215B

5/8" Sq. Dr. Adapter



T15-278 **Breast Plate Screw**

R22W-151A

Wood Boring Chuck

DE-323A-2 2MT Spindle



DE-323A-3 3MT Spindle



R22H-79 **Breast Plate**

Other Manufacturer Accessories



Fits Ingersoll-Rand 33 Series w/ 2MT or 3MT Spindle



Fits Ingersoll-Rand 551 Series w/ 5MT Spindle

Jacobs® Arbors

Morse taper to Jacobs® taper arbors can be used to adapt any Morse taper drill to accept Jacobs® chucks.

operation and make drill bit changes quicker.



Jacobs®		#1 Morse Taper	#2 Morse Taper	#3 Morse Taper	#4 Morse Taper	#5 Morse Taper
	Taper	Model	Model	Model	Model	Model
	1JT	A0101	A0201	A0301	-	-
	2JT	A0102	A0202	A0302	A0402	-
	3JT	-	A0203	A0303	A0403	A0503
	4JT	-	A0204	A0304	A0404	A0504
	5JT	-	-	A0305	A0405	A0505
	6JT	A0106	A0206	A0306	A0406	-
	33JT	A0133	A0233	A0333	A0433	-

Nutrunners & Drill Accessories

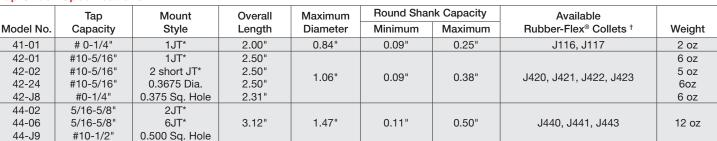


Jacobs® Tap Chucks

Full range of tap chucks for tapping machines and portable tappers.

- Designed for use with Rubber-Flex® collets
- · Positive-drive chuck jaws for superior performance
- Simple quarter turn of chuck screw to disengage back jaws





^{*} Jacobs® Taper

Jacobs® Rubber-Flex® Collets

Outperform conventional split-steel collets in gripping power, accuracy and durability.

- Durable one-piece construction
- Precision ground steel jaw inserts assuring maximum grip
- Seals collets and machine spindles to protect from abrasive particles

Rubber-Flex® Collet Specifications

	Capacity Range (A)				Outside	
Model No.	Minimum	Maximum	Length (B)	Cone Angle (C)	Diameter (D)	Number of Inserts
J116	0.094"	0.177"	0.468"	26°	0.590"	6
J117	0.177"	0.256"	0.400	0.468		8
J420	0.176"	0.320"			0.941"	6
J421	0.139"	0.257"	0.500"	40°	0.941"	6
J422	0.253"	0.383"	0.300	40	0.941"	6
J423	0.090"	0.180"			0.860"	4
J440	0.280"	0.500"	0.630"		1.296"	6
J441	0.176"	0.383"	0.630"	45°	1.296"	6
.1443	0.110"	0.280"	0 620"		1 180"	4

Replacement Parts

Model No.			Back Jaws	Nut Wrench	Body Wrench
41-01	N410	J116, J117	U400	K400N	K400B
42-01					K420B
42-02	N421	J420. J421. J422. J423	U420	K420N	K420B
42-J8	11421	1420, 3421, 3422, 3423	0420	N4ZUN	None
42-24					K420B
44-02					K420N
44-06	N441	J440, J441, J443	U440	K440N	K420N
44-J9					None





Michigan Pneumatic Model MP-6-1015-0075

Nutrunner - 3/4" Square Drive

Lightweight nutrunner featuring high stall torque and reversible drive is ideal for turning valves, tightening, tapping, reaming, pipe beveling or expanding. Compact angle head allows access to confined spaces. Worm gear drive provides high torque and reliability. **Equipped with 3/4" square drive.**363394910 1/2" Square Drive Spindle

Square Drive	3/4"	Length	21"
Free Speed	50 rpm	Weight	11 lbs.
Stall Torque	423 ftlbs.	Air Inlet Thread	3/8"
Rec'd Hose Size	1/2"	Avg. Air Consumption	45 cfm



Michigan Pneumatic Model MP-9072RT

Right Angle Rolling Motor

Torque-controlled rolling motor designed for the boiler tube industry. Unique head design features enclosed bearing design for long tool life. Engineered to precisely expand tubes in steam drums, fire tubes, and related boiler equipment. Features a roll throttle. Includes dead handle. Tube OD capacity: 1-1/2" to 4".

Square Drive3/4"	Length21-3/4"
Free Speed90 rpm	Weight14.75 lbs.
Torque Range 150-305 ftlbs.	Air Inlet Thread1/2"
Rec'd Hose Size3/4"	Avg. Air Consumption90 cfm

[†] Rubber-Flex® Collets are not included. Must be ordered separately.

Heavy-Duty Drills & Wood Borers



Michigan Pneumatic Model MP-222


Extra Heavy-Duty Drill/Wood Borer

The newest edition to the **MPT** line of industrial air tools. Ideal for woodboring in marine timbers and railroad repair work. Features include ball bearing support for long life and efficient operation, a graduated roll throttle for speed control, and durable spur gearing. **Includes breast plate, dead handle and a built-in lubricator standard.** Equipped with 1/2" Air Inlet Thread requiring Average Air Consumption of 50 cfm. Recommended hose size of 1/2"



Step 1. Select Motor No.

		Capacity	
Motor No.	Free Speed	Reamir Drilling Tappir	
MP-222J	1025 rpm	9/16"	3/8"
MP-222K	750 rpm	9/16"	7/16"
MP-222M	350 rpm	7/8"	5/8"



Example for Ordering

MP-222KWA1





Michigan Pneumatic Model MP-33W

Wood Borer - Reversible

Designed for heavy-duty woodworking. Preferred for wood boring as the operator can easily control the power and speed by the throttle. Powerful, lightweight and easy to handle. Ideal for all types of wood boring, construction work, railroads, shipyards and wharf and pier construction.

Uses Ingersoll-Rand 33W wood borer parts.

Capacity2"	Length17-5/8"
	Weight28.75 lbs.
Morse Taper#2	Air Inlet Thread1/2"
Maximum HP 3.00	Spindle Offset 1-7/8"

Heavy-Duty Corner Drills





22-82232-5600 Ratchet Wrench

Michigan Pneumatic Model MP-L-257

Corner Drill - Non-Reversible

Compact, rugged, powerful design for heavy-duty use in cramped areas. Features positive starting control and sensitive speed variation. Will handle various drilling, reaming and tapping applications. Ideal for assembly plants, refineries and railroad shops. Other models available with #4 M.T. Uses Thor L-257 corner drill parts. Includes ratchet wrench.

Capacity	•	· .	
Free Speed	•	•	
Morse Taper		•	
Maximum HP	1.40	Spiriale Offset	1-1/4







Michigan Pneumatic Model MP-323-3

Corner Drill - Non-Reversible

Designed for heavy-duty use in cramped areas. Features extra heavy-duty grease packed gearing, hardened ground motor liners, a teasing throttle, feed screws and a governor controlled motor. **Includes ratchet wrench.**

Capacity1" Drilling	Height of Spindle8-1/2"
Free Speed175 rpm	Length26-1/8"
Morse Taper#3	Weight21.5 lbs.
Maximum HP 1.50	Spindle Offset 1-7/16"



Michigan Pneumatic Model MP-30

Corner Drill - Non-Reversible

Strong, powerful close quarters drill built to withstand heavy-duty drilling, reaming and tapping where space is limited. Particularly useful in machine shops, power plants and railroad shops. **Model MP-40 also available with #4 M.T. Uses Ingersoll-Rand 30 corner drill parts. Includes ratchet wrench.**

Capacity	1-1/4" Drilling	Height of Spindle	8-3/4"
Free Speed	185 rpm	Length	25-1/4"
Morse Taper	#3	Weight	33 lbs.
Maximum HP	2.80	Spindle Offset	1-3/8"



Michigan Pneumatic Model MP-2-1801-0030

Corner Drill - Non-Reversible

Applications include heavy-duty drilling, reaming and tapping for railroad cars, refineries, shipyards, structural steel fabrication and wood product industries. Features small side-to-side distance for working in tight spaces, self-closing roll throttle, feed screw and built-in motor oiler.

. ,	Height of Spindle7.5" Length22-1/2"
·	Weight25 lbs. Spindle Offset1.4"





Michigan Pneumatic Model MP-2-2104-0030

Corner Drill - Reversible

Applications include heavy-duty drilling, reaming and tapping for railroad cars, refineries, shipyards, structural steel fabrication and wood product industries. Features small side-to-side distance for working in tight spaces, self-closing roll throttle, feed screw and built-in motor oiler.

Capacity2-1/8" Drilling Load Speed180 rpm	· .	
Morse Taper#4		
Maximum HP 3.00	•	

Jacobs® Drill Chucks

Jacobs® Multi-Craft® Duty Chucks



Jacobs	MPT	Conneity	Threaded	Uses
		Capacity		
Model	Model	(min max.)	Mount	Key
SM1G61-T1	SM1G61-T1	0.028 - 0.250"	3/8"-24	KG1
DC4G61-T1	DC4G61-T1			
DC4G61-T2	DC4G61-T2	0.063 - 0.375"	3/8"-24	KG1
SM4G61-T1	SM4G61-T1	0.003 - 0.373		
SM4G61-T2	SM4G61-T2			
032116C	SM8K61-T1	0.078 - 0.500"	3/8"-24	KK
032053C	SM8K64-T1	0.076 - 0.500	1/2"-20	ΝN

Thread Mounted Light-Duty Industrial Model

		-		
Jacobs	MPT	Capacity	Threaded	Uses
Model	Model	(min max.)	Mount	Key
22BA-3/8	22BA-0.375	0.063 - 0.375"	3/8"-24	KK
22BA-1/2	22BA-0.500	0.063 - 0.375	1/2"-20	NN.
24BA-3/8	24BA-0.375	0.063 - 0.500"	3/8"-24	VV
26BA-1/2	26BA-0.500	0.063 - 0.500	1/2"-20	KK

Jacobs® HAND-TITE® Keyless Chuck



Jacobs	MPT	Capacity	Threaded	Sleeve
Model	Model	(min max.)	Mount	Type
31451	31451			
31708-3/8	31708-ASM	0.032 - 0.375"	3/8"-24	0 00
31967	31967	0.032 - 0.373	3/0 -24	2 pc
31993	31993			
31708	31708	0.032 - 0.375"	2JT	2 pc
32000	32000	0.032 - 0.375	1/2"-20	1 pc
31731-3/8	31731-ASM			1 pc
31791	31791	0.062 - 0.500"	3/8"-24	2 pc
32161-3/8	32161-ASM	0.002 - 0.500	3/0 -24	2 pc
32540	32540			2 pc
31403	31403			2 pc
31731	31731	0.062 - 0.500"	1/2"-20	1 pc
32161	32161			2 pc

Jacobs® Plain Bearing Drill Chucks

Thread Mounted Medium-Duty Model

Jacobs Model	MPT Model	Capacity (min max.)	Threaded Mount	Uses Key
0B-5/16	0B-0.312	0.0135 - 0.156"	5/16"-24	K0
1BA-3/8	1BA-0.375	0.040 - 0.250"	3/8"-24	K1
2BA-3/8	2BA-0.375	0.040 - 0.375"	3/8"-24	K2
31BA-3/8	31BA-0.375	0.063 - 0.375"	3/8"-24	K30
41BA-3/8	41BA-0.375		3/8"-24	
41BA-3/8S [†]	41BA-0.375S [†]	0.040 - 0.375"	3/8"-24	K30
41BA-1/2	41BA-0.500		1/2"-20	
33BA-3/8	33BA-0.375		3/8"-24	
33BA-1/2	33BA-0.500	0.078 - 0.500"	1/2"-20	K32
33BA-5/8	33BA-0.625		5/8"-16	

† Smooth Sleeve

Thread Mounted Heavy-Duty Model

Jacobs	MPT	Capacity	Threaded	Uses
Model	Model	(min max.)	Mount	Key
7BA-3/8	7BA-0.375	0.040 - 0.250"	3/8"-24	K7
32BA-1/2	32BA-0.500	0.040 - 0.375"	1/2"-20	K32
34B-5/8	34B-0.625	0 - 0.500"	5/8"-16	K3
34B-45/64	34B-0.703	0 - 0.500	45/64"-16	no
3B-5/8	3B-0.625	0.125 - 0.625"	5/8"-16	K3
3B-45/64	3B-0.703	0.125 - 0.025	45/64"-16	no
35B-1/2	35B-0.500	0.156 - 0.625"	1/2"-20	K3
36B-5/8	36B-0.625		5/8"-16	
36B-3/4	36B-0.750	0.188 - 0.800"	3/4"-16	K4
36B-45/64	36B-0.703		45/64"-16	

Taper Mounted Medium-Duty Model

Tapor mountain 2 any mount						
Jacobs	MPT	Capacity	Taper	Uses		
Model	Model	(min max.)	Mount	Key		
0	0	0.0135 - 0.156"	0JT	K0		
1A	1A	0.040 - 0.250"	1JT	K1		
2A	2A		2JT	K2		
31-01	31-01	0.040 - 0.375"	1JT	K30		
31-02	31-02		2JT	K30		
33	33	0.078 - 0.500"	33JT	K32		
33KD **	33KD	0.076 - 0.500	3301	N32		

Taper Mounted Heavy-Duty Model

Jacobs	MPT	Capacity	Taper	Uses
Model	Model	(min max.)	Mount	Key
34-02	34-02		2JT	K3
34-06	34-06	0.040 - 0.500"	6JT	K3
34-33	34-33	0.040 - 0.500	33JT	K3
34-33C *	34-33C		33JT	K3C
3A	3A			
3KD **	3KD	0.125 - 0.625"	3JT	K3
3PD ***	3PD			
36	36			
36KD **	36KD	0.180 - 0.800"	3JT	K4
36PD ***	36PD			

- Equipped with locking collar 1-1/16"-20 thread.
- ** Equipped with positive drive slot.
- *** Equipped with pin-type positive drive.

Jacobs® Ball Bearing Super-Duty Chucks

Super ball bearing chucks are the world's most accurate chucks designed for extra heavy-duty drilling. Ideal for close tolerance production drilling on precision equipment.

Jacobs	MPT	Capacity	Taper	Uses
Model	Model	(min max.)	Mount	Key
8-1/2N	8-0.500N	0.040 - 0.250"	2JTS	K30
11N	11N	0.040 - 0.375"	2JT	K32
14N	14N	0.040 - 0.500"	3JT	K3
16N	16N	0.125 - 0.625"	3JT	K4
18N	18N	0.125 - 0.750"	4JT	K4
20N	20N	0.375 - 1.000"	5JT	K5



Screwdriver Bit Adapters - Quick Change





Model	Shank	Threaded
No.	Size	Mount
QC-50 QC-51	1/4" hex 7/16" hex	3/8"-24

Magnetic Drill & Cutters







Model MDM-40 Model ECO-80AK

Magnetic Drill

The MDM-40 features a compact 13" height for drilling in tight spaces and automatic lubrication. A 4-speed gearbox and automatic lubrication are standard on the ECO-80AK. Other magnetic drills are available in either air or electric versions. See below for annular cutters.

Model	MDM-40	ECO-80AK
Cutter Capacity	1-1/2"	3-3/16"
Twist Drill Capacity	-	1-1/4"
No Load Speed	440 rpm	100/175/245/385 rpm
Arbor Bore	3/4"	3/4"
Stroke	4-3/8"	10"
Motor Power	9.5 amp/110V	15 amp/110V
Magnetic Force (1" plate)	2640 lbs.	7040 lbs.
Magnet Base Size	6-1/2" L x 3-1/4" W	9" L x 4-3/8" W
Dimensions	13" H x 9-1/2" L x 7" W	19-1/2" H x 13-3/8" L x 7-1/2"
Weight	24 lbs.	57 lbs.





Annular Cutters

Armor-Plated Unibroach™ Cutters are for use with Hougen, Jancy and other magnetic drilling machines with 3/4" arbor collets. More cutting teeth reduces the individual tooth loading, which extends tool life before resharpening and makes for easier, more efficient cutting of tough materials.

Armor-Plated Titanium Aluminum Nitride (coated TiAIN)				ted TiAIN)
Hole	Decimal	For 1" Thick Materials	For 2" Thick Materials	For 3" Thick Materials
Diameter	Equivalent	Model No.	Model No.	Model No.
7/16"	0.4375"	81114T	81214T	
1/2"	0.5000"	81116T	81216T	
9/16"	0.5625"	81118T	81218T	-
5/8"	0.6250"	81120T	81220T	
11/16"	0.6875"	81122T	81222T	
3/4"	0.7500"	81124T	81224T	81324T
13/16"	0.8125"	81126T	81226T	81326T
7/8"	0.8750"	81128T	81228T	81328T
15/16"	0.9375"	81130T	81230T	81330T
1"	1.0000"	81132T	81232T	81332T
1-1/16"	1.0625"	81134T	81234T	81334T
1-1/8"	1.1250"	81136T	81236T	81336T
1-3/16"	1.1875"	81138T	81238T	81338T
1-1/4"	1.2500"	81140T	81240T	81340T
1-5/16"	1.3125"	81142T	81242T	81342T
1-3/8"	1.3750"	81144T	81244T	81344T
1-7/16"	1.4375"	81146T	81246T	81346T
1-1/2"	1.5000"	81148T	81248T	81348T
1-9/16"	1.5625"	81150T	81250T	81350T
1-5/8"	1.6250"	81152T	81252T	81352T
1-11/16"	1.6875"	81154T	81254T	81354T
1-3/4"	1.7500"	81156T	81256T	81356T
1-13/16"	1.8125"	81158T	81258T	81358T
1-7/8"	1.8750"	81160T	81260T	81360T
1-15/16"	1.9375"	81162T	81262T	81362T
2"	2.0000"	81164T	81264T	81364T
2-1/16"	2.0625"	81166T	81266T	81366T

Pilots, Arbors & Countersinks

Model No.	Description
73102	Pilot, 1" depth cutter
73202	Pilot, 2" depth cutter
83302	Pilot, 3" depth cutter

Model No.	Description	
73902	No. 2 Morse Taper Arbor	
73903	No. 3 Morse Taper Arbor	
73904	No. 4 Morse Taper Arbor	
73910	Countersink, up to 2" hole	

Disc Sanders





Nippon Pneumatic Model NSG-50A Model NSG-100

High-Speed Sander

Compact, perfectly balanced sanders for fine detail applications.

Model	NSG-50A	NSG-100
Capacity	2-1/4"	4"
Free Speed	15000 rpm	13000 rpm
Length	6-3/8"	6-3/16"
Weight	1.5 lbs.	2.0 lbs.
Air Inlet Thread	1/4"	1/4"
Avg. Air Consumption	9.2 cfm	14.1 cfm





Michigan Pneumatic Model MP-2000X-F

High-Speed Sander

Lightweight tool is perfect for finishing flat or contoured surfaces, touch-up, feather-edging and production sanding. Rugged construction for years of carefree service. Equipped with 3", 4-1/2", 5-1/2" fiber pads.

5403	3" Fiber Pad	5404	4-1/2" Fiber Pad
5405P	5-1/2" Fiber Pad	110010	Disc Nut

Capacity5"	Weight1.75 lbs.
Free Speed20000 rpm	Air Inlet Thread1/4"
Length5"	Avg. Air Consumption 4 cfm





Michigan Pneumatic Model MP-727-ST

High-Speed Sander

Designed for finishing flat or contoured surfaces. Ideal for touch-up, feather-edging and production sanding.

822028	3" Fiber Pad
822029	4-1/2" Fiber Pad
822030	5-1/2" Fiber Pad
110010	Disc Nut

Capacity5"	Weight2.25 lbs.
Free Speed18000 rpm	Air Inlet Thread1/4"
Length7-1/2"	





Michigan Pneumatic Model MP-3814-DD

High-Speed Sander

See-through sander used in automotive repair shops when better visibility is required. Backing pad doubles as cooling system for sanding disc. Lightweight to reduce operator fatigue.

ACC-3812P Backing Pad
ACC-3812A 36 Grit Sand Paper
ACC-3812B 60 Grit Sand Paper

Capacity	.5"	Weight	3.65 lbs.
Free Speed6000 rp	om	Air Inlet Thread	1/4"
Length 8-1/	/4"	Avg. Air Consumption	5 cfm





National Detroit Model DCQ

Disc Action Sander

Designed to speed production on light grinding and sanding to remove heavy grinder swirls. Lower noise level, OSHA approved. Additional 4" and 5" pads also available. Please specify pad size.

3021FP 4" Felt Pad **3055** 5" Felt Pad

Capacity4" or 5"	Weight 3.625 lbs.
Free Speed12000 rpm	Air Inlet Thread1/4"
Length8"	Avg. Air Consumption4 cfm

Random Orbital Sanders







Michigan Pneumatic Model MP-DA6-ST

Random Orbital Sander

Ball bearing construction, balanced counterweights and a built-in speed regulator make this sander ideal for metal preparation.

SP-005 6" Vinyl Pad B-6201ZZ Pad Bearing

Capacity6"	Weight4 lbs.
Free Speed10000 rpm	
Length 8-3/4"	Avg. Air Consumption 5 cfm





National Detroit Model DA

Dual Action Sander

Proven orbital action sander provides a smoother, scratch-free finish as the abrasives travel in a non-repeating path, reducing heat generation. Lightweight with built-in regulator. Additional 3", 5" and 6" pads also available. Please specify pad size.

4062-3 3" Vinyl Pad 4062-5 5" Vinyl Pad 4062-6 6" Vinyl Pad

Capacity	Air Inlet Thread1/4"
Length8-1/4"	Avg. Air Consumption11 cfm



National Detroit Model DA-DE

Dual Action Sander

Proven orbital action sander provides a smoother, scratch-free finish as the abrasives travel in a non-repeating path, reducing heat generation. Lightweight with built-in regulator. Additional 5" and 6" pads also available. Please specify pad size.

4162-5 5" Vinyl Pad with Dust Extraction Holes 4162-6 6" Vinyl Pad with Dust Extraction Holes

Capacity5" or 6"	Weight 4.125 lbs.
Free Speed6000 rpm	Air Inlet Thread1/4"
Length8-1/4"	Avg. Air Consumption11 cfm



National Detroit Model DAQ

Dual Action Sander

Proven orbital action sander provides a smoother, scratch-free finish as the abrasives travel in a non-repeating path, reducing heat generation. Lightweight with built-in regulator. Lower noise level, OSHA approved Additional 3", 5" and 6" pads also available. Please specify pad size.

4062-3 3" Vinyl Pad 4062-5 5" Vinyl Pad 4062-6 6" Vinyl Pad

Capa	city	3", 5" or 6"	Weight	4.125 lbs.
Free	Speed	6000 rpm	Air Inlet Thread	1/4"
Leng	h	8-1/4"	Avg. Air Consumption	11 cf



National Detroit Model EZQ

Dual Action Sander

Combines dual action sanding with features allowing the pad to operate flat on work surfaces. Exceptionally smooth operation for controlled stock removal. Model EZQ-6DE with dust extraction system available. Additional 3", 4", 5" and 6" pads also available. Please specify pad size.

4062-3 3" Vinyl Pad 4862-5 5" Vinyl Pad 4062-4 4" Vinyl Pad 4862-6 6" Vinyl Pad

Capacity3", 4", 5" or 6"	Weight3.6 lbs.
Free Speed10000 rpm	Air Inlet Thread1/4"
Length 9-3/8"	Avg. Air Consumption 11 cfm

Random Orbital Palm Sanders







Michigan Pneumatic Model MP-844-ST

Palm Sander - with Vacuum Pickup

Palm type sander features dust-free sanding for a cleaner work environment. Orbital action provides a smoother, finer finish for better results. Powerful, compact, lightweight, with low vibration action for operator comfort and higher productivity. Built-in adjustable speed regulator for versatility.

60334-6 6" Vinyl Pad with Dust Extraction Holes

Capacity6"	Weight3 lbs.
Free Speed10000 rpm	Air Inlet Thread1/4"
Height4"	Avg. Air Consumption 6 cfm





Michigan Pneumatic Model MP-3368-DD

Palm Sander

Powerful palm sander designed to reduce heat generation on application material. Lightweight with built-in regulator.

4862-6 6" Vinyl Pad

Capacity6" Free Speed12000 rpm	•	
Height3-3/8"	Avg. Air Consumption11 c	fm





National Detroit Model PGU-DE

Palm Sander - with Vacuum Pickup

Lightweight, powerful, quiet and rugged. Features integral dust extraction system, proven bearing design and interchangeable pads to fit any sanding application. **Model PGU without dust extraction system available. Additional pads available. Please specify pad size.**

 4862-5
 5" Vinyl Pad
 4162-5
 5" Vinyl Pad w/Dust Extraction Holes

 4862-6
 6" Vinyl Pad
 4162-6
 6" Vinyl Pad w/Dust Extraction Holes

Capacity5" or 6"	Weight2.1 lbs.
Free Speed12000 rpm	Air Inlet Thread1/4"
Height4-1/2"	Avg. Air Consumption11 cfm





National Detroit Model PGSS

Palm Sander

Random orbital sander designed for fine finish work. Ideal for sanding clear coat and lacquers. Additional 3", 5" and 6" pads also available. Please specify pad size. Model PGSS-DE with dust extraction system available.

 4862-3
 3" Vinyl Pad
 4162-5
 5" Vinyl Pad w/Dust Extraction Holes

 4862-5
 5" Vinyl Pad
 4162-6
 6" Vinyl Pad w/Dust Extraction Holes

 4862-6
 6" Vinyl Pad

Capacity3", 5	" or 6"	Weight	2.1 lbs.
Free Speed1200	0 rpm	Air Inlet Thread	1/4"
Height	4-3/4"	Avg. Air Consumption	11 cfm





National Detroit Model PG-8

Palm Sander

One hand sander allows for better control on flat surfaces. Reduces "scallops" on wood and fiberglass due to uneven pressure applied to the tool. Heavy-duty construction for durability. **Model PG-8DE with dust extraction system available.**

4180 8" Vinyl Pad w/Dust Extraction Holes

Capacity8"	Weight3.1 lbs.
Free Speed8000 rpm	Air Inlet Thread1/4"
Height5"	Avg. Air Consumption12 cfm

Gear Driven Sanders & Buffers





National Detroit Model 9600

Geared Sander

Capable of rough knock-down or fine feather edging. The driven gear "floats" on a cushioned mounting, providing smoother control with the power of a gear driven design. Model 9600DE with dust extraction system available.

Additional 5" and 6" pads also available. Please specify pad size.

9450-5	5" Vinyl Pad	9677-5	5" Hook & Loop Pad with DE Holes
9460-6	6" Vinyl Pad	9677-6	6" Hook & Loop Pad with DE Holes

Capacity5" or 6"	Weight4.5 lbs.
Free Speed9000 rpm	Air Inlet Thread1/4"
Abrasive Area 28 sq. in.	Avg. Air Consumption14 cfm



National Detroit Model 9900

Geared Buffer/Sander

Lightweight buffer/sander removes paint up to 3.5 times faster than other sanders. T-handle motor cover and soft grip handle provide ergonomic comfort.

9591 6" Buffing Pad **9980** 6" Vinyl Pad

	Weight4.7 lbs. Air Inlet Thread1/4"
Abrasive Area 28 sq. in.	Avg. Air Consumption14 cfm



National Detroit Model 9900DE

Geared Buffer/Sander

Lightweight buffer/sander removes paint up to 3.5 times faster than other sanders. T-handle motor cover and soft grip handle provide ergonomic comfort.

9591 6" Buffing Pad **9980** 6" Vinyl Pad

Capacity6" Buffer/6" Pad	Weight5 lbs.
Free Speed9000 rpm	Air Inlet Thread1/4"
Abrasive Area 28 sq. in.	Avg. Air Consumption 14 cfm



National Detroit Model 900

8" Geared Sander

Gear driven sander moves with positive rotation and secondary oscillating action. Fast stock removal prevents normal grinder scratch patterns. Designed for applications between grinding and finish sanding. Features a built-in regulator.

4080VP 8" Vinyl Pad

Capacity8"	Weight4.75 lbs.
Free Speed9000 rpm	Air Inlet Thread1/4"
Abrasive Area 50 sq. in.	Avg. Air Consumption14 cfm



National Detroit Model 900DE

8" Geared Sander

Gear driven sander moves with positive rotation and secondary oscillating action. Fast stock removal prevents normal grinder scratch patterns. Designed for applications between grinding and finish sanding. Features a built-in regulator.

4088 8" Vinyl Pad with Dust Extraction Holes

Capacity8"	Weight5 lbs.
Free Speed9000 rpm	Air Inlet Thread1/4"
Abrasive Area 50 sq. in.	Avg. Air Consumption 14 cfm

Vertical Sanders & Buffer







Michigan Pneumatic Model MP-1265-ST

Vertical Sander

Features extra-heavy gearing for heavy-duty operation. Compact and lightweight design for hard to reach spots and reduced operator fatigue. Adjustable speed control allows delicate feather-edging to full speed sanding.

829040 Pad Nut 731247 Pad

Capacity7"	Height7-1/2"
Free Speed4000 rpm	Weight4.5 lbs.
Spindle Thread 5/8"-11	Air Inlet Thread1/4"
Maximum HP 1.00	Avg. Air Consumption 9 cfm





Michigan Pneumatic Model MP-B332

Vertical Sander - with Rubber Pad

Heavy-duty tool for steady production. May be used for disc sanding, cup wire brushing and cup wheel grinding. Ideal for cutting high spots and smoothing flat surfaces. Please specify lever or butterfly throttle. Model MP-B332WW with wire wheel available.

R700-R 7" Rubber Backing Pad

Capacity7" Pad	Length8-3/4"
Free Speed6000 rpm	Height7-5/8"
Spindle Thread 5/8"-11	Weight7.3 lbs.
Maximum HP 1.20	Air Inlet Thread3/8"





National Detroit Model XLB

Buffer/Sander

Excels at both sanding and buffing. Double row head bearing design for long life. Features foam grip and T-handle for operator comfort. **Additional 3", 5"** and **6"** pads also available. Please specify pad size.

4862-3 3" Vinyl Pad **4862-5** 5" Vinyl Pad **4862-6** 6" Vinyl Pad

Capacity3", 5" or 6"	Weight3.3 lbs.
Free Speed10000 rpm	Air Inlet Thread1/4"
Abrasive Area 28 sq. in.	Avg. Air Consumption13 cfm



Michigan Pneumatic Model MP-6902K7-ST

Stripping Tool Kit

Versatile tool used in the automotive industry. Excellent for cleaning welds, adhesives and rust off work surface.

SM-6902 **Utility In-Line Driver** 0511 11mm Brush (Fine) **SA-6902RW** Rubber Eraser 0711 11mm Brush (Coarse) **SA-6902WH** Adaptor (11mm) 0523 23mm Brush (Fine) **SA-6902RH** 0723 Adaptor (23mm) 23mm Brush (Coarse)





Free Speed350	0 rpm	Rec'd Hose Size	3/8"
Length	12"	Air Inlet Thread	1/4"
Weight3.	2 lbs.	Avg. Air Consumption	4 cfm

elt Sanders



61127 120 Grit Belt



TA99155

Idler Pulley Assembly

Michigan Pneumatic Model MP-10A-ST

Belt Sander

Small, lightweight belt sander, ideal for all materials, eliminates filing. Goes deep into hard to reach places, corners and spherical surfaces.

61122 40 Grit Belt 61125 80 Grit Belt 61124 60 Grit Belt 61126 100 Grit Belt

Belt Size......3/8" x 13" Length (max.)......10-7/16" Free Speed16000 rpm Weight......1.7 lbs. Height.....2" Air Inlet Thread1/4" Maximum HP 0.4 Avg. Air Consumption14 cfm

Michigan Pneumatic Model MP-20S-ST

Belt Sander

Small, lightweight air sander will sand all jobs, all materials with amazing speed and ease. No surface escapes its all-surface capability. Levels and contours, even in corners. Adjustable handle rotates 360°. Change belts in seconds.

40 Grit Belt 60132 80 Grit Belt 60134 120 Grit Belt 60131 60 Grit Belt 60133 100 Grit Belt

Belt Size		Length (max.)	
Height		Air Inlet Thread	
Maximum HP	0.6	Avg. Air Consumption	18 cfm



TA91522

Idler Pulley Assembly

Michigan Pneumatic Model MP-30S-ST

Belt Sander

The most efficient adjustable belt sander ever developed, with a new, silent motor. Sands all materials with speed and ease. Levels and contours, even in corners. Maximum efficiency without operator fatigue.

TP04084-0 60 Grit Belt TP04085-0 80 Grit Belt

21"	Length (max.)19-1/4"
pm	Weight4.9 lbs.

TP04086-0 100 Grit Belt

Belt Size.....1-3/16" x 2 Free Speed12000 rg Height......4-1/8" Air Inlet Thread3/8" Maximum HP 0.7 Avg. Air Consumption 24 cfm



Michigan Pneumatic Model MP-6201K-DD

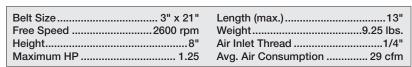
Belt Sander Kit

Lightweight belt sander levels and contours most surfaces, even in corners. Includes 6 interchangeable contact arms and assorted sanding belts with plastic case.

Belt Size1/4" ~ 1" x 18"	Length (max.)15.4"
Free Speed18000 rpm	Weight2.9 lbs.
Height2-11/32"	Air Inlet Thread1/4"
Maximum HP 0.6	Avg. Air Consumption16 cfm



Comfortable and well balanced. Features easy fingertip tracking and belt changing. Excellent power and speed for any belt sanding operation. Ideal for working around water and in heavy dust environments. Uses standard 3" x 21" belts, 100 grit or finer. Includes dust extraction bag.





Belt & Pad Sanders



61127 120 Grit Belt



TA99155

Idler Pulley Assembly



TA90514

Idler Pulley Assembly



TA91522





Small, lightweight belt sander, ideal for all materials, eliminates filing. Goes deep into hard to reach places, corners and spherical surfaces.

61122 40 Grit Belt 61125 80 Grit Belt

61124 60 Grit Belt 61126 100 Grit Belt

Dalt Cina	0/0 4 0	Law eth (man)	10.7/101
Belt Size	3/8" X 13"	Length (max.)	. 10-7/16"
Free Speed	16000 rpm	Weight	1.7 lbs.
Height	2"	Air Inlet Thread	1/4"
Maximum HP	0.4	Avg. Air Consumption	14 cfm

Nitto Kohki Model B-20C

Belt Sander

Small, lightweight air sander will sand all jobs, all materials with amazing speed and ease. No surface escapes its all-surface capability. Levels and contours, even in corners. Adjustable handle rotates 360°. Change belts in seconds. 40 Grit Belt 60132 80 Grit Belt 60134 120 Grit Belt 60129

60133 100 Grit Belt 60131 60 Grit Belt

Belt Size	3/4" x 20-1/2"	Length (max.)	18-1/2"
Free Speed	16000 rpm	Weight	3.1 lbs.
Height	2-23/64"	Air Inlet Thread	1/4"
Maximum HP	0.6	Avg. Air Consumption	18 cfm

Nitto Kohki Model B-30A

Belt Sander

The most efficient adjustable belt sander ever developed, with a new, silent motor. Sands all materials with speed and ease. Levels and contours, even in corners. Maximum efficiency without operator fatigue.

TP04084-0 60 Grit Belt TP04085-0 80 Grit Belt

TP04086-0 100 Grit Belt

Belt Size1-3/16" x 21" Free Speed12000 rpm Height......4-1/8" Maximum HP 0.7

Length (max.)......19-1/4" Weight......4.9 lbs. Air Inlet Thread1/4" Avg. Air Consumption 24 cfm

Nitto Kohki Model FS-50A

Free Sander

Compact and lightweight with low air consumption for big jobs and tight spots. Rugged construction for continuous operation. Perfect for surface finishing wood and thin plates or de-burring plastic. Features guick change paper clips for easy mounting. Low vibration motor reduces operator fatigue.

Capacity	2-3/4" x 4-1/2"	Weight	1.1 lbs.
Free Speed	15000 rpm	Air Inlet Thread	1/4"
Abrasive Area	12.5 sq. in.	Avg. Air Consumption	4.9 cfm

Nitto Kohki Model FS-100C

Free Sander

Compact and lightweight with low air consumption for big jobs and tight spots. Rugged construction for continuous operation. Perfect for surface finishing wood and thin plates or de-burring plastic. Features quick change paper clips for easy mounting. Low vibration motor reduces operator fatigue.

Capacity4-1/2" x 5-1/2"	Weight1.1 lbs.
Free Speed20000 rpm	Air Inlet Thread1/4"
Abrasive Area24 sq. in.	Avg. Air Consumption7.1 cfm



Orbital Pad Sanders







Michigan Pneumatic Model MP-865-ST

Orbital Action Sander/Jitterbug

Heavy-duty sander is ideal for body and paint shops. 3/16" orbital stroke provides a swirl-free finish. Powerful, fully enclosed motor. Balanced for vibration-free performance. Ideal for wet and dry sanding.

Capacity	.3-2/3" x 9"	Weight	4.5 lbs.
Free Speed	6500 rpm	Air Inlet Thread	1/4"
Abrasive Area	25 sq. in.	Avg. Air Consumption	7 cfm





National Detroit Model 150 & Model 400

Orbital Action Sanders

Powerful, versatile, dependable, quiet sanders work on the principle of circular movement, with a 3/16" orbital stroke. Ideal for metal or wood finishing jobs. Great for hard to reach areas.

113 Neoprene Pad (150) **DP1084** Neoprene Pad (400)

Model	150	400
Capacity	3" x 8"	3-2/3" x 9"
Free Speed	4000 - 6000 rpm	4000 - 6000 rpm
Abrasive Area	18 sq. in.	25 sq. in.
Weight	3.875	4.5
Air Inlet Thread	1/4"	1/4"
Avg. Air Consumption	7 cfm	7 cfm





National Detroit Model 2200

Orbital Pad Sander

Aggressive, yet controllable sander perfect for today's sanding needs. Nonmarring pad and quiet motor round out the features.

8890RP Rubber Pad 8891RP Rubber Pad, textured

Capacity2-3/4	" x 8"	Weight	4.7 lbs.
Free Speed600	0 rpm	Air Inlet Thread	1/4"
Abrasive Area22	sq. in.	Avg. Air Consumption	11 cfm





National Detroit Model 2200DE

Orbital Pad Sander - with Vacuum Pickup

Dust extraction version of the 2200 designed to remove contaminants from the work surface. Features a non-marring pad.

8890RP Rubber Pad **8891RP** Rubber Pad, textured

Capacity2-3/4"	' x 8" Weight	4.8 lbs.
Free Speed6000	rpm Air Inlet Thread	1/4"
Abrasive Area 22 s	q. in. Avg. Air Consumption	11 cfm



National Detroit Model FB-8

Orbital Pad Sander

Rapid material knock-down achieved using positive thrust support from the motor. Superb counter-balancing insures minimal vibration reducing operator fatigue.

4191RP Rubber Pad

Capacity2-3/4" x 16"	Weight5.5 lbs.
Free Speed6000 rpm	Air Inlet Thread1/4"
Abrasive Area 44 sq. in.	Avg. Air Consumption11 cfm

Straight-Line Sanders







National Detroit Model 600

Straight-Line Sander

Single pad sander will boost production and provide a better finish. Rapid stock removal with built-in water spray attachment. Paper change is simple and quick. Ideal for wet sanding. **OSHA approved.**

6150 Molded Rubber Pad

Capacity	3-2/3" x 9"	Weight	5.375 lbs.
Free Speed	3200 rpm	Air Inlet Thread	1/8"
Abrasive Area	25 sq. in.	Avg. Air Consumption	7 cfm





National Detroit Model 300

Two-Pad Straight-Line Sander

Double pad sander will boost production and provide the best finish possible. Rapid stock removal with built-in water spray attachment. Ideal for wet sanding. Six different pads available, please specify. Meets OSHA noise level standards. **Price includes shoes and pads.**

DP1086 Rubber Pad

Capacity3-2/3" x 9"	Weight6 lbs.
Free Speed2250 rpm	Air Inlet Thread1/4"
Abrasive Area 50 sq. in.	Avg. Air Consumption7 cfm





National Detroit Model 1100

Straight-Line Sander

Compact straight-line sander designed for fine finish work. Polymer pad shoe won't damage work surface.

8890RP Rubber Pad **8891RP** Rubber Pad, textured

Capacity	2-3/4" x 8"	Weight	4.75 lbs.
Free Speed	6000 rpm	Air Inlet Thread	1/4"
Abrasive Area	22 sq. in.	Avg. Air Consumption	11 cfm





National Detroit Model 1100DE

Straight-Line Sander

Straight-line powerhouse with dust extraction system. Features non-marring polymer pad.

8890RP Rubber Pad 8891RP Rubber Pad, textured

Capacity	2-3/4" x 8"	Weight	4.8 lbs.
Free Speed	6000 rpm	Air Inlet Thread	1/4"
Abrasive Area	22 sq. in.	Avg. Air Consumption	11 cfm



Michigan Pneumatic Model MP-0065-ST

Straight-Line Sander

The "President" features double acting pistons and a four cylinder driving system. As the dual pistons constantly work in alternating opposition to one another, there is no dead center, providing unparalleled power on the job and fatigue-free operation.

Capacity2-3/4" x 17-1/4"	Weight6.5 lbs.
Free Speed3300 rpm	Air Inlet Thread1/4"
Abrasive Area 40 sq. in.	Avg. Air Consumption 6 cfm

High Speed Grinders





with Adjustable Throttle

Newly developed pencil grinders are compact, super lightweight and designed to provide greater operator efficiency. Unusually powerful for the toughest jobs. Will grind all materials with amazing speed and ease. Ideal for metal, plastic, wood and stone works. **Not equipped with carbide burrs as shown. Includes 6 ft. exhaust hose.**

Perfect for:

- Finishing metal patterns
- Processing inner and outer surfaces
- Sheet metal working
- Treating after welding
- Finishing precision parts



MP-US6
Replacement Parts
US602 1/4" Collet
US602-6mm 6mm Collet

Model No.	Collet Size	Free Speed	Diameter	Length	Weight	Avg. Air Consumption
MP-SM516	1/8"	50000-54000 rpm	0.63"	5.3"	0.24 lbs.	0.78 cfm
MP-US3	1/8"	50000-60000 rpm	0.63"	5.3"	0.24 lbs.	0.78 cfm
MP-US6	1/4"	30000-40000 rpm	0.90"	5.9"	0.60 lbs.	1.10 cfm





Die Grinder - Rear Exhaust

1/4" die grinder features a full bearing support air motor. Equipped with lever throttle for variable speed control. New rear exhaust directs air away from work area.



C-1073-0.125 1/8" Collet **52225** Collet Nut **C-1073-0.250** 1/4" Collet **52227** Wrench (2)

Collet Size	1/4"	Length	5-1/2"
Free Speed	.25000 rpm	Weight	0.88 lbs.
Maximum HP	0.25	Air Inlet Thread	1/4"
Rec'd Hose Size	1/4"	Avg. Air Consumption	3 cfm



Michigan Pneumatic Model MP-210-AT - Front Exhaust Model MP-220-AT - Rear Exhaust

Die Grinder

Small, lightweight grinder is rugged for automotive and industrial work. Quality motor provides power, accuracy and durability. Front exhaust keeps work area clean. Variable speed control for high speed or high torque.

C-1073-0.125
C-1073-0.250
C-1005N

1/8" Collet 1/4" Collet Collet Nut

et **220-30** et **220-32**

-30 Wr -32 Wr

Wrench	
Wrench	
VVICITOII	

Collet Size1/4	Length5-1/2"(м	P-210) & 6-5/8"(MP-220)
Free Speed22000 rpr	Weight	1.25 lbs.
Maximum HP 0.3	Air Inlet Thread	1/4"
Rec'd Hose Size3/8	Avg. Air Consum	ption 4 cfm

Angle Die Grinders





1/8" Collet 1/4" Collet Collet Nut Wrench (2)

Michigan Pneumatic Model MP-AG21-ST

Angle Die Grinder - Front Exhaust

Powerful right angle grinder is designed to get into hard to reach areas where straight types are not accessible. Ideal for use with pressure sensitive discs, mounted points and rotary files for automotive body work. Front exhaust design keeps work area clean. Lightweight for easy handling.

Collet Size1	/4"	Length4-7/8"
Free Speed20000 r	pm	Weight1 lb.
Maximum HP	0.5	Air Inlet Thread1/4"
Rec'd Hose Size1	/4"	Avg. Air Consumption 3 cfm



1/8" Collet 1/4" Collet Collet Nut Wrench (2)

Michigan Pneumatic Model MP-2775-ST

Angle Die Grinder - Rear Exhaust

Rear exhaust die grinder features full bearing angle head construction. New rear exhaust directs air away from work area. Ideal for general purpose grinding in hard to reach areas. Uses pressure sensitive discs and mounted points for automotive body work. Equipped with independent power regulator and variable speed control.

Collet Size	1/4" Length	5-1/2"
Free Speed22000	rpm Weight	1 lb.
Maximum HP	. 0.4 Air Inlet Thread	1/4"
Rec'd Hose Size	1/4" Avg. Air Consumption	3 cfm

2-27/32" TP10742 TA98821-0 TA98822-0 TA98822-0 T-1/2" Support Pad TA98822-0 T-1/2" Support Pad T-1/2" Support Pad

52227

Nitto Kohki Model MAS-20B

Angle Sander/Grinder - Side Exhaust

Ultra compact sander/grinder with a built-in silencer. Ideal for sanding and grinding intricate shapes in cramped areas. Adding the 2" support pad, included, allows the use of 1", 1-1/2" and 2" paper discs in a variety of grits. Simple one touch twist lock speeds paper replacement.

Length5"
Weight1.1 lbs.
Air Inlet Thread1/4"
Avg. Air Consumption 14 cfm



Michigan Pneumatic Model MP-3040-C

Angle Die Grinder - Side Exhaust

Industrial grinder excellent for die contouring, deburring and blending in hard to reach areas. **Model MP-3040A-C with aluminum motor housing available.**

		Length	
· •	•	Air Inlet Thread	
Rec'd Hose Size	3/8"	Avg. Air Consumption	11.9 cfm



Michigan Pneumatic Model MP-3040E-C

Extended Angle Die Grinder - Side Exhaust

Extended grinder used in die shops, shipyards, foundries and fabrication shops. Rugged 1 HP motor. **Model MP-3040AE-C with aluminum motor housing available.**

		Length	
Free Speed	13500 rpm	Weight	3.20 lbs.
Maximum HP	1.00	Air Inlet Thread	1/4"
Rec'd Hose Size	3/8"	Avg. Air Consumption	11.9 cfm

Automotive Die Grinders





C-1073-0.125 1/8" Collet C-1073-0.250 1/4" Collet C-1005N Collet Nut 220-30 Wrench 220-32 Wrench

Michigan Pneumatic Model MP-1151B-ST

Die Grinder - Rear Exhaust

Comfort cushioned die grinder perfect for delicate finishing work. Features recessed safety lever throttle and top mounted air regulator. Part of the Quiet Tools family of grinders.

Collet Size1	/4"	Length	.7-13/32"
Free Speed20000 r	pm	Weight	1.50 lbs.
Maximum HP 0	.25	Air Inlet Thread	1/4"
Rec'd Hose Size3	3/8"	Avg. Air Consumption	4 cfm



C-1073-0.125 C-1073-0.250 52225 52227 1/8" Collet 1/4" Collet Collet Nut Wrench (2)

Michigan Pneumatic Model MP-2753-ST

Die Grinder - Rear Exhaust

Silenced, 77dB(A), rear exhaust set this tool apart from the rest. Features top mounted air regulator, cushion grip and recessed safety lever throttle.

Collet Size	1/4"	Length	6-1/8"
Free Speed	25000 rpm	Weight	1.25 lbs.
Maximum HP	0.30	Air Inlet Thread	1/4"
Rec'd Hose Size	3/8"	Avg. Air Consumption	4 cfm



C-1073-0.125 C-1073-0.250 52225 52227 1/8" Collet 1/4" Collet Collet Nut Wrench (2)

Michigan Pneumatic Model MP-2754-ST

Die Grinder - Rear Exhaust

Featuring top mounted air regulator and recessed safety throttle lever design gives our extended grinder a leg up on the competition. Perfect for those hard to reach areas. Includes same silenced exhaust as all of the Quiet Tools family.

Collet Size1/4"	Length9-7/8"
Free Speed25000 rpm	Weight1.90 lbs.
Maximum HP 0.30	Air Inlet Thread1/4"
Rec'd Hose Size3/8"	Avg. Air Consumption 4 cfm



Michigan Pneumatic Model MP-7252-ST

Angle Die Grinder - Rear Exhaust

Silenced, 77dB(A), rear exhaust set this tool apart from the rest. Features top mounted air regulator, cushion grip and recessed safety lever throttle.

Collet Size	1/4"	Length	6-11/16"
Free Speed	20000 rpm	Weight	1.33 lbs.
Maximum HP	0.30	Air Inlet Thread	1/4"
Rec'd Hose Size	3/8"	Avg. Air Consumption	4 cfm



Michigan Pneumatic Model MP-7255-ST

Angle Die Grinder - Rear Exhaust

115° degree angle grinder features recessed safety lever throttle cushion grip and top mounted air regulator. Silenced, 77dB(A), rear exhaust to reduce tool noise.

Collet Size	1/4"	Length	7-29/32"
Free Speed	20000 rpm	Weight	1.40 lbs.
Maximum HP	0.30	Air Inlet Thread	1/4"
Rec'd Hose Size	3/8"	Avg. Air Consumption	4 cfm

Industrial Die Grinders









RG-383

15015309 Collet Nut SN-12.7 Wrench SN-13 Wrench

RG-38ASLW

G05010K180 Collet Nut SN-12.7 Wrench SN-15 Wrench

RG-38CX

 15015309
 Collet Nut

 SN-12.7
 Wrench

 SN-13
 Wrench



Ideal for the precise, delicate finishing required in handling small points and burrs. Features close tolerance-machined, extremely durable motor components for extended use in industrial applications. **Model RG-383 features aluminum motor housing. Model RG-38ASLW features steel motor housing. Model RG-38CX features composite plastic housing.**

Model No.	Collet Size	Free Speed	Exhaust	Diameter	Length	Weight	Rec'd Hose Size	Air Inlet Thread	Avg. Air Consumption
RG-383 RG-38ASLW RG-38CX	1/4"	22000 rpm	Front	1-1/2"	6-3/4" 6-25/32" 6-3/4"	1.3 lbs. 1.5 lbs. 1.3 lbs.	3/8"	1/4"	17.6 cfm 15.9 cfm 17.6 cfm



$\textbf{Michigan Pneumatic} \quad \textbf{Model MP-70000} \, - \, \textbf{Button Throttle}$

Michigan Pneumatic Model MP-22000 - Button Throttle

Die Grinder - Side Exhaust

High speed die grinders for rapid metal removal or precise finishing. Versatile for driving carbide burrs or mounted points. Rugged, compact and lightweight for easy handling. Built-in regulator. **Parts are interchangeable with ARO 0-series short grinders.**

C-1025-0.125 C-1025-0.250 GG-43802 1/8" Collet 1/4" Collet Collet Nut SN-17.5 Wrench SN-12.7 Wrench

 Collet Size
 1/4"

 Free Speed
 18000 rpm

 Spindle Thread
 3/8"-24

 Maximum HP
 0.55

H

C-1025-0.125 C-1025-0.250

GG-43802

56

1/8" Collet 1/4" Collet Collet Nut SN-17.5 Wrench SN-12.7 Wrench

MP-23000

Model MP-23000 - Lever Throttle

Die Grinder - Side Exhaust

Powerful die grinders designed for continuous service in industrial plants. Ideal for delicate finishing of aluminum, brass and plastic. Parts are interchangeable with ARO 22-series short grinders. Button throttle model also available.

Collet Size1/4" Free Speed18000 rpm	•
	Air Inlet Thread1/4" Avg. Air Consumption15.9 cfm



Die Grinder - Front Exhaust

Michigan Pneumatic Model MP-000-1

Powerful, high speed baby grinder specially designed to drive carbide burrs and rotary files for effective metal removal or delicate finishing. Ideal for production work and cleaning castings in confined areas. Lever throttle permits varying speed for greater versatility. Parts are interchangeable with Ingersoll-Rand 00 grinder.

Collet Size1/4"	Length7-1/2"
Free Speed20000 rpm	Weight1.50 lbs.
Maximum HP 0.7	Air Inlet Thread1/4"
Rec'd Hose Size3/8"	Avg. Air Consumption 15.9 cfm

G-53801 Collet Body G-53802 Collet Nut

dy **G-53850-0.125** 1/8" Collet lut **G-53850-0.250** 1/4" Collet

Rivet Shaver & Routers

Hand-Held Routers







MP-GR2510 25000 rpm (aluminum model available)



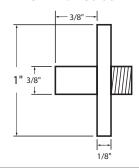
MP-GR1810A 18000 rpm (steel model available)



These hand-held "mini" base routers are ideal for trimming and cutting plastic parts, removing flashing from injection molded parts, wood, aluminum and fiberglass. Lightweight and easily maneuvered in tight areas. Perfect for one hand operation. Model GR-2402 router guide not included. Please order separately.

Model No.	Collet Size	Free Speed	Max. HP	Exhaust	Housing Material	Length	Weight
DG20RTR	1/4"	30000 rpm	0.60	Rear	Steel w/ Plastic Cover	9-13/16"	3.25 lbs.
MP-GR2510 MP-GR2510A MP-GR1810 MP-GR1810A	1/4"	25000 rpm 25000 rpm 18000 rpm 18000 rpm	1.00	Front	Steel Aluminum Steel Aluminum	6-3/4"	3.25 lbs. 2.50 lbs. 3.25 lbs. 2.50 lbs.





Routers - with 6" Base



MP-70000RTR



Model No.	Collet Size	Free Speed	Max. HP	Exhaust	Housing Material	Length	Weight	Base Diameter	Base Collar I.D.	Base Height
MP-70000RTI MP-22000RTI	1 1/4"	18000 rpm	0.55 0.70	Front	Aluminum	6-3/4" 8"	2.75 lbs. 4.25 lbs.	5" 5-3/4"	1.375" 1.750"	4-1/4" 5"

Michigan Pneumatic MP-8009RS

Rivet Shaver Kit

Heavy-duty rivet shaver ideal for precision shaving of rivet heads. Designed so the skirt face is parallel to the cutter face. Spring loaded nose piece and stabilizer enables operator to feed cutter to the rivet faster and more accurately. Includes seven skirts (as shown). Cutter bits sold separately.



Free Speed	16000 rpm
Rec'd Hose Size	3/8"
Length	7-1/2"
Weight	3.1 lbs.
Air Inlet Thread	1/4"
Ava. Air Consumption	4 cfm









SP8929

SP8930 5/8" 3/4"

1/2" 9/16"

See pages 59-61 for grinder accessories.

Industrial Die Grinders







DG20L6

DG10-700-G4 Collet, 1/4" (DG10) DG20-700-G4 Collet, 1/4" (DG20) Michigan Pneumatic

Standard Arbor Die Grinders - Rear Exhaust

DG Series for metal removal and precision die grinding. Features include: Standard and extended arbor models, safety-lock lever throttle, rear exhaust, lower sound level, one-piece collet, collet and threaded spindle models, high power to weight ratio, efficient and longer lasting, and an all steel housing with cushioning sleeve. Uses Ingersoll-Rand "New Generation" die grinder parts.

Model No.	Collet Size	Free Speed	Max. HP	Overall Length	Weight
DG10G4	1/4"	40000 rpm	0.33	6-3/16"	1 lb.
DG20G4 DG20L6	1/4" 3/8"-24 thrd.	30000 rpm 30000 rpm	0.66 0.66	7-3/4" 7-3/4"	2 lbs. 2 lbs.



Collet, 1/4" (EG10) EG20L6

DG10-700-G4 DG20-700-G4 Collet, 1/4" (EG20) **Michigan Pneumatic**

Extended Arbor Die Grinders - Rear Exhaust

EG Series for finishing and polishing applications, metal removal and precision die grinding. Features include: OSHA approved, extended arbor models for greater versatility, safety-lock lever throttle, rear exhaust, lower sound level, one-piece collet, collet and threaded spindle models, unusually high power and speed, and an all steel housing with cushioning sleeve. Uses Ingersoll-Rand "New Generation" die grinder parts.

Model No.	Collet Size	Free Speed	Max. HP	Overall Length	Weight
EG10G4	1/4"	40000 rpm	0.33	9-11/16"	1.5 lbs.
EG20G4	1/4"	30000 rpm	0.66	12-3/4"	2.5 lbs.
EG20L6	3/8"-24 thrd.	30000 rpm	0.66	12-3/4"	2.5 lbs.





C-1023N C-1028-0.250 C-1028-0.375 C-1023A-0.250

Collet Nut Collet Insert, 1/4" Collet Insert, 3/8" Collet Chuck Assembly, 1/4" C-1023A-0.375 Collet Chuck Assembly, 3/8"

G-3327 Wrench G-3858 Wrench

Michigan Pneumatic

Standard Arbor Die Grinders - Front Exhaust

Uses mounted stones, wire brushes or carbide burrs. Ideal for use in foundries, welding and fabrications shops, shipyards, rail car repair and many other industrial facilities.

Model No.	Collet Size	Free Speed	Housing	Overall Length	Weight
MP-9113-14 MP-9113-38 MP-9113A-14 MP-9113A-38	1/4" 3/8" 1/4" 3/8"	25000 rpm	Steel Steel Aluminum Aluminum	6-1/4"	2.25 lbs. 2.25 lbs. 1.50 lbs. 1.50 lbs.

Maximum HP 1.00	
Rec'd Hose Size3/8"	Avg. Air Consumption 11.9 cfm



C-1023N C-1028-0.250 C-1028-0.375

Collet Nut Collet Insert. 1/4" Collet Insert, 3/8" C-1023A-0.250 Collet Chuck Assembly, 1/4" C-1023A-0.375 Collet Chuck Assembly, 3/8"

G-3327 Wrench G-3858 Wrench

Michigan Pneumatic

Extended Arbor Die Grinders - Side Exhaust

Uses mounted stones, wire brushes or carbide burrs. Ideal for use in foundries, welding and fabrications shops, shipyards, rail car repair and many other industrial facilities.

Model No.	Collet Size	Free Speed	Housing	Overall Length	Weight
MP-9113E-14 MP-9113E-38 MP-9113AE-14 MP-9113AE-38	1/4" 3/8" 1/4" 3/8"	25000 rpm	Steel Steel Aluminum Aluminum	11-1/16"	3.30 lbs. 3.30 lbs. 2.63 lbs. 2.63 lbs.

Maximum HP 1.00	Air Inlet Thread1/4" NPT
Rec'd Hose Size3/8"	Avg. Air Consumption11.9 cfm

Collet Adapters & Extensions



Collet Mount Adapters & Extensions

1/4" Collet Mount

Model No.	Hole Dia.	Wheel Width	Wheel Dia.	Screw Dia.	Length
AE-105A	3/8"	1/64" - 9/16"	3"	1"	2-1/2"
AE-106-1A		1/4" - 3/8"	3"	1"	2-1/8"
AE-124A		1/64" - 3/4"	3"	1"	2-5/8"
AE-126A		1/16" - 1/4"	2"	5/8"	2-1/8"
AE-127A		1/16" - 1/4"	3"	1"	2-13/16"

AE-105A AE-106-1A

3/8" Collet Mount

Model No.	Hole Dia.	Wheel Width	Wheel Dia.	Screw Dia.	Length
AE-140A	3/8"	1/64" - 1/4"	3"	1"	2-1/2"
AE-141A	3/8"	1/16" - 3/4"	3"	1"	3"
AE-150A	3/8"	1/2"	3"	1"	2-5/8"
AE-226A	3/8"	1/64" - 1/2"	4"	1-1/4"	2-5/8"
AE-229A-1	1/2"	1/64" - 1/4"	4"	1-1/4"	2-5/8"



AE-124A AE-126A **AE-127A**

3/8" Collet Mount Cone and Plug Wheel

Model No.	Thread	Wheel Dia.	Length
AE-139 AE-148	3/8"-24 5/8"-11	3"	2-5/32" 2-5/32"
AE-206	5/8"-11		2-3/8"



1/4" Collet Mount Cone and Plug Wheel

Model No.	Thread	Wheel Dia.	Length
AE-109	5/8"-11	3"	2-5/32"
AE-123	3/8"-24	3	2-5/32"







Spindle Mount Adapters & Extensions

3/8"-24 Thread Mount

Model No.

AE-107-1

AE-107-2

AE-107-3

AE-118

AE-122

AE-131

AE-176

AE-182

Thread Mount Cone and Plug Wheel

Int. Thread

3/8"-24

1/2"-13

3/8"-24

3/8"-24

3/8"-24

3/8"-24

3/8"-24

3/8"-24

Model No.	Wheel I.D.	Wheel Width	Wheel Dia.	Thread	Length
AE-103A AE-115A AE-125A AE-175A AE-177A	3/8"	1/2" 3/4" 3/4" 1/2" 5/8"	3" 3" 3" 2"	3/8"-24	2-1/2" 2-3/4" 2-5/8" 1-13/16" 1-15/16"

Ext. Thread

5/8"-11

5/8"-11

1/2"-20

3/8"-24

5/8"-11

5/8"-11

3/8"-24

3/8"-24

Wheel Size

3"



AE-103A AE-115A AE-125A

AE-175A AE-177A AE-107-1 AE-107-2

AE-107-3 **AE-118 AE-122 AE-131**



5/8"-11 Thread Mount

Model No.	Int. Thread	Ext. Thread	Wheel Size	Length
AE-211 AE-212	5/8"-11 x 3/4" 5/8"-11 x 3-3/4"	5/8"-11	1-3/16"	4-1/4" 7-1/4"







AE-182

AE-212

Length

2-1/8"

2-1/8"

2-1/8"

2-1/8"

15/16"

2"

13/16"

3-5/16"

Collet Assemblies



Collet Chuck Assemblies

Assemblies for 1/4", 3/8" or 1/2" shank mounted wheels or rotary files. Other collets, collet inserts and collet chuck nuts available.

Model No.	Replaces	Style	Capacity	Collet Nut	Length	Internal Thread
C-1001A	ARO #30489-1	2-piece		C-1001N	1-7/8"	
C-1002A	ARO #30854-3	3-piece	1/4"	C-1002N	2-1/4"	0/011 0.4
	MPT #43801-3	3-piece	1/4"	C-1002N	2-1/4"	3/8"-24
C-1007A	Dresser #849142	2-piece		C-1007N	2-3/16"	
C-1008A	I-R #ROA-390-1/4"			C-1008N	2-1/2"	
C-1009A	B&D #718504		4 / 4 11	C-1009N	1-5/8"	0 (0 0 4
	Rotor #M827-1037	2-piece	1/4"	C-1009N	1-5/8"	3/8"-24
C-1010A	B&D #44014			C-1010N	2-1/2"	
C-1012A	Rockwell #Y-373			C-1012N	1-9/16"	
	Rotor #M1086-1096		4 / 4 !!	C-1012N	1-9/16"	0 (0 !! 0 4
C-1013A	Thor #70480	2-piece	1/4"	C-1013N	1-5/8"	3/8"-24
C-1014A	Thor #58980			C-1014N	2-3/16"	
C-1015A	B&D #718590 3/8" cap.	2-piece	3/8"	C-1015N	2-3/8"	
C-1016A	H.D. Grinders 1/2" cap.	2-piece	1/2"	C-1045N	2-11/16"	
C-1021A	Erickson #A43807	4-piece	1/4"	C-1021N	1-3/4"	3/8"-24
C-1023A-0.250	Erickson #A34464	3-piece	1/4"	C-1023N	1-7/8"	,,,,,,,,,,,,,,,,,,,,,,,,,,,,,,,,,,,,,,,
C-1023A-0.375	Erickson #A34464	3-piece	3/8"	C-1023N	1-7/8"	
C-1024A	All H.D. Grinders	2-piece		C-1010N	2-5/8"	1/2"-13
C-1032A	ARO #41753-3	3-piece	4 / 4 !!	C-1032N	2-1/4"	3/8"-24
C-1034A	Erickson #A48590	4-piece	1/4"	C-1021N	1-3/4"	5/16"-24
C-1035A	Erickson #A16488/Double Angle	3-piece		C-1035N	2-1/16"	3/8"-24
C-1036A	CP #C-069969			C-1036N	3-1/2"	3/8"-24
C-1039A	I-R #ROA-390-1/4"	2-piece	1/4"	C-1039N	3-1/8"	1/2"-13
C-1049A-5/7/9	ARO #30385-1	•		C-1049N	5"/7"/9"	3/8"-24
C-1056A	All H.D. Grinders		1/4"	C-1039N	3-1/8"	1/2"-13
C-1060A	CP #S-0066271Y	2-piece	1/4"	C-1013N	2-3/16"	3/8"-24
C-1070A	B&D #44016		3/8"	C-1070N	2-5/8"	3/8"-24
C-1079A-0.250		0 .	1/4"	C-1079N	0 4 /4 !!	0 (0 0 4
C-1079A-0.375		3-piece	3/8"	C-1079N	2-1/4"	3/8"-24
C-1084A-0.250			1/4"			
C-1084A-0.375		3-piece	3/8"	C-1084N	2-1/2"	3/8"-24
C-1084A-0.500		•	1/2"			
C-1084A-1220-0.250			1/4"			
C-1084A-1220-0.375		3-piece	3/8"	C-1084N	2-1/2"	1/2"-20
C-1084A-1220-0.500		•	1/2"			
C-1104A		0 -:	1/4"	0.11071	3-1/8"	F/01 44
C-1114A		2-piece	3/8"	C-1107N	3"	5/8"-11



C-1001A C-1002A C-1007A C-1008A C-1009A C-1010A C-1012A C-1013A C-1014A C-1015A C-1016A C-1024A C-1032A





Collet Inserts, Nuts & Adapters



Collet Inserts

Replacement collet inserts for collet chuck assemblies.

Model No.	Replaces	Size
C-1025-0.125 C-1025-0.250	ARO #30847; MP #44850	1/8" 1/4"
C-1026-0.250	(not shown)	1/4"
C-1027-0.125 C-1027-0.1875 C-1027-0.250	ARO #31812; B&D #44001; CP #C110299Y; I-R #G120-700; Rotor #1233-1317	1/8" 3/16" 1/4"
C-1028-0.125 C-1028-0.1875 C-1028-0.250 C-1028-0.375	ARO #32968; CP #C119729Y; I-R #G140-700	1/8" 3/16" 1/4" 3/8"
C-1030-0.125 C-1030-0.250	B&D #71852 (not shown)	1/8" 1/4"
C-1033-0.125 C-1033-0.250	ARO #41750	1/8" 1/4"
C-1074-0.125 C-1074-0.250	CP #KF124524-C-138727; Rockwell #92233; UPI #1610 & #551	1/8" 1/4"
C-1093-0.125 C-1093-0.1875 C-1093-0.250	B&D #718524-3/16" & #718525-3/32"; Rockwell #1006647	1/8" 3/16" 1/4"

Replaces

I-R #308-699; CP #KF-124525

B&D #718519; Master #550-35

I-R #G140-699; ATS #C-1023N

Gardner-Denver #10549-525354

ARO #44129; CP #C-122770;



Model No.

C-1005N

C-1009N

C-1023N

C-1062N

C-1091N

TP10742

Collet chuck nuts are available for all collet chucks.





C-1005N C-1009N





C-1023N C-1062N





C-1091N TP10742

Collet Adapters

These adapters permit the use of various mounted wheels or burrs without changing collet chucks. All adapters are made with a shoulder to aid in removal with a minimum of inconvenience.

Dotco #2058

Nitto Kohki MAS-20B

Model No.	Replaces
C-1040-0.0937	1/4" to 3/32"
C-1040-0.1562	1/4" to 5/32"
C-1040-0.125	1/4" to 1/8"
C-1040-0.1875	1/4" to 3/16"
C-1042	3/8" to 1/4"
C-1043	1/2" to 3/8"
C-1044	1/2" to 1/4"
C-1048	3/8" to 5/16"





C-1040



C-1042



Extended Arbor Grinders



Nippon Pneumatic

Straight Collet Grinders

Lightweight aluminum grinder with narrow housing allows operator access to difficult areas. Ideal for one hand operation. Integrated safety throttle mechanism assures operator safety. Not equipped with wheel guard.

6mm collet grinders also available.

15003420 **Collet Nut** 15003430 Collet Washer

15003410 6mm Collet Body (3/8"-16) 15003540 1/4" Collet Body (3/8"-16) Open End Wrench **SN-17 TSP-28** Spanner Wrench





Model No.	Collet Size	Free Speed	Spindle Thread	Throttle Style	Maximum HP	Length	Weight	Rec'd Hose Size	Air Inlet Thread	Avg. Air Consumption
NHG-65K-20 NHG-65KLW-20 NHG-65LK-20 NHG-65LKLW-20	1/4"	18000 rpm	3/8"-16	Safety Roll Safety Lever Safety Roll Safety Lever	1.0	12-3/16" 13-5/16" 20-1/16" 21-3/16"	2.9 lbs. 2.9 lbs. 3.5 lbs. 3.5 lbs.	3/8"	1/4"	19.4 cfm

Nippon Pneumatic

Straight Wheel Grinders

Ideal for boiler tube applications and grinding or deburring deep, intricate castings. Light, aluminum housing and safety throttle allows for safe, maneuverable grinding. Removes metal fast. NHG-65D Series equipped

with wheel guard. Wheel not included.







NHG-65LAULW

Model No.	Wheel Capacity	Free Speed	Spindle Thread	Throttle Style	Maximum HP	Length	Weight	Rec'd Hose Size	Air Inlet Thread	Avg. Air Consumption
NHG-65D NHG-65DLW NHG-65LD NHG-65LDLW	2-1/2" x 1/2" x 3/8"	14600 rpm	3/8"-16	Safety Roll Safety Lever Safety Roll Safety Lever	1.0	12-3/16" 13-5/16" 20-1/16" 21-3/16"	2.9 lbs. 2.9 lbs. 3.5 lbs. 3.5 lbs.	3/8"	1/4"	19.4 cfm
NHG-65ALW NHG-65LAULW	2" x 1/2" x 3/8"	18000 rpm	3/8"-16 3/8"-24	Safety Lever	1.0	11-21/32" 19-17/32"	2.4 lbs. 3.1 lbs.	3/8"	1/4"	19.4 cfm

Wheel Grinders & Belt Attachments

Michigan Pneumatic Models MP-1012-CWHL, MP-1012 and MP-1012-BGA12/MP-1012-BGA21

Straight and Cone Wheel Grinders



The MP-1012-CWHL is a small, lightweight, easy to handle grinder. Designed for production grinding of small concave surfaces, especially in close quarters. Ideally used for rotary file burring and for small cone wheel grinding. 1/4" collets available.

The MP-1012 is specially designed for radial wheel grinding projects where lightweight and small size are important. Desirable tool for production grinding of small concave surfaces, deep crevices and pockets. 1/4" collets available.

MP-1012-BGA12 or MP-1012-BGA21 grinder with the Port-A-Belt attachment effectively reduces production costs. The Port-A-Belt conforms to convex or concave surfaces and irregular shapes, which results in more uniform contours. Cool running and greater surface contact allows for a finer finish. Extra belts available. Two models available. See chart below.

Specifications	MP-1012-CWHL	MP-1012	MP-1012-BGA Series
Capacity	Cone Wheel	3" x 1/2" (flat wheel)	12" x 1" (belt)
Free Speed	12000 rpm	12000 rpm	12000 rpm
Spindle Thread	3/8"-24	3/8"-24	3/8"-24
Maximum HP	1.00	1.00	1.00
Length	11-1/2"	11-1/2"	14"
Weight	3.8 lbs.	4.4 lbs.	5.7 lbs.
Air Inlet Thread	1/4"	1/4"	1/4"
Avg. Air Consumption	20 cfm	20 cfm	20 cfm

Port-A-Belt Grinding Attachments

Contact Wheel (idler)



BGA12 and BGA24 Series



Contact Wheel (spindle)

BGA21 and BGA42 Series

Ideal for sanding concave or convex surfaces. Available with rubber contact wheel on spindle or on idler. Please specify tool model number or mounting clamp bore diameter.

Accessory for MPT Tool Model	Order Attachment Part No.	Idler Contact Wheel Dia.	Contact Wheel Part No.	Belt Size L x W	Rec'd Speed
MP-79000	BGA12-1.250	2"	B8661	12" x 1"	18000 rpm
MP-1012	BGA12-1.560	2"	B8661	12" x 1"	12000 rpm
NHG-150	BGA24-2.250	4"	G8629	20" x 2"	6000 rpm

Extra Belts & Contact Wheels

B8661	Contact Whee
G8629	Contact Whee
B8459	Contact Whee
G8440	Contact Whee

Part No.	Belt Size L x W	Grit
60145 60146 60147	12" x 1"	80 100 120
60608A 60609A 60610A	20" x 2"	80 100 120

Accessory for MPT Tool Model	Order Attachment Part No.	Spindle Contact Wheel Dia.	Contact Wheel Part No.	Belt Size L x W	Rec'd Speed
MP-79000	BGA21-1.250	2"	B8459	12" x 1"	18000 rpm
MP-1012	BGA21-1.560	2"	B8459	12" x 1"	12000 rpm
NHG-150	BGA42-2.250	4"	G8440	20" x 2"	6000 rpm

Wheel Grinders - Industrial





Michigan Pneumatic Model MP-79000B - Button Throttle Model MP-79000L - Lever Throttle

2" Straight Grinder - with Guard

Powerful, lightweight grinder designed to ensure easy handling. Ideal for grinding small radius concave surfaces and grinding in confined spaces. Built-in speed regulator is standard. 1/4" collets and belt grinding attachments available. Parts are interchangeable with the ARO 22-Series 2" grinder.

Wheel Capacity 2" x 1/2"	Length12"
Free Speed18000 rpm	Weight3.25 lbs.
Spindle Thread 3/8"-24	Air Inlet Thread1/4"
Maximum HP 0.7	Avg. Air Consumption15.9 cfm

户




Wheel not included

Michigan Pneumatic Model MP-9113A-EW

3" Straight Grinder - with Guard

Designed for casting cleanup, smoothing welds and burr removal in fabrication shops and shipyards. Features a lightweight aluminum body and side exhaust.

Wheel Capacity3" x 1/2"	Length13-1/2"
Free Speed18000 rpm	Weight3.00 lbs.
Spindle Thread 3/8"-24	Air Inlet Thread1/4"
Maximum HP 1.00	Avg. Air Consumption 11.9 cfm



Michigan Pneumatic Model MP-9115-EW

3" Straight Grinder - with Guard

Ideal for use in shipyards, refineries and fabrication shops. Features safety lever throttle, side exhaust and steel housing.



Wheel not included

Wheel Capacity 3" x 1/2"	Length13-1/2"
Free Speed18000 rpm	Weight4.00 lbs.
Spindle Thread 3/8"-24	Air Inlet Thread1/4"
Maximum HP 1.00	Avg. Air Consumption 11.9 cfm

Michigan Pneumatic Model MP-2511

Cone Wheel Grinder

Designed for production grinding of small concave surfaces, especially in close quarters. Ideally used for rotary file burring and for small cone wheel grinding.



Cone Wheel not included

Wheel Capacity Cone Wheel	Length18"
Speed12000 rpm	Weight6.75 lbs.
Spindle Thread 5/8"-11	Air Inlet Thread1/2"
Maximum HP 1.50	Avg. Air Consumption32 cfm

Michigan Pneumatic Model MP-2 5" Straight Grinder - with Guard

Best suited for cleaning castings, removing fins, grinding welds, and buffing sheet metal. Designed to be light and sturdy for effective metal removal. Built-in lubricator and automatic governor provide lifelong dependability.



Wheel not included

Wheel Capacity 5" x 3/4"	Length17"
Free Speed7500 rpm	Weight7.25 lbs.
Spindle Thread 1/2"-13	Air Inlet Thread3/8"
Maximum HP 1.50	Avg. Air Consumption 32 cfm

Straight Wheel Grinders - Industrial





Nippon Pneumatic Model NHG-100ALW - Safety Lever Throttle Model NHG-100A - Safety Roll Throttle

4" Straight Grinder - with Guard

High speed straight grinder designed for continuous duty production work in grinding, wire brushing and polishing. Powerful, with a quick acting throttle to provide balanced, easy handling for efficient metal removal. For all industrial applications in foundries and shipyards.

Wheel Capacity4" x 5/8"	Length15-1/2"
Free Speed9500 rpm	Weight5.25 lbs.
Spindle Thread 1/2"-13	Air Inlet Thread3/8"
Maximum HP 1.00	Avg. Air Consumption 23 cfm



Nippon Pneumatic Model NHG-125LW - Safety Lever Throttle Model NHG-125 - Safety Roll Throttle

5" Straight Grinder - with Guard

Best suited for cleaning castings, removing fins, grinding welds, and buffing sheet metal. Designed to be light and sturdy for effective metal removal. Built-in lubricator and automatic governor provide lifelong dependability.

Wł	eel Capacity	5" x 3/4"	Length	17-13/16"
Fre	e Speed	7500 rpm	Weight	7.0 lbs.
Sp	indle Thread	1/2"-12	Air Inlet Thread	3/8"
Ma	ximum HP	1.10	Avg. Air Consumption	32 cfm





Nippon Pneumatic Model NHG-150LW - Safety Lever Throttle Model NHG-150 - Safety Roll Throttle

6" Straight Grinder - with Guard

Powerful grinders for use with resinoid wheels. Designed to be lightweight for easier handling, and powerful for the heaviest work. Speed regulator provides constant speed according to wheel diameter. Perfect for all industrial applications.

Wheel Capacity 6" x 1"	Length 17-1/4"
Free Speed6200 rpm	Weight9.5 lbs.
Spindle Thread 5/8"-11	Air Inlet Thread3/8"
Maximum HP 2.00	Avg. Air Consumption 39 cfm



Wheel not included

Michigan Pneumatic Model MP-5666HS

6" Straight Grinder - with Guard

Heavy-duty grinder for cleaning castings, smoothing, finishing, snagging welds, removing scale, rust and weld splatter. Used for a variety of applications in fabrication shops, refineries, foundries, shipyards and steel mills. Features a high force, corrosion resistant governor to retain optimum grinding efficiency. **Model MP-5648HS 4500 rpm, 8" horizontal grinder also available.**

Speed6000 rpm	Length20-1/8"
Wheel Capacity 6" x 1"	Weight10.5 lbs.
Spindle Thread 5/8"-11	Air Inlet Thread1/2"
Maximum HP 3.00	Avg. Air Consumption 45 cfm



Michigan Pneumatic Model MP-6648HS

8" Straight Grinder - with Guard

Heavy-duty grinder for cleaning castings, smoothing, finishing, snagging welds, removing scale, rust and weld splatter. Used for a variety of applications in fabrication shops, refineries, foundries, shipyards and steel mills. Features an aircraft grade aluminum housing. **Model MP-6666HS 6000 rpm, 6" horizontal grinder also available.**

•	Length20-7/8" Weight12.5 lbs.
Spindle Thread 5/8"-11	Air Inlet Thread1/2"
Maximum HP 4.00	Avg. Air Consumption50 cfm



Wheel not included

Right Angle Grinders





Wheel not included

Michigan Pneumatic Model MP-250L-ST

4" Angle Grinder - with Guard

Rugged, lightweight angle grinder for many applications. Removes rust and paint fast. Great for dressing up welds and grinding complex shapes. Features safety lever throttle and governor. Uses 4" x 5/8" hole, type 27, depressed center grinding wheels.

Free Speed12000 rpm Spindle Thread3/8"-24	Length
Maximum HP 1.00	Avg. Air Consumption10 cfm



Michigan Pneumatic Model MP-1FB

4" Angle Grinder - with Guard

Small, rugged, versatile angle grinder will do a multitude of jobs with minimum operator fatigue. Heavy enough to remain stable, yet light enough to be maneuvered easily around complex shapes. 1/4" collets available for collet grinding. Features safety lever throttle.

Capacity	4" Length	9"
Free Speed12700	rpm Weight	3.5 lbs.
Spindle Thread 3/8	3"-24 Air Inlet Thread	1/4"
Maximum HP	1.00 Avg. Air Consumptio	n 24 cfm



Wheel not included

Michigan Pneumatic Model MP-3040

4" Angle Grinder - with Guard

Ideal for industrial applications including welding shops, foundries, fabrication plants, steel mills and shipyards. Model MP-3040A with aluminum housing and MP-3040-E4 extended angle grinder also available.

Capacity4"	Length8"
• •	<u> </u>
Spindle Thread	Air Inlet Thread1/4"
Maximum HP1.00	Avg. Air Consumption11.9 cfm



Wheel not included

Michigan Pneumatic Model MP-3040-E4

4" Angle Grinder - with Guard

Rugged 1HP motor angle grinder designed for cleaning, deburring, smoothing and blending. Ideal for foundries, shipyards and fabrication shops. Features adjustable side exhaust. Model MP-3040A-E4 with aluminum motor housing available.

	Length10" Weight3.5 lbs.
Spindle Thread3/8"-24	Air Inlet Thread1/4"
Maximum HP 1.00	Avg. Air Consumption 11.9 cfm



Michigan Pneumatic Model MP-314

4" Angle Grinder - with Guard

Features a floating rotor design extending the operational life of the tool by reducing wear on critical components. Compact, adjustable angle head is ideal for close quarter applications.

Capacity	4"	Length	10"
Free Speed	13500 rpm	Weight	2.9 lbs.
Spindle Thread	3/8"-24	Air Inlet Thread	1/4"
Maximum HP	1.00	Avg. Air Consumption	12 cfm

Wheel not included

Right Angle Grinders





Michigan Pneumatic Model MP-250L-ST58

5" Angle Grinder - with Guard

Durable, right angle grinder used for grinding, deburring and blending. Rugged, lightweight angle grinder for many applications. Removes rust and paint fast. Great for dressing up welds and grinding complex shapes. Features safety lever throttle and governor. Equipped with 5" guard and dead handle.

Capacity5	Length9"
Free Speed12000 rpm	Weight4.5 lbs.
Spindle Thread 5/8"-11	Air Inlet Thread1/4"
Maximum HP 1.00	Avg. Air Consumption10 cfm



Michigan Pneumatic Model MP-1954PS-ST

5" Angle Grinder - with Guard

Features rear exhaust. Lightweight, heavy-duty angle grinder with adjustable swivel guard and reduced vibration dead handle. Change abrasives easier using the integrated spindle lock mechanism. Equipped with 5" guard and dead handle.

Length
Avg. Air Consumption 4 cfm
١

Wheel not included

Michigan Pneumatic Model MP-11650

5" Angle Grinder - with Guard

Features adjustable side exhaust. All steel housing with safety lever throttle. Used for grinding, deburring and blending. Features a wick-type lubrication system and spiral beveled gears. Model MP-11650A with aluminum motor housing available. Equipped with 5" guard and dead handle.

Capacity5"	Length		7-1/2"
Free Speed11000 rpm	Weight		5 lbs.
Spindle Thread 5/8"-11	Air Inlet T	hread	1/4"
Maximum HP1.00	Avg. Air C	onsumption	11.9 cfm



Nippon Pneumatic Model NAG-11A-U5

5" Angle Grinder - with Guard

Features rear exhaust. Change abrasive in seconds. No more fumbling with multiple wrenches. Simply depress the spindle locking mechanism on top of the housing and remove the abrasive product. Features a left or right hand dead handle, two-step safety lever throttle, and a composite plastic handle. Equipped with 5" guard and dead handle.

Capacity5"	Length9-7/8"
Free Speed12000 rpm	Weight4.5 lbs.
Spindle Thread 5/8"-11	Air Inlet Thread3/8"
Maximum HP 0.87	Avg. Air Consumption 28 cfm



Nippon Pneumatic Model NAG-70ALW

7" Angle Grinder - with Guard

Features side exhaust. Heavy-duty grinder designed for continuous service. Lever type throttle allows operator to run full speed for metal removal or throttle down for delicate work. Equipped with 7" guard and dead handle. Model NAG-70ALWSS with 5/8"-11 threaded spindle also available, allowing for the use of type 27 threaded hubs.

Capacity7"	Length 11-1/32"
Free Speed7600 rpm	Weight6.8 lbs.
Spindle Thread 5/8"-11	Air Inlet Thread3/8"
Maximum HP 1.30	Avg. Air Consumption 42 cfm



Right Angle Grinders & Sanders





MP-717-ST

Quality beveled gears, ball bearing construction and powerful **1HP motor** offer unmatched performance for the toughest sanding/grinding jobs. Lightweight aluminum housing to reduce operator fatigue. **Grinding wheel not included.**

Model No.	Capacity	Free Speed	Spindle Thread	Height	Length	Weight	Air Inlet Thread	Avg. Air Consumption
MP-6166-ST MP-3765-ST MP-717-ST	7"	2500 rpm 4500 rpm 6000 rpm	5/8"-11	4" 4" 4-1/4"	12" 12-3/4" 13-1/2"	4.40 lbs. 4.75 lbs. 8.00 lbs.	1/4" 1/4" 3/8"	6 cfm 9 cfm 9 cfm



Michigan Pneumatic Model MP-2FA

Angle Grinder - with Guard

Rugged, unusually powerful, heavy-duty tool for steady production grinding. Maintains cutting speed under load. Removes metal fast with less operator effort. Available with cup wheel or wire brush for grinding, or rubber pad for sanding. Model MP-2FA-ROLL with roll type throttle available.

Capacity7"	Length12-5/8"
Free Speed 7100 rpm	Weight9 lbs.
	Air Inlet Thread3/8"
Maximum HP1.50	Avg. Air Consumption42 cfm



Michigan Pneumatic Model MP-2FW

Angle Grinder - with Guard

Powerful heavy-duty grinder designed to withstand the continuous service encountered in plants. Lever type throttle allows operator to throttle down for delicate work or run full speed for maximum metal removal. Equipped with a lever throttle. Available with wire brush. Model MP-2FW-ROLL with roll type throttle available. Optional cup guard also available.

Capacity9"	Length12-5/8"
Free Speed5500 rpm	Weight9.5 lbs.
Spindle Thread 5/8"-11	Air Inlet Thread3/8"
Maximum HP 1.50	Avg. Air Consumption 42 cfm

Specialty Grinders/Sanders







Quality beveled gears, ball bearing construction and powerful **1HP motor** offer unmatched performance for the toughest sanding/grinding jobs. Lightweight aluminum housing to reduce operator fatigue. **Wheel not included.**

Model No.	Capacity	Free Speed	Spindle Thread	Height	Length	Weight	Air Inlet Thread	Avg. Air Consumption
MP-1165-WATER MP-3760-WATER MP-7170-WATER	5" 7" 7"	11000 rpm 4500 rpm 6000 rpm	5/8"-11	4-1/4" 4" 4-1/4"	7-1/2" 12-3/4" 13-1/2"	4.25 lbs. 5.50 lbs. 8.75 lbs.	1/4"	11.9 cfm 9.0 cfm 9.0 cfm



Michigan Pneumatic Model MP-2FA-WATER

Extra Heavy-Duty Water Feed Sander/Grinder

Heavy-duty grinder designed for continuous service. Lever type throttle allows operator to run full speed for metal removal or throttle down for delicate work. Equipped with dead handle 7" guard and 6 ft. hose with standard water faucet connector. Available with cup wheel or wire brush for grinding, or rubber pad for sanding.

Capacity7"	Length12-5/8"
	Weight10.25 lbs.
Spindle Thread 5/8"-11	Air Inlet Thread3/8"
Maximum HP 1.50	Avg. Air Consumption 42 cfm



Michigan Pneumatic Model MP-2FW-WATER

Extra Heavy-Duty Water Feed Sander/Grinder

Rugged, unusually powerful, heavy-duty tool for steady production grinding.

Maintains cutting speed under load. Removes metal fast with less operator effort.

Equipped with dead handle, 9" guard and 6 ft. hose with standard water faucet connector. Available with cup wheel or wire brush for grinding, or rubber pad for sanding. Model MP-2FWRT-WATER with roll type throttle available.

Capacity	9"	Length12-5/8"
Free Speed	.5500 rpm	Weight10.75 lbs.
Spindle Thread	5/8"-11	Air Inlet Thread3/8"
Maximum HP	1.50	Avg. Air Consumption 42 cfm

Vertical Grinders



Michigan Pneumatic Model MP-5666VSC

Vertical Grinder - with Cup Wheel Guard

Features a high force, corrosion resistant governor to retain optimum grinding efficiency and hardened steel motor parts. Provides heavy-duty grinding for smoothing; finishing, removing scale, rust and weld splatter; cleaning castings and masonry work. Ideal for a variety of applications in fabrication shops, refineries, shipyards, steel mills and construction sites.

MP-5646VSC 4500 rpm, 6" cup wheel grinder also available.



Wheel not included

Capacity6" Cup Wheel	Height7-3/4"
Free Speed 6000 rpm	Weight10.25 lbs.
Spindle Thread5/8"-11	Rec'd Hose Size1/2"
Maximum HP3.00	Air Inlet Thread1/2"

Michigan Pneumatic Model MP-6666VSC

Vertical Grinder - with Cup Wheel Guard

Ideal for fabrication shops, refineries, shipyards, steel mills and construction sites. Features a high force, corrosion resistant governor to retain optimum grinding efficiency and hardened steel motor parts. Provides heavy-duty grinding for smoothing; finishing, removing scale, rust and weld splatter; cleaning castings and masonry work. MP-6646VSC 4500 rpm, 6" cup wheel grinder also available.



Wheel not included

Capacity6" Cup Wheel	Height8-5/16"
Free Speed 6000 rpm	Weight11.0 lbs.
Spindle Thread5/8"-11	Rec'd Hose Size1/2"
Maximum HP4.00	Air Inlet Thread1/2"

Michigan Pneumatic Model MP-5667VS

Vertical Grinder - with Guard

Features include hardened steel motor parts and a high force, corrosion resistant governor to retain optimum grinding efficiency. Ideal for heavy-duty grinding for smoothing; finishing, removing scale, rust and weld splatter; cleaning castings and masonry work. Applications include fabrication shops, refineries, shipyards, steel mills and construction sites.



Wheel not included

Spindle Thread5/8"-11	Height
-----------------------	--------

Michigan Pneumatic Model MP-6669VS

Vertical Grinder - with Guard

Features a high force, corrosion resistant governor to retain optimum grinding efficiency and hardened steel motor parts. Provides heavy-duty grinding for smoothing; finishing, removing scale, rust and weld splatter; cleaning castings and masonry work. Ideal for a variety of applications in fabrication shops, refineries, shipyards, steel mills and construction sites.

MP-6667VS 7" vertical grinder also available.



Wheel not included

Capacity	9"	Height	8-3/16"
Free Speed 600	00 rpm	Weight	.10.90 lbs.
Spindle Thread5	5/8"-11	Rec'd Hose Size	1/2"
Maximum HP	4.00	Air Inlet Thread	1/2"

Vertical Grinders

Michigan Pneumatic Model MP-5669VS

Vertical Grinder - with Guard

Features include hardened steel motor parts and a high force, corrosion resistant governor to retain optimum grinding efficiency. Ideal for heavy-duty grinding for smoothing; finishing, removing scale, rust and weld splatter; cleaning castings and masonry work. Applications include fabrication shops, refineries, shipyards, steel mills and construction sites.



Wheel not included

Capacity9"	Height7-5/8"
Free Speed 6000 rpm	Weight10.25 lbs.
Spindle Thread5/8"-11	Rec'd Hose Size1/2"
Maximum HP3.00	Air Inlet Thread1/2"

Michigan Pneumatic Model MP-B3199C-45

Vertical Grinder - with Cup Wheel Guard

Heavy-duty surface grinder designed for continuous production sanding and grinding in industrial plants. Will handle a large variety of surface grinding applications. Ideal for smoothing flat surfaces and cutting down high spots. Lightweight and easy to handle. Parts are interchangeable with the CP Model 319 grinder. Features safety lever throttle.



Wheel not included

Capacity6" Cup Wheel	Height7-3/8"
Free Speed 4500 rpm	Weight8.5 lbs.
Spindle Thread5/8"-11	Rec'd Hose Size1/2"
Maximum HP2.00	Air Inlet Thread1/2"

Michigan Pneumatic Model MP-B6001M-45

Vertical Grinder - with Cup Wheel Guard

Vertical grinder designed for tough, extra-duty grinding jobs. Outstanding for general clean-up of all size castings, removal of scale, rust or paint by wire brushing and grinding butt welds. Provides maximum power under the worst operating conditions. Lightweight alloy housing allows for easy control and handling. 6" cup wheel guard with butterfly throttle is standard. Optional 9" wheel guard available. Parts are interchangeable with the Master and B&D 601 grinders.



Wheel not included

Capacity6" Cup Wheel Free Speed4500 rpm	Height8" Weight12 lbs.
Spindle Thread5/8"-11	Rec'd Hose Size1/2"
Maximum HP3.00	Air Inlet Thread1/2"

Michigan Pneumatic Model MP-B3199CLW-6

Vertical Grinder - with Guard

Best suited for grinding and sanding flat surfaces. Ideal for sheet metal finishing, cleaning and grinding castings, and smoothing welds. Perfect for cup wheel grinding, cup wire brushing and disc sanding. Designed for heavy-duty use. Parts are interchangeable with the CP Model 319 grinder. Features safety lever throttle.



Wheel not included

Capacity7"	Height7-3/8"
Free Speed 6000 rpm	Weight8.5 lbs.
Spindle Thread5/8"-11	Rec'd Hose Size1/2"
Maximum HP2.00	Air Inlet Thread1/2"

Grinder & Sander Accessories



Spiralcool Air-Cooled Backing Pads

Spiralcool air cooled pads feature reduced loading and increased disc life. Ideal for all sanding operations on metal, fiberglass and plastics. Flexible or medium grade recommended for contour work and rigid for straight edge work. Fits any sander or grinder with 5/8"-11 thread.

F			
Flexible	Size		
F400-R	R400-R	H400-R	4"
F500-R	R500-R	H500-R	5"
F600-R	R600-R	H600-R	6"
F700-R R700-R		H700-R	7"
F800-R	R800-R	H800-R	8"
F900-R	9"		



Sav-A-Disc Backing Plate

Unique rib design prevents the abrasive disc from loading when grinding results in more than 3 times normal disc wear. Includes 7" and 9" plates.

- Cuts faster
- Results in cool grinding
- Reduces worker fatigue
- Increases disc life
- Patented free wheeling hub
- 5/8"-11 arbor



BP-1 Set

Twist Knotted Cup Brushes

Well suited for use on portable equipment for cleaning and removing rust, scale and paint on flat and contoured surfaces.

Flat knot type wire wheels available.



Part		Wire	Arbor	Trim	Max.			
No.	Dia.	Size	Hole	Length	RPM			
Single R	Single Row, Twist Tuft Cup Brushes							
03407	4"	.020"		1-3/8"	9000			
03409	6"	.020"	5/8"-11	1-3/4"	6600			
03410	6"	.035"		1-3/4"	6600			
Double Row, Twist Tuft Cup Brushes								
03411	6"	.020"	5/8"-11	1-3/4"	6600			
03412	0	.035"	5/6 -11	1-3/4	6600			

Grinding Wheels

with Depressed Center

MPT abrasive grinding wheels are reinforced with fiberglass to ensure safe operation and long life. In use, natural pores are created as the special resinoid fillers are melted by grinding heat, constantly renewing high cutting efficiency.



+	D	
	J	
	H	
<u> </u>	\$\frac{101}{1F}	<i></i> ↓ ·
1	K r≥2.5	

Crimped Wire Cup Brushes

Hard working cups with solid ring construction designed for safer brushing action. Very popular in auto body shops for removal of

paint and plastic body filler.



Part		Wire	Arbor	Trim	Max.
No.	Dia.	Size	Hole	Length	RPM
09551	4"			1-1/8"	9000
09552	5"	.020"	5/8"-11	1-1/2"	8000
09553	6"			1-1/2"	6600

Type 27 Depressed Center Wheel with Through Hole

Part No.	Diameter "D"	Thick "U"	Hole "H"	RPM
T27-41858	4"	1/8"	5/8"	13500
T27-41458	4"	1/4"	5/8"	13500
T27-71878	7"	1/8"	7/8"	8500
T27-71478	7"	1/4"	7/8"	8500
T27-91878	9"	1/8"	7/8"	6500
T27-91478	9"	1/4"	7/8"	6500

Type 27 Depressed Center Wheel with 5/8"-11 Threaded Hub

Part No.	Diameter "D"	Thick "U"	Hole "H"	RPM
20163 20173 20086 20096	4-1/2" 5" 7" 9"	1/4"	5/8"-11	13300 12200 8500 6500

Standard tufts are twisted 2/3 of their length. Satisfactory for the **Twist Knot Flat Wire Wheels** majority of applications where severe cleaning action is required. Stainless wheels available.



Part No.	Dia.	Wire Size	Arbor Hole	Trim Length	Max. RPM
03377 03378 03386	3" 4" 6"	.014" .014" .020"	3/8" 1/2" 5/8"-1/2"	11/16" 7/8" 1-7/16"	20000 20000 9000
03426 03430 03460	4"	.014" .014" .020"	5/8"-11 1/2"-13 5/8"-11	7/8"	20000

Grinder & Sander Accessories



JET Bench Grinders





Designed and manufactured for continuous industrial service. All models feature pre-lubricated and enclosed ball bearings, cast iron wheel guards and dust vents. All models also include adjustable one-piece spark guards, large eye shields and tool rests. OSHA approved.

Model No.	Dimensions	Wheel Size	Motor	Speed	Weight
JBG-6A	18" x 10-1/2" x 8-1/2"	6" x 3/4" x 1/2"	1/2 HP	3450 rpm	32 lbs.
JBG-8A	19" x 12-1/2" x 10"	8" x 1" x 5/8"	1 HP	3450 rpm	54 lbs.
JBG-10A	24-1/2" x 12-1/4" x 13"	10" x 1" x 1"	1-1/2 HP	1725 rpm	110 lbs.

Abrasive Belts - Aluminum Oxide



Size	Grit	Part No.
	40	61122
	60	61124
3/8" x 13"	80	61125
	100	61126
	120	61127

Size	Grit	Part No.
	40	60129
	60	60131
3/4" x 20-1/2"	80	60132
	100	60133
	120	60134
	60	TP04084-0
1-3/16" x 21"	80	TP04085-0
	100	TP04086-0

Additional sizes, grit and material belts available.

Cones, Plugs & Cup Wheels

Type 16 Plug

Part No.	Dia A	Length B	Hole C	RPM
25005 25006	2"	3"	3/8"-24 5/8"-11	18100

Length

В

3"

Hole

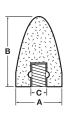
С

3/8"-24

5/8"-11

RPM

18100





Type 18 Plug

Type 17 Plug

Part No.

25105

25106

Dia

Α

2"

Part No.	Dia A	Length B	Hole C	RPM
25205 25206	2"	3"	3/8"-24 5/8"-11	18100



Type 18R Plug

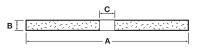
	Dia	Length	Hole	
Part No.	Α	В	С	RPM
25305 25306	2"	3"	3/8"-24 5/8"-11	18100

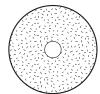


Type 11 Cup Wheel

Part No.	Dia A	Length B	Hole C	RPM
26010 26020	5" 6"	2"	5/8"-11	7250 6050

Grinding & Cut-Off Wheels





Grinding Type 1 Flat - with Through Hole

Part No.	Diameter A	Thick B	Hole C	RPM
T1-21238	2"	1/2"	3/8"	25000
T1-2121238	2-1/2"	1/2"	3/8"	22000
T1-45812	4"	5/8"	1/2"	11000
T1-53412	5"	3/4"	1/2"	9000
T1-6158	6"	1"	5/8"	6500
T1-8158	8"	1"	5/8"	7000

Cut-Off - with Through Hole

Part No.	Diameter A	Thick B	Hole C	RPM
F41638		1/16"	3/8"	
F41838	4"	1/8"	3/8"	19000
F41438	4	1/4"	3/8"	19000
F41858		1/8"	5/8"	

Rotary Cutters & Panel Saws







Michigan Pneumatic Model MP-210-CUT

Utility Cut-Off Tool

Very versatile tool features a metal guard and an OSHA approved safety lever throttle. Cuts through bolts, shackles and steel rods up to 3/4" diameter. Rips through sheet metal with ease. Ideal for auto body and muffler repairs.

122060 Package of 6 Replacement Wheels

Capacity3"	Weight1.75 lbs.
Free Speed20000 rpm	Air Inlet Thread1/4"
Length 7-3/4"	Avg. Air Consumption 5 cfm





Michigan Pneumatic Model MP-3801A-F

Utility Cut-Off Tool

Heavy-duty shear and grinder in one. Cuts through muffler clamps, hangers, sheet metal and steel rods up to 3/4" thick with ease. Great for auto body repairs. **IMPORT MODEL MP-3801-ST available.**

122060 Package of 6 Replacement Wheels

	Weight1.75 lbs. Air Inlet Thread1/4"
Length7"	Avg. Air Consumption 5 cfm



Diabrade Model 80-4HD

4" Heavy-Duty Fiberglass Trimmer

Compact, precision saw for the glass-reinforced plastic industry. Fast, powerful cutting with effective dust extraction. Exhaust air is directed away from the operator.

72C4B4 Continuous Rim Blade 72S4B4 Side Spoke Blade 72G4B4 Slotted Blade

Blade Diameter4"	Length11"
Depth of Cut29/32"	Weight4.5 lbs.
Free Speed12000 rpm	Air Inlet Thread1/4"
Maximum HP 1.00	Avg. Air Consumption 24 cfm



Diabrade Model 80-5HD

5" Heavy-Duty Fiberglass Trimmer

Ideal saw for the glass-reinforced plastic industry. Dust extraction cowl directs exhaust away from the operator.

72C5B4 Continuous Rim Blade 72S5B4 Side Spoke Blade 72G5B4 Slotted Blade

Blade Diameter5" Depth of Cut1-13/32"	•
Free Speed12000 rpm	Air Inlet Thread1/4"
Maximum HP 1.00	Avg. Air Consumption 24 cfm



Diabrade Model 80-7HD15

7" Heavy-Duty Fiberglass Trimmer

Heavy duty trimmer designed for the glass-reinforced plastic industry. Powerful 1.5HP motor allows for fast precision cutting. Dust extraction cowl directs exhaust away from the operator.

72GS7B868 Gulleted Side Spoke Blade

Blade Diameter	7"	Length	13-3/4"
Depth of Cut	2"	Weight	11.75 lbs.
Free Speed	7100 rpm	Air Inlet Thread	3/8"
Maximum HP	1.50	Avg. Air Consumption	42 cfm

Circular Saw & Rotary Cutters







Blade not included.

Michigan Pneumatic Model MP-SG0826

Circular Saw

General purpose saw featuring a swiveling saw rest for angled cuts.

Blade Diameter	7-1/4"	Length	11-1/2"
Max. Depth of Cut	2-23/64"	Weight	10.5 lbs.
Free Speed	4500 rpm	Air Inlet Thread	1/4"
Maximum HP	1.50	Avg. Air Consumption	8 cfm

NPK



Wheel not included

Nippon Pneumatic Model DAC-11

Rotary Cutter

Features front exhaust. Ideal for automotive repair, sheet metal and fiberglass industries. Features diamond tipped cutting blade. Great for panel sawing and trimming. Adjustable cutting depth allows for maximum versatility. Extra diamond blades available.

D32000K390 Diamond Cutter Blade

	Blade Diameter2-1/8" Depth of Cut3/8"	Length11-3/4" Weight3.7 lbs.
- 11	Free Speed13000 rpm	•
	Maximum HP 1.00	Avg. Air Consumption16 cfm





Wheel not included

Michigan Pneumatic Model MP-9314A-DD

Rotary Cutter

Features rear exhaust. Panel saw features left or right head cut. Ideal for sheet metal and fiberglass industries. Useful for reaching into narrow corners and holes.

F41638 1/16" Replacement Wheel F41838 1/8" Replacement Wheel

Blade Diameter	4"	Length	13-1/4"
Depth of Cut	1-1/4"	Weight	2.9 lbs.
Free Speed	.15000 rpm	Air Inlet Thread	1/4"
Maximum HP	1.00	Avg. Air Consumption	16 cfm





Wheel not included

Michigan Pneumatic Model MP-9315CR-DD

Rotary Cutter

Features rear exhaust. Designed to reach into narrow corners and holes. Guard rotates to allow for left or right cuts.

F41638 1/16" Replacement Wheel **F41838** 1/8" Replacement Wheel

		Length	
Depth of Cut		Weight	
Free Speed		Air Inlet Thread	
Maximum HP	1.00	Avg. Air Consumption	16 cfm





Michigan Pneumatic Model MP-9315U-DD

Rotary Cutter - Electric

Features rear exhaust. Same features as our air rotary cutter. Ideal for automotive repair & sheet metal shops.

F41638 1/16" Replacement Wheel **F41838** 1/8" Replacement Wheel

Depth of Cut1-1/4"	Length
--------------------	--------

Wheel not included

Air Nipper/Trimmer













Powerful, lightweight trimmers designed for a variety of applications, including pressing, riveting, bending and plate cutting. Ideal for cutting copper wire and soft materials. Larger units are perfect for cutting plastics, stainless steel and piano wire. **Optional blades available.**

MP-MR20

Model No.	Copper Wire Capacity	Steel Wire Capacity	Length	Weight	Diameter	Air Inlet
MP-AN16	1/16"	_	5-29/32"	7 oz.	1-3/8"	1/8" FPT
MP-MR3	1/32"	1/64"	4-13/32"	3.2 oz.	25/32"	1/4" MPT
MP-MR20	7/64"	5/64"	5-19/32"	14 oz.	1-3/4"	1/4" MPT
MP-MR30-CR8P	9/64"	1/8"	7"	1.50 lbs.	2-1/4"	1/4" MPT
MP-MP35A-CR8P	3/16"	5/32"	12"	2.63 lbs.	2-1/4"	1/4" MPT
MP-MR50	15/64"	3/16"	9-19/64"	3.33 lbs.	3"	1/4" MPT
MP-MP55A-P120	17/64"	15/64"	14-41/64"	6.40 lbs.	3"	1/4" MPT

Optional Blades for Air Nipper/Wire Trimmer



Used in the MP-MR20 Nipper

Part No.	Description	
CR6	Clipper Blade	
P6	Standard Blade	

Used in the MP-MR30 Nipper

Part No.	Description	
AR8P	Crimping Blade	
CR8P	Clipper Blade	
EP10P	End Cutting Blade	
FD9P	Plastic Cutting Blade	
P8P	Standard Blade	
Z8P	Carbide Tip Blade	

Used in the MP-MR50/MP-MP55A Nipper

Part No.	Description	
CR120	Clipper Blade	
P120	Standard Blade	

Used in the MP-MR35A Nipper

Part No.	Description	
AR8P	Crimping Blade	
CR8P	Clipper Blade	
EP10P	End Cutting Blade	
FD9P	Plastic Cutting Blade	
P8P	Standard Blade	
Z8P	Carbide Tip Blade	


Reciprocating Saws & Files





Model No.	Strokes Per Minute	Stroke	Blade Type	Length	Weight	Air Inlet	Avg. Air Consumption
MP-129TW-ST	10000	3/8"	Standard/Scroll	9-1/4"	1.38 lbs.	1/4"	5 cfm
MP-4132K-DD	9000	3/8"	Standard/Scroll	9-3/8"	1.25 lbs.		9 cfm
SSW-110	7000	3/8"	Nitto Style	8-1/2"	1.45 lbs.		9 cfm
MP-VS	2200	1-1/4"	Standard/Scroll	11-3/8"	3.80 lbs.		5 cfm

Hi-Speed Saw Blades



Minimum quantities of 10 each. Bench files also available.

Standard Blade		Scroll Blade		Nitto Style Scroll Blade	
Part No.	No. of Teeth	Part No.	No. of Teeth	Part No.	No. of Teeth
12110	10	12510	10	-	-
12114	14	12514	14	13014	14
12118	18	12518	18	13018	18
12124	24	12524	24	13024	24
12132	32	12532	32	13032	32



Small, lightweight "SuperHand" performs with the power and efficiency of much larger tools. Ideal for filing, descaling, grinding, chamfering and polishing. Great for curves. Extra files and pad assembly available.

TA9A223-0

TA9A222-0 Rat Tail File (set of 5) Triangular Taper File (set of 5) TA9A224-0 Half Round File (set of 5) TA9A225-0 Flat Bastard File (set of 5)



Rat Tail Triangular Taper Half Round Flat Bastard

Model No.	Speed	Stroke	Shank Diameter	Length	Weight	Avg. Air Consumption
MP-1000A-ST	3700 B/minute	23/64"	1/4"	6-7/8"	2.50 lbs.	8.5 cfm
SH-100A	3700 B/minute	23/64"	1/4"	6-7/8"	2.50 lbs.	8.5 cfm
ASH-800	6500 B/minute	5/16"	7/32"	7-1/2"	1.15 lbs.	8.1 cfm

Reciprocating Saws & Accessories



Model MP-5-1212-0050 Hacksaw





Designed for service in refineries, chemical plants, utilities, pipelines and heavy industry. Ideal for cutting pipes, tanks and structural steel. Pipes up to 24" diameter can be cut in a single pass. Optional clamps for precise cuts available.

Strokes Per Minute330	Rec'd Hose Size1/2"
Length of Stroke2-3/8"	Weight15.4 lbs.
Capacity24"	Air Inlet Thread3/4"
Maximum HP1.5	Avg. Air Consumption51 cfm

MP-5-1212-0050 Accessories







512079910 Pipe Clamp

512078970 Profile Clamp

Part No.	Description
512019010	17-3/8" Extension Chain
512019030	39-3/8" Extension Chain
512079970	Saw Blade Guide (up to 13" capacity)
512078910	Saw Blade Guide (up to 21" capacity)
512079910	Pipe Clamp (up to 6" capacity)
512029960	Pipe Clamp (up to 12-3/4" capacity, up to 24" dia.
	with extension chain)
512078970	Profile Clamp (up to 21-5/8" x 11-3/8" capacity)
CCSG3	4-in-1 Clamp

CCSG3 4-in-1 Clamp 512029960 Pipe Clamp

Part No.	Description
10907	16" Saw Blade, 14 TPI
Z22-6-HSS	12" Saw Blade, 16 TPI (50 per box)
Z22-7-HSS	16" Saw Blade, 16 TPI (50 per box)
Z22-29-HSS	16" Saw Blade, 8 TPI (50 per box)
Z22-30-HSS	21" Saw Blade, 12 TPI (25 per box)
Z22-37-HSS	37" Saw Blade, 12 TPI (25 per box)
Z22-72-HSS	20" Saw Blade, 14 TPI (20 per box)

MP-5-1217-0020 Reciprocating Saw



The perfect tool for sawing up to 4" steel pipe or up to 6" plastic pipe. Ideal for assembly, demolition, pipe repair and pallets. Plunge-in sawing for plastic pipe up to 63" in diameter. Optional clamps available.

Strokes Per Minute1800	Rec'd Hose Size1/2"
Length of Stroke1-1/8"	Weight9 lbs.
Capacity 4"	Air Inlet Thread1/2"
Maximum HP1.3	Avg. Air Consumption46 cfm

MP-5-1217-0020 Accessories





563100 Clamp-On Vise

251259 Pipe Clamp

Part No.	Description
252329	6" Blade, 8 TPI, 5 blades per pack
251620	8" Blade, 8 TPI, 5 blades per pack
251259	Pipe Clamp (1/2" - 6" capacity, up to 8" plastic)
259983	Clamp-On Vise (1/2" - 2" capacity)
563100	Clamp-On Vise (2-1/2" - 4" capacity)

Chain & Band Saws





Michigan Pneumatic Model MP-51005

Utility Chain Saw

Lightweight, general utility pneumatic chain saw cuts wood and plastic fast. Ideal for applications in chemical plants, utilities, mines and construction.

51005-7110 10" Guide Bar **51005-9910** 10" Chain

Blade Length228 s	<u> </u>	
Maximum HP		



Michigan Pneumatic Model MP-51007-25

Utility Chain Saw

Ideal for cutting wood and plastic in polyethylene plants, petro-chemical industries, utilities, underground mines and marine industries. **Model MP-51008-25** for underwater applications.

51007-7140 25" Guide Bar **51007-9940** 25" Chain

Blade Length	25"	Length	41"
Free Speed	1900 sfpm	Weight	20 lbs.
Maximum HP	4.00	Air Inlet Thread	3/4"
Rec'd Hose Size	3/4"	Avg. Air Consumption	92 cfm



Michigan Pneumatic Model MP-71773-14

Concrete Chain Saw

Designed to cut through reinforced concrete, stone, concrete pipe and brick. Features die-cast aluminum body for use in harsh environments and a built-in wall-walker for leverage. **Model MP-71773-10 with 10" blade length available.**

71773-2176 14" Guide Bar **70552** Speed Hook® Kit **71773-4723** 14" Chain

Blade Length14" Free Speed4900 sfpm	•
Maximum HP 6.50 Rec'd Hose Size3/4"	Air Inlet Thread3/4" Avg. Air Consumption124 cfm



Michigan Pneumatic Model MP-5631-475

Portable Band Saw

Safe in hazardous areas. Fast, free-hand cutting of pipe and other profiles. Quickly cuts steel, angle iron, stainless steel and hard metals with tough M42 saw blades. **Electric Model MP-5641-475 available.**

925060030 10-14 Variable TPI Bandsaw Blade (each)

560039000 Clamp-On Vise

Max. Width of Cut 4-1/2"	Length21-1/2"
Max. Depth of Cut 4-3/4"	Weight14 lbs.
Free Speed220 sfpm	Air Inlet Thread1/4"
Maximum HP 0.75	Avg. Air Consumption 20 cfm



Michigan Pneumatic Model MP-5631-725

Portable Band Saw

Safe in hazardous areas. Fast, free-hand cutting of pipe and other profiles. Quickly cuts steel, angle iron, stainless steel and hard metals with tough M42 saw blades. **Electric Model MP-5671-725 available.**

925060230 10-14 Variable TPI Bandsaw Blade (each)

560319400 Clamp-On Vise

Max. Width of Cut	7"	Length	28-3/4"
Max. Depth of Cut	7"	Weight	28 lbs.
Free Speed295 s	fpm	Air Inlet Thread	1/4"
Maximum HP	1.30	Avg. Air Consumption	43 cfm

Metal Shears







Pneumatic Metal Shears

Features a variable speed motor for a smooth, well-balanced grip. Double cut shear easily cuts through 14 gauge mild steel and stainless to 18 gauge without the need to file or deburr. Shears aluminum, tin, steel and plastic with ease. Import Model MP-204-S 18 gauge shear available.

40-20	Snear Head	,	40-21	Center Blade	
60-22L	Side Knife Left	:	60-22R	Side Knife Right	
Capacity	14 Gauge	Mild Steel	Length		10"
Cutting Spe	ed	180"/min.	Weight		3 lbs.
Maximum S	Speed	2500 rpm	Air Inlet	Thread	1/4"



Kett Model P-500

Pneumatic Metal Shears

01----

Features double-cutting action to cleanly cut 18 gauge and lighter sheet metal without distortion. A 7/32" waste curl leaves both sides of the cut straight with no need to file or deburr. Variable speed trigger provides speed control. Ideal for the tinner, roofer and auto body shop.

60-20	Snear Head	60-2	1 Cent	er Blade	
60-22L	Side Knife Left	60-2	2R Side	Knife Right	
Cutting Spe	18 Gauge N	180"/min. We	eight	3	lbs.
waximum s	Speed	2200 rpm Ali	iniet i nread	1	/4"



Kett Model P-540

~~ ~~

Pneumatic Metal Shears

For heavier duty applications than the P-500, cutting up to 14 gauge cold-rolled steel. Variable speed trigger lets operator make smooth, easy starting cuts even in most grades of stainless steel up to 16 gauge. Great time saver in any construction company, sheet metal or sign shop.

40-20 60-22L	Shear Head Side Knife Left	-	10-21 60-22R	Center Blade Side Knife Right	
Cutting Spe	14 Gauge eed Speed	150"/min.	Weight	read	4 lbs.



Kett Model KD-200

Electric Metal Shears - 120 Volt

Double-cut shears feed quickly and quietly without warping or bending. Easily follows a scribed line. Edges are not hardened or burred to get maximum use of a sheet. Swiping action of blades seals the edge of coated metals. Cut sheet metal in straight or contoured lines and plastic or formica up to 3/32" thick.

60-20	Shear Head	60-21	Center Blade
60-22L	Side Knife Left	60-22R	Side Knife Right
Cutting Sp		Weight	



Kett Model KD-440

Electric Metal Shears - 120 Volt

Lightweight pistol-grip shear cuts 14 gauge mild steel and stainless up to 16 gauge. Double-insulated, variable-speed motor cuts at over 150 inches per minute, leaving a clean, flat sheet, ready to fabricate. Distortions are absorbed in an easily disposed waste curl, leaving the sheet cool and free of burn, chips or burrs.

40-20	Shear Head	40-21	Center Blade	
60-22L	Side Knife Left	60-22R	Side Knife Right	t
Capacity	14 Gauge M	lild Steel Lengt	h	13-1/2"
Cutting Sp	eed1	50"/min. Weigh	ıt	5 lbs.
Maximum 5	Speed 2	500 rpm Motor		5 Amps

Scissor Shears





Kett Model P-1080

Pneumatic Scissor Shears

Scissor Head

Features a new, straight-handled body design for improved control and maneuverability. Easily cuts through pliable materials such as carpet, foam rubber, linoleum and vinyl. Equipped with variable speed motor for fast, accurate work. Truly compact and portable.

80-22	Stationary Blade		
Capacity	Pliable Materials	Length	12"
Maximum	Speed2500 rpm	Weight	3 lbs.
Ava. Air Co	onsumption: 4 cfm	Air Inlet Thread	1/4"

Scissor Blade





Kett Model P-580

80-20

Pneumatic Scissor Shears

Cuts a wide range of pliable sheet materials, including carpet and carpet underlay, foam rubber, linoleum, vinyl and woven wood fabric. Large rabbit ear blades funnel thick, soft materials into the scissor jaws without fouling or gouging. Handles heavy foil, light insulated wire, hardware cloth and mesh screening.

80-20 80-22	Scissor Head Stationary Blade	80-21	Scissor Blade
Maximum	Pliable Materials Speed2200 rpm onsumption:4 cfm	Weight	



Kett Model P-541

41-20

Pneumatic Scissor Shears

Quickly cuts through plastics, wire mesh and rubber with a clean scissors action. When cutting thin coated metals, the swiping cut seals edges to prevent rust and corrosion. Variable speed motor lets operator set the speed of the shears to the work.

41-20 41-22	Scissor Head Stationary Blade	41-21	Scissor Blade
. ,	24 Gauge Mild Steel 18 Gauge Wire Mesh peed2200 rpm	Weight	



Kett Model KD-280

Electric Scissor Shears - 120 Volt

Large rabbit ear blades funnel thick, soft materials into the scissor jaws for a clean, flowing cut. Ideal for cutting pliable materials such as vinyl, woven wood, chipboard, foam rubber and linoleum. Also cuts heavy foil, light insulated wire, hardware cloth and light mesh screening. Features stationary bottom blade and single speed motor.

80-20 80-22	Scissor Head Stationary Blade	80-21	Scissor Blade
. ,	Pliable Materials Light Wire Speed2500 rpm	Weight	15-1/2" 4 lbs. 5 Amps



Kett Model KD-441

Electric Scissor Shears - 120 Volt

Scissor Head

Quickly cuts through plastics, wire mesh and rubber with a clean scissors action. When cutting thin coated metals, the swiping cut seals edges to prevent rust and corrosion. Variable speed motor lets operator set the speed of the shears to the work.

41-21

Scissor Blade

41-22	Stationary blade	
Capacity	24 Gauge Mild Steel	Length15-1/2"
	18 Gauge Wire Mesh	Weight5 lbs.
Maximum S	Speed2500 rpm	Motor5 Amps

Portable Nibblers & Bevelers



Air operated portable nibblers are used where safety is a prime factor, such as oil refineries, chemical plants and other areas where electricity cannot be used due to hazardous conditions. These precisely engineered nibblers cut almost any metal faster, with increased operator

efficiency. Designed to produce a clean cut without distortion, leaving an edge requiring only minimal deburring or grinding. These nibblers offer the same metal cutting advantages as electric models. **One year warranty.**



Michigan Pneumatic Model MP-5215-ST

Nibbler - Air

Ideal for cutting up to 18 gauge sheet metal in any configuration. Provides a clean, smooth, accurate cut without distortion. Equipped with heavy-duty die cutter and holder. Durable and lightweight for easy handling.

Capacity3/64" Steel 5/64" Aluminum	Weight1.875 lbs. Rec'd Hose Size3/8"
•	Air Inlet1/4" Avg. Air Consumption4 cfm

Michigan Pneumatic Model MP-711F-ST

Nibbler - Air

Cuts sheet metal in any configuration and holes as small as 1" in diameter without distortion. Great for use with templates. Equipped with adjustable die guide for easy cutting.

Capacity18	•	Weight	
		Air Inlet	
		Avg. Air Consumption	




Punch Die

Nitto Kohki Model AMB-0307

Mini Beveler - Air

Small beveler for big jobs, such as speedy pipe beveling. Ideal for stainless steel up to 3C. Compact, lightweight tool is ideal for on-site beveling jobs. Pipe outer diameter chamfering kit supplied with tool.



Capacity9/32" C Mild Steel	Weight6.25 lbs. Rec'd Hose Size3/8"
Free Speed13000 rpm Cutting Diameter1-1/8"	Air Inlet1/4" Avg. Air Consumption31.8 cfm

TRUMPF

NITTO



TV7A019-0 TV7A020-0 TV7A021-0 TV7A022-0

> Punch Carrier with Integrated Die

Trumpf Model PN-130-0 Profile Nibbler - Electric

- Cuts welded seams and uneven material.
- Extremely maneuverable.
- May be guided in any direction.
- Suitable for interior cutouts.

ess0.051"
10 ft./min.
0.984"
350 W
3.1 lbs.



Cutter (HSS) Cutter (Aluminum) Cutter (Heavy Duty)

Trumpf Model TKF-1500-1-PLUS

Beveler - Air

- Unsurpassed beveling speed.
- 2-speed motor for stainless steel
- Prepares plate and pipe for welding.
- Easily adjustable.

Maximum Material Thickness	1-1/2
Cutting Speed4	-6 ft./min
Bevel Angles	20°-45
Smallest Inner Radius	2-11/64
Weight	43 lbs
Rec'd Hose Size	5/8
Air Inlet	1/2" MP
Avg. Air Consumption	100 cfn

Portable Air Shears





Trumpf Model C160-5-PLUS

Double Cut Shears

Mild Steel Stainless	(0.047"). 18 ga.
Aluminum	
Cutting Speed	
Minimum Radius	3.5"
Weight	3.1 lbs.
Rec'd Hose Size	3/8"
Air Inlet	1/4" MPT
Avg. Air Consumption	n 13 cfm

Replacement Parts:

Cutter (Straight Moving) up to 0.040" 0.040"-0.063" Cutter (Curves) to 0.40" Cutter (HSS & Spiral Duct) up to .040" Cutter Set (Fixed)

0143434 0934055

0143432

0143463

0913520

ELECTRIC MODEL C160-2-PLUS available.



Trumpf Model S160-9 **Light-Duty Shears**

Mild Steel	(0.063") 16 ga
Stainless	(0.040") 19 ga.
Aluminum	(0.075") 14 ga.
Cutting Speed	24-36 ft./min.
Minimum Radius	0.590"
Weight	3.5 lbs
Rec'd Hose Size	3/8"
Air Inlet	1/4" MPT
Avg. Air Consumption	n 13 cfm

Replacement Parts:

Cutter (Upper or Lower) 0044502

ELECTRIC MODEL S160-6 available.





Trumpf Model S250-7

Medium-Duty Shears

Mild Steel	(0.105") 12.40
Stainless	
Aluminum	
Cutting Speed	13-23 ft./min
Minimum Radius	0.787
Weight	5 lbs
Rec'd Hose Size	3/8
Air Inlet	1/4" MP7
Avg. Air Consumption	13 cfm

Replacement Parts:

Cutter (Upper or Lower) 0003946

ELECTRIC MODEL \$250-6 available.





Trumpf Model S350-3

Heavy-Duty Shears

Mild Steel	(0.138") 10 ga
Stainless	
Aluminum	
Cutting Speed	13-20 ft./min.
Minimum Radius	
Weight	
Rec'd Hose Size	1/2"
Air Inlet	1/2" MPT
Avg. Air Consumption .	54 cfm

Replacement Parts:

Cutter (mild steel), set of 2 with screws Cutter (stainless), set of 2 with screws 0140451

0140452

ELECTRIC MODEL S350-4 available.

Portable Electric Nibblers



120 volt portable electric nibblers are ideal for burr-free metal cutting of straight or curved lines and notching with no distortion of the metal sheet or plate. Tools are perfectly balanced for cutting and operator efficiency.

Weighing from 4 to 32 pounds, five different models offer capacities from 14 gauge to 3/8" mild steel. Also available in 220 volt. **One year factory warranty.**

TRUMPF



Trumpf Model N200-4 Light-Duty Cutting

Unlimited maneuverability.

Mild Steel	(0.079") 14 ga.
Stainless	(0.040") 19 ga.
Aluminum	
Cutting Speed	
Minimum Radius	0.160"
Weight	4.6 lbs.

Can be used on corrugated.

Replacement Parts:

Punch 0944506 Die (w/ pin & cover) 0980335

TRUMPF



Trumpf Model N350-4 Medium-Duty Cutting

· Compact, easy handling.

(0.135") 10 ga
(0.090") 15 ga
(0.135") 10 ga
4 ft./min.
0.280"
7.5 lbs.

Replacement Parts:

0093538
0103545
0093536
0103546

· Tool-free die and punch changing.

TRUMPF



Trumpf Model N500-8 Heavy-Duty Cutting

Very fast cutting speed.

Mild Steel	(0.197") 6 ga
Stainless	
Aluminum	
Cutting Speed	4.5 ft./min.
Minimum Radius	3.20"
Weight	8.5 lbs.

Replacement Parts:

Tool-free punch changing.

1451224
0975464
0975462
1453187
0975466
0975468
0975460

TRUMPF



Trumpf Model N700-2 Extra Heavy-Duty Cutting

 Light weight and maneuverable for any application.

Mild Steel	0.276"
Stainless	(0.197") 6 ga.
Aluminum	0.394"
Cutting Speed	5 ft./min.
Minimum Radius	5.50"
Weight	18.3 lbs.

Very fast cutting speed.

Punch Guide

Replacement Parts:	
Punch	0104589
Punch (HSS)	010459
Die (0.118" to 0.197")	009872
Die (0.197" to 0.276")	009872
Die (90° bends &	009872
0.394" aluminum)	
Wear Plate	011917

1274571

TRUMPF



Trumpf Model N1000-0 Super Heavy-Duty Cutting

Easily resharpened punches and dies.

Mild Steel0	075
Stainless0	.276"
Aluminum0	.500"
Cutting Speed Gear 1: 3.25 ft.	./min.
Gear 2: 5.25 ft.	./min.
Minimum Radius	16"
Weight3	2 lbs.

 2-speed motor for optimum performance in any application.

Replacement Parts:	
Punch	0112900
Punch (HSS)	0120344
Die (0.197" to 0.276")	0112899
Die (0.276" to 0.394")	0112898
Die (90° bends &	0112897
0.472" aluminum)	
Wear Plate	0112922
Punch Guide	0112901

Portable Air Nibblers



Air operated portable nibblers are used where safety is a prime factor, such as oil refineries, chemical plants and other areas where electricity cannot be used because of hazardous atmospheres. These nibblers offer the same metal-cutting advantages as the electric models. Weighing from 3.5 to 32 pounds, five different models offer capacities from 14 gauge to 3/8" mild steel. **One year factory warranty.**

TRUMPF



Trumpf Model N200-7 Light-Duty Cutting

Unlimited maneuverability.

Mild Steel	(0.040") 19 ga. (0.100") 12 ga. 4.5 ft./min. 0.160" 3.5 lbs.
Air InletAvg. Air Consumption .	1/4" MPT

Can be used on corrugated.

Replacement Parts:

Punch	0944500
Die (w/ pin & cover)	0980335

TRUMPF



Trumpf Model N350-3 Medium-Duty Cutting

· Extremely maneuverable.

Mild Steel	(0.135") 10 ga.
Stainless	(0.090") 15 ga.
Aluminum	(0.135") 10 ga.
Cutting Speed	4 ft./min.
Minimum Radius	0.280"
Weight	10.5 lbs.
Rec'd Hose Size	5/8"
Air Inlet	1/2" MPT
Ava. Air Consumption.	54 cfm

Lubricator in handle.

 Replacement Parts:

 Punch
 0093538

 Punch (HSS)
 0103545

 Die
 0093536

 Die (HSS)
 0103546

TRUMPF



Trumpf Model N500-7 Heavy-Duty Cutting

· Very fast cutting speed.

Mild Steel	(0.197") 6 ga.
Stainless	(0.135") 10 ga.
Aluminum	
Cutting Speed	4.5 ft./min.
Minimum Radius	0.280"
Weight	9 lbs.
Rec'd Hose Size	5/8"
Air Inlet	1/2" MPT
Avg. Air Consumption .	54 cfm

Tool-free punch changing.

Replacement Parts: 5/P5 Punch

1451224

TRUMPF



Trumpf Model N700-1 Extra Heavy-Duty Cutting

Very fast cutting speed.

Mild Steel	
Stainless	
Aluminum	0.394"
Cutting Speed	5 ft./min.
Minimum Radius	5.50"
Weight	27 lbs.
Rec'd Hose Size	5/8"
Air Inlet	1/2" MPT
Avg. Air Consumption	100 cfm

 Light weight and maneuverable for any application.

Replacement Parts:

Punch	0104589
Punch (HSS)	0104590
Die (0.118" to 0.197")	0098723
Die (0.197" to 0.276")	0098722
Die (90° bends &	0098721
0.394" aluminum)	
Wear Plate	0119173
Punch Guide	1274571

TRUMPF



Trumpf Model N1000-1 Super Heavy-Duty Cutting

Easily resharpened punches and dies

ales.	
Mild Steel	0.375"
Stainless	0.276"
Aluminum	0.500"
Cutting Speed	Gear 1: 3.25 ft./min.
	Gear 2: 5.25 ft./min.
	16"
Weight	32 lbs.
	5/8"
Air Inlet	1/2" MPT
Ava. Air Consumption	100 cfm

Adjustable stripper for variable material thickness.

materiai triickiiess.	
Replacement Parts:	
Punch	0112900
Punch (HSS)	0120344
Die (0.197" to 0.276")	0112899

Die (0.276" to 0.394")

Die (90° bends & 0112897

0.472" aluminum)

Wear Plate
Punch Guide

0112901

POP® Blind Riveters

POP® Model PRG510A

Pneumatic Riveter

Low cost riveter designed for high speed production, trouble free riveting and easy maintenance. See page 89 for MCS retrofit kit. Model PRG510A-Plus includes a 6 ft. hose, additional nosepieces and an adjusting screw. Model MCS510A with Mandrel Collection System (MCS) also available.

PRG402-8A Jaw Set PRG520-33 Jaw Pusher PRG510-130 Jaw Lube

Nosepieces:

PRN414 1/8" Open End 5/32" Open End **PRN514 PRN614** 3/16" Open End



WeightStroke	
Pulling Force	1000 lbs.
Pressure	85 psi
Air Consumption:	

Material		Rivet Diameter					
Rivet	Mandrel	3/32"	7/64"	1/8"	5/32"	3/16"	1/4"
Alum.	Alum.	•		•/0	•/0	•/0	
Alum.	Steel	•		•/0	•	•/†	
Steel	Steel	•		•	•		
Monel	Steel		•	•			
Stainless	Steel			•			
Stainless	Stainless			•/0			

 - Open end rivet o - Closed end rivet † - Except Multi-Grip

POP® Model PRG540

Air/Hydraulic Riveter

Ideal for high production assembly. World's most widely used blind riveter, designed to increase productivity. Sets the entire range of rivets. Sets high strength structural 1/4" rivets and 1/4" stainless Ultra-Grip rivets. See page 87 for MCS retrofit kit. 1/4" nosepiece and jaws for additional cost.

PRG540-44 PRG540-46 PRG740-7A PRG510-130

1/4" Jaw Set 3/16" Jaw Set 1/4" Jaw Pusher Jaw Lube

Nosepieces: **PRN414**

1/8" Open End **PRN514** 5/32" Open End **PRN614** 3/16" Open End **PRN811** 1/4" Open End



Weight	4.5 lbs.
Stroke	11/16"
Pulling Force	3000 lbs.
Pressure	85 psi
Air Consumption:	0.022 cf/rivet

Material		rial		Rivet Diameter					Ultra	Grip
Rivet	Mandrel	3/32"	7/64"	1/8" & 5/32"	3/16"	1/4"	3/16"	1/4"	3/16"	1/4"
Alum.	Alum.	•		•/0	•/0	•			•	•
Alum.	Steel	•		•/○	•/0	•/0	•	•	•	•
Steel	Steel	•		•	•/0	•/0			•	•
Monel	Steel		•	•	•	•				
Stainless	Steel			•	•				•	•
Stainless	Stainless			•/0	•/0				•	•

 Open end rivet o - Closed end rivet

POP® Model PRG511A

Extended Nose Riveter

Low cost riveter designed for high speed production, trouble free riveting and easy maintenance. See page 89 for MCS retrofit kit. Model MCS511A with Mandrel Collection System (MCS) also available.

Nosepieces:

PRG402-8A Jaw Set PRG520-33 Jaw Pusher PRG510-130 Jaw Lube

PRN414 1/8" Open End **PRN514** 5/32" Open End **PRN614** 3/16" Open End



Material		Rivet Diameter						
Rivet	Mandrel	3/32"	7/64"	1/8"	5/32"	3/16"	1/4"	
Alum.	Alum.	•		•/0	•/0	•/0		
Alum.	Steel	•		•/0	•	•		
Steel	Steel	•		•	•			
Monel	Steel		•	•				
Stainless	Steel			•				
Stainless	Stainless			•/0				

o - Closed end rivet · - Open end rivet

POP® Model MCS540


Air/Hydraulic Riveter

Ideal for high production assembly. World's most widely used blind riveter, designed to increase productivity. Sets the entire range of rivets. Sets high strength structural 1/4" rivets and 1/4" stainless Ultra-Grip rivets. 1/4" nosepiece and jaws for additional cost. Equipped with Mandrel Collection System (MCS).

PRG540-44 1/4" Jaw Set PRG540-46 3/16" Jaw Set PRG740-7A 1/4" Jaw Pusher PRG510-130 Jaw Lube

Nosepieces:

PRN414 1/8" Open End **PRN514** 5/32" Open End **PRN614** 3/16" Open End **PRN811** 1/4" Open End



Mate	erial		Rivet Diameter					T-Rivets		Grip
Rivet	Mandrel	3/32"	7/64"	1/8" & 5/32"	3/16"	1/4"	3/16"	1/4"	3/16"	1/4"
Alum.	Alum.	•		•/0	•/0	•			•	•
Alum.	Steel	•		•/0	•/0	•/0	•	•	•	•
Steel	Steel	•		•	•/0	•/0			•	•
Monel	Steel		•	•	•	•				
Stainless	Steel			•	•				•	•
Stainless	Stainless			•/0	•/0				•	•

· - Open end rivet o - Closed end rivet

POP® Blind Riveters

POP® Model PROSET2500 & PROSET2500MCS

Air/Hydraulic Riveter

Mid-range air-hydraulic riveter designed to set blind rivets up to and including 3/16" diameter. Ergonomically engineered with a light trigger for easy one-hand operation. Model PROSET2500MCS equipped with Mandrel Collection System (MCS).

13300 Jaw Set (3pc.) 1/8" & 5/32" Pusher FAN275-028 DPN275-027 3/16" Pusher PRG510-130 Jaw Lube



1/8" Open End **PRN514** 5/32" Open End **PRN614** 3/16" Open End



Material		Rivet Diam	eter	T-Rivets	UltraGrip
Rivet	Mandrel	1/8" & 5/32"	3/16"	1/8" to 3/16"	3/16"
Alum.	Alum.	•/0	•/0		•
Alum.	Steel	•/0	•/0	•	
Steel	Steel	●/○	•/0		•
Monel	Steel	•	•/†		
Copper	Steel	0	0		
Stainless	Stainless	•/0	•/0/†		•

· - Open end rivet o - Closed end rivet † - Except Multi-Grip

POP® Model PROSET3400 & PROSET3400MCS Air/Hydraulic Riveter

Capable of setting the entire range of rivets. Sets most 1/4" rivets with a single pull. Lightweight tool allows operator easy maneuverability. Model PROSET3400MCS equipped with Mandrel Collection System (MCS).

PRG540-44 1/4" Jaw Set PRG540-46 3/16" Jaw Set FAN276-064 1/8" & 5/32" Pusher **DPN276-006** 3/16" & 1/4" Pusher PRG510-130 Jaw Lube

Nosepieces:

PRN414 1/8" Open End **PRN514** 5/32" Open End 3/16" Open End **PRN614 PRN811** 1/4" Open End



Material		Rivet Diameter	T-Rivets	UltraGrip
Rivet	Mandrel	1/8" to 1/4"	1/8" to 1/4"	3/16" to 1/4"
Alum.	Alum.	●/○		•
Alum.	Steel	•/0	•	
Steel	Steel	•/0		•
Stainless	Stainless	•/○		•

· - Open end rivet o - Closed end rivet

POP® Model PRT5250A & MCS5250A **Air/Hydraulic Riveter**

Unique, lightweight, straight leveroperated riveter capable of setting commercial blind rivets up to and including 3/16" diameter. Ideal for assembly line production. Model

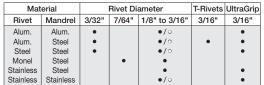
MCS5250A equipped with Mandrel Collection System (MCS).

PRG540-46 3/16" Jaw Set PRG520-33 Jaw Pusher PRG510-130 Jaw Lube

Nosepieces:

PRN414 1/8" Open End **PRN514** 5/32" Open End **PRN614** 3/16" Open End

PRT5250A Weight MCS5250A Weight	
Stroke	
Pulling Force	1700 lbs.
Pressure	
Air Inlet	
Air Consumption: MCS Air Consumption:	



o - Closed end rivet · - Open end rivet

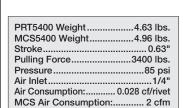
POP® Model PRT5400 & MCS5400 Air/Hydraulic Riveter

Sets most 1/4" rivets with a single pull. Capable of setting the entire range of rivets. Lightweight tool allows operator easy maneuverability. Model MCS5400 equipped with Mandrel Collection System (MCS).

PRG540-44 1/4" Jaw Set PRG540-46 3/16" Jaw Set 3/16" Pusher PRT5500-6 PRT5500-8 1/4" Pusher PRG510-130 Jaw Lube

Nosepieces:

PRN414 1/8" Open End 5/32" Open End **PRN514** 3/16" Open End **PRN614 PRN811** 1/4" Open End



Mate	erial		Rive	et Diameter	T-Rivets	UltraGrip	
Rivet	Mandrel	3/32"	7/64"	1/8" to 3/16"	1/4"	3/16" to 1/4"	3/16" to 1/4"
Alum.	Alum.	•		•/0	•		•
Alum.	Steel	•		•/0	•/0	•	•
Steel	Steel	•		•/0	•/0		•
Monel	Steel		•	•	•		
Stainless	Steel			•			•
Stainless	Stainless			•/0			•

· - Open end rivet o - Closed end rivet

Blind Riveters, Rivet-Nut Tools & Hydraulic Pumps



Michigan Pneumatic HCS Series pumps are built to last. Constructed of high quality, industrial grade materials, these pumps can be depended upon for high production assembly work. Heavy steel box with removable front panel for quick inspection. Convenient features include externally adjustable air pressure, top mounted oil filler cap, flush mounted air and hydraulic pressure gauges, and sight glass to monitor oil level. The spring loaded handles allow for easy packing and transportation.

The MPT HCS Series high-volume hydraulic pumps are designed for accurate, repeatable fastener installations once oil pressure and air pressure have been regulated.

These versatile pumps can easily be converted to overhead, suspended pumps for trolley-mounted moving assembly line applications. Other special modifications can be made at additional costs.



Michigan Pneumatic Model MP-HCS-1000HD

Hvdraulic Riveter Pump

Designed to replace the Chicago Pneumatic Model CP-0805ARDR power rigs. Considerably quieter and faster than any competitive product. Powers all CP pneudraulic, riveting and broaching tools such as the CP-503, 505, 505A, 507, 507A and 509A. Comes equipped with an 8 ft. hose and an overhose protector. Longer length hoses available. **Riveter and yoke not included.**

Length18-1/4"	Pressure7000 psi
Width12-1/4"	Volume100 cu. in./min.
Height22-1/4"	Rec'd Hose Size3/8"
Weight95 lbs.	Air Inlet Thread1/2"



Michigan Pneumatic Model MP-7403-ST Model MP-7503-ST

Pneumatic/Hydraulic Riveters

Rugged tools suitable for setting steel rivets. Lightweight design for pulling most size rivets. Air relief prevents overloading. The most practical and versatile rivet tools in the industry. **Model MP-7403-ST includes nosepieces** for 3/32", 1/8", 5/32" and 3/16" rivets. **Model MP-7503-ST includes** nosepieces for 3/32", 1/8", 5/32", 3/16", 7/32" and 1/4" rivets.

Model	MP-7403-ST	MP-7503-ST	
Capacity	3/16" Steel	1/4" Steel	
Height	10"	13"	
Weight	3.25 lbs.	4.625 lbs.	
Rec'd Hose Size	1/4"	3/8"	
Air Inlet Thread	1/4"	1/4"	
Avg. Air Consumption	3.5 cfm	4.5 cfm	

MP-7403-ST (only):

2020-05	Jaw Set
2020-06	Jaw Pushe
2020-04	Jaw Case

MP-7503-ST (only):

3057-62	Jaw Set
3057-08A	Jaw Pusher
3057-061A	Jaw Case

POP® Model PNT800L-PC-T Model PNT1000L-PC-T

POP NUT™ Tools

Lightweight tools designed for installing POP NUT™ blind rivet nuts and other blind threaded inserts utilizing the setting force. Controlling the setting force eliminates application and nut damage due to "double stroking." Available with unified or metric threaded mandrel. Sold with one nose assembly of your choice. Please specify.

POP	
	PNT1000L-PC-T

PNT800L-PC-T


Model Thread Size Height Weight Rec'd Hose Size	PNT800L-PC-T 8-32 to 3/8"-16 10.4" 3.99 lbs. 1/4"	PNT1000L-PC-T 1/4"-20 to 1/2"-13 11.6" 6.11 lbs. 1/4"
Air Inlet Thread	1/4"	1/4"

Blind Riveters & Accessories

POP® Model PS15

Advanced Manual Riveter

Improved ergonomic hand tool features shorter nose housing, innovative latch design, patented compound link, soft contoured handles, shorter grip opening for easy one-hand operation and a new overall design to minimize friction and improve performance.



Retrofit Kit for PRT/PRG Tools

Mandrel Collection System This vacuum design holds the rivet

securely in the nosepiece, even

when the tool is pointed down.

When the rivet is set, the spent

mandrel is instantly propelled into the collection bottle at the rear of the tool. Reduces shop cleanup time, promotes safety, improves product quality, and minimizes downtime.

Tool Model No. Kit No. PRG510/PRG511 MCS510-100 PRG540 MCS540-100 PRT5200 MCS5200-100 PRT5400 MCS5400-100

> Collector capacity: 500 1/8" rivets; 300 3/16" rivets; 400 5/32" rivets; 100 1/4" rivets

POP® Model ProSet® 1600 & ProSet® 1600MCS **Air/Hydraulic Riveter**

Features an innovative left or right, On/Off swivel air fitting providing additional flexibility, conserving energy and reducing operating costs. The 1600 will set 2.0 mm Micro Rivets, 3/32" and 1/8" diameter rivets in all materials and up to 5/32" all steel



POP® Model MSC5800

Portable/Rechargeable Riveter

Ideal for site and maintenance work. Useful alongside a moving line or where access to a pneumatic line is impossible. Battery pack has the endurance to set up to 1900 rivets and can be recharged in an hour. Equipped with Mandrel Collection System (MCS).

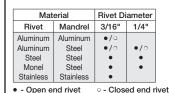
MCS5800-40 **Battery** MCS5800-45 **Battery Charger**

Sets	3/32" to 3/16",
	all materials
Stroke	0.787"
Recharge	1 hour
Power	Built-in,
	rechargeable 12V battery

POP® Model PRH850 Rivetool Corner Head

Designed for setting "POP" Rivets in restricted areas not accessible for straight riveting. Sets rivets at 90°

angle. Excellent for corner assembly. Adaptable to the PRG540 tool only, using PRH850-540 adaptor.



FAR Model RAC180

Air/Hydraulic Riveter

Model RAC171

Lightweight, ergonomic design features front center swivel air port, push button trigger and vacuum collection system.



Model RAC180	
Capacity	1/4" Aluminum
Stroke	0.775"
Weight	4.2 lbs.
Avg. Air Consumption	
Model RAC171	1//" Monobolt®

Model RAC171	
Capacity	.1/4" Monobolt®
Stroke	0.775"
Weight	5.5 lbs.
Avg. Air Consumption	11.4 cfm





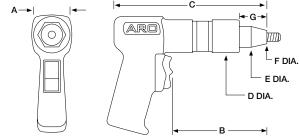
AVK Rivet-Nut Tools





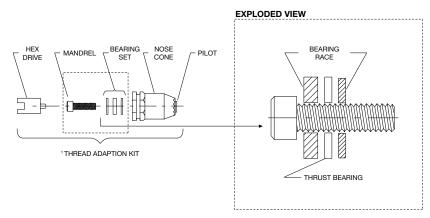
The tool shown on this page has been specifically designed to install the A-L, A-K, A-H, A-P and A-O Series Inserts.

Select the type of insert (not shown) and thread size required for your application, then select the appropriate RPM tool from the charts below.



Dimensional Data

RPM	Weight	А	В	С	D (Dia.)	E (Dia.)	F (Die Mex.)	G
DEIVI	(Lbs.)	A	Ь	C	(Dia.)	(Dia.)	(Dia. Max.)	G
3000	2.55	1.86"	4.75"	7.75"	1.57"	1.00"	0.400"	1.3"
1500	2.58	1.86"	4.75"	7.75"	1.57"	1.00"	0.400"	1.3"
900	3.18	1.86"	6.00"	9.00"	1.57"	1.00"	0.500"	1.3"
600	3.18	1.86"	6.00"	9.00"	1.57"	1.00"	0.640"	1.3"
350	3.25	1.86"	5.37"	8.37"	1.50"	1.42"	0.900"	NA



PROPER AIR SUPPLY SET-UP REQUIRES:

- Refer to tool selection chart below for proper PSI setting at 25 CFM
- Inline oiler / separator
- Air pressure gauge
- 5/16 minimum hose ID
- 5/16 minimum fittings ID

PREVENTATIVE MAINTENANCE REQUIREMENTS:

- The bearing set must be kept in a WET lubricated condition to assure proper tool operation. AVK suggests the use of high temperature grease such as LUBRIPLATE BRAND 930 AA.
- The tool mandrel should be inspected for thread wear or damage and replaced. AVK suggests the use of Unbrako or Holo-Krome socket head cap screws.

SPECIAL FEATURE — This tool nose cone design incorporates a special pilot / serrated tip that is essential to proper insert installation. The "AK" prefix in the tool part number designates this feature.

Tool Selection

1001 Ocicotion				
Model No. (Complete Tool)	Thread Size	RPM	¹ Thread Adaption Kit	PSI (Dynamic)
AKPT30P632	6-32 UNC	3000	AKPT632TAK	70-80
AKPT30P832	8-32 UNC	3000	AKPT832TAK	75-90
AKPT15P1024	10-24 UNC	1500	AKPT1024TAK	60-80
AKPT15P1032	10-32 UNF	1500	AKPT1032TAK	60-80
AKPT9P420	1/4"-20 UNC	900	AKPT420TAK	70-90
AKPT6P518	5/16"-18 UNC	600	AKPT518TAK	80-110
AKPT6P616	3/8"-16 UNC	600	AKPT616TAK	80-110
AKPT3P813	1/2"-13 UNC	350	AKPT813CTA	80-110
AKPT30P470	M4x0.7 ISO	3000	AKPT470TAK	70-80
AKPT15P580	M5x0.8 ISO	1500	AKPT580TAK	60-80
AKPT9P610	M6x1.0 ISO	900	AKPT610TAK	70-90
AKPT6P8125	M8x1.25 ISO	600	AKPT8125TAK	80-110
AKPT6P1015	M10x1.5 ISO	600	AKPT1015TAK	80-110
AKPT3P12175	M12x1.75 ISO	350	AKPT12175CTA	80-110

Spare Parts

Hex	² Mandrel	Bearing	Nose
Drive	(10 Per Bag)	Set	Cone
29NPT22	B3SH632-1500	32PT1	77AKPT6
29NPT23	B3SH832-1500	32PT2	77AKPT8
29NPT4	B3SH1024-1750	32PT4	77AKPT10
29NPT4	B3SH1032-1750	32PT4	77AKPT10
29NPT5	B3SH420-1500	32PT5	77AKPT250
29NPT6	B3SH518-2000	32PT7	77AKPT3125
29NPT7	B3SH616-2000	32PT8	77AKPT375
29NPT26	B3SH813-2500	30NPT500	77AKPT500
29NPT24	B3SH470-40	32PT3	77AKPT470
29NPT10	B3SH580-45	32PT4	77AKPT580
29NPT11	B3SH610-40	32PT6	77AKPT610
29NPT12	B3SH8125-50	32PT7	77AKPT8125
29NPT25	B3SH1015-50	32PT10	77AKPT1015
29NPT27	B3SH12175-60	30NPT500	77AKPTM12

Note: UNF Fine Threads are Available

² Special order only

Miscellaneous Tools

Michigan Pneumatic

Punch/Flange Tools

Two-in-one quarter-paneling tool is ideal for crimping or flanging panels together. Also great for punching clean holes for any operation.









Model No.	Punch Capacity	Flange Capacity	Length	Weight	Rec'd Hose Size	Air Inlet Thread	Avg. Air Consumption
MP-AP600PT-A MP-AP650-ST MP-AP600ST8	3/16" Hole 3/16" Hole 5/16" Hole	14 gauge 14 gauge 14 gauge	7-1/2" 9-5/8" 10"	2.25 lbs. 2.70 lbs. 3.00 lbs.	3/8"	1/4"	4 cfm

Michigan Pneumatic MP-050K-DD

Punch/Flange Tool Kit

Two-in-one quarter-paneling tool is ideal for crimping or flanging panels together. Also great for punching clean holes for any operation. Includes plastic case, one flange head, and 4 punch heads (Sizes 4, 5, 6.5, & 8mm).



Punch Capacity 5/16" Hole	Rec'd Hose Size3/8"
Flange Capacity15 gauge	Air Inlet Thread1/4"
Length11-7/32"	Avg. Air Consumption4 cfm
Weight 2.86 lbs.	



Michigan Pneumatic Model MP-9361 Model MP-9100

Engraving Pen

Writes on a variety of materials such as steel up to RC-64, glass, plastic and wood. Can be used for deburring and trimming, and is excellent for removing broken studs. A must for paleontologists and aircraft parts manufacturers. **Includes hose, filter, #7177 stylus and plastic carrying case.**



#7177 Carbide Tip Stylus **#84625** Solid Carbide Stylus Kit

Includes: 1 Solid Carbide Stylus, 2 O-rings, 1 Special Guide

#7425 Chisel Kit (MP-9361 only)

Includes: 1 each Wide Chisel, Blank Chisel, Cape Chisel & Anvil

Length	5"
Weight	
Rec'd Hose Size	1/4"
Air Inlet Thread	1/8"
Avg. Air Consumption1	cfm



Michigan Pneumatic Model MP-AS8-ST

Paint Spray Gun

High production spray gun designed to handle all lacquers, enamels, and any automotive refinishing materials.

Feed Type	
Fluid Nozzle Size	
Cup Capacity	1 Quart
Height	11-1/2"
Length	5"
Weight	2.3 lbs.
Rec'd Hose Size	3/8"
Air Inlet Thread	1/4"
Avg. Air Consumption	8 cfm

Rivet Squeezers

Michigan Pneumatic

"Alligator" Yoke Riveters

Alligator type compression riveter has wide applications in many industries for squeezing a large variety of size and type of rivets. Strong squeeze action is easily controlled to provide uniformity and accuracy of work. Ideally used for dimpling, punching and pressing. Extra powerful, portable tandem cylinder also available with double the compressive force for larger riveting capacity. Parts are interchangeable with Chicago Pneumatic 0214-A series riveters.







Compression Riveters, "Alligator" Yoke

	Rivet C	apacity	Yoke	Yoke	Closed	Shank	Max.	Max.		Weight
Model No.	Alum.	Steel	Reach	Gap	Height	Diameter	Force	Travel	Length	w/Yoke
MP-2144A-112	1/8"		1-1/2"	1-5/8"			3000 lbs.	5/8"	9-3/16"	3.75 lbs.
MP-2144A-214	1/8"	3/32"	2-1/4"	2-1/8"	7/8"	0.187"	2200 lbs.	7/8"	10-1/8"	4.25 lbs.
MP-2144A-3	3/32"		3"	2-1/8"			1800 lbs.	1-1/4"	10-7/8"	4.75 lbs.

Tandem Compression Riveters, "Alligator" Yoke

	Rivet C	apacity	Yoke	Yoke	Closed	Shank	Max.	Max.		Weight
Model No.	Alum.	Steel	Reach	Gap	Height	Diameter	Force	Travel	Length	w/Yoke
MP-2144A-TAN-112	3/16"	5/32"	1-1/2"	1-5/8"			6000 lbs.	5/8"	12"	5.50 lbs.
MP-2144A-TAN-214	5/32"	1/8"	2-1/4"	2-1/8"	7/8"	0.187"	4300 lbs.	7/8"	13"	6.00 lbs.
MP-2144A-TAN-3	1/8"	3/32"	3"	2-1/8"			3400 lbs.	1-1/4"	13-3/4"	6.25 lbs.

Michigan Pneumatic

"C" Yoke Riveters

Specially designed for airplane construction to ensure fast, economical riveting where two-man operation is impractical. Features strong, steady, silent squeeze action, which is easily controlled for a large variety of rivets. Ideal for dimpling, punching, stamping and pressing. Widely used for truck, bus and automotive applications. Extra powerful, portable tandem cylinder also available with double the compressive force for larger riveting capacity. Parts are interchangeable with Chicago Pneumatic 0214-C series riveters.



Model MP-2144C-TAN-112



Compression Riveters, "C" Yoke

	,									
	Rivet C	Capacity	Yoke	Yoke	Closed	Shank	Max.	Max.		Weight
Model No.	Alum.	Steel	Reach	Gap	Height	Diameter	Force	Travel	Length	w/Yoke
MP-2144C-112 MP-2144C-2	1 (0)	0./00#	1-1/2" 2"	4 4 (41)	44 (40)	0.407"	0000 !!	0 (4 0 !!	10.5/10!!	4.5.11
MP-2144C-212 MP-2144C-3	1/8"	3/32"	2-1/2" 3"	1-1/4"	11/16"	0.187"	3000 lbs.	9/16"	10-5/16"	4.5 lbs.

Tandem Compression Riveters. "C" Yoke

random Compressio	,	•								
	Rivet C	apacity	Yoke	Yoke	Closed	Shank	Max.	Max.		Weight
Model No.	Alum.	Steel	Reach	Gap	Height	Diameter	Force	Travel	Length	w/Yoke
MP-2144C-TAN-112			1-1/2"							
MP-2144C-TAN-2 MP-2144C-TAN-212	3/16"	5/32"	2" 2-1/2"	1-1/4"	11/16"	0.187"	6000 lbs.	9/16"	14"	5.5 lbs.
MP-2144C-TAN-3			3"							

Rivet Squeezers



"Alligator" Yoke Riveters

Designed for one-man operation to increase productivity where costly two-man riveting was once done. Used in high volume riveting applications. Capable of accurately squeezing a large variety of solid, tubular and semi-tubular rivets in aircraft, truck, bus, boat, toy and automotive component applications. A tandem cylinder doubles the compressive force of the standard tool, allowing the operator to upset larger size rivets, as well as rivets made of stronger material. All models: Plain backhead; 1/4"
(NPTF) air inlet thread. MP-351: Short stroke adjustment; CR-1 rivet shank holes. Model





Compression Riveters, "Alligator" Yoke

351FCT08 foot pedal control available.

	Rivet C	apacity	Yoke	Yoke	Closed	Shank	Max.	Max.		Weight
Model No.	Alum.	Steel	Reach	Gap	Height	Diameter	Force	Travel	Length	w/Yoke
MP-351A-918	1/8"	3/32"	9-1/8"	2-3/16"	3/4"		3000 lbs.	1-11/16"	25-3/4"	26.25 lbs.
MP-351A-7	1/8"	3/32"	7"	2"	1-1/2"	0.187"	3000 lbs.	1-11/16"	23-5/8"	24.25 lbs.
MP-351A-5	1/8"	3/32"	5"	1-5/8"	7/8"	0.107	3400 lbs.	1-3/8"	21-5/8"	19.75 lbs.
MP-351A-278	5/32"	1/8"	2-7/8"	1-5/8"	7/8"		5200 lbs.	5/8"	19-1/2"	15.75 lbs.

Tandem Compression Riveters, "Alligator" Yoke

	Rivet C	apacity	Yoke	Yoke	Closed	Shank	Max.	Max.		Weight
Model No.	Alum.	Steel	Reach	Gap	Height	Diameter	Force	Travel	Length	w/Yoke
MP-351A-TAN-918	3/16"	5/32"	9-1/8"	2-3/16"	3/4"		6000 lbs.	1-11/16"	30"	29.00 lbs.
MP-351A-TAN-7	3/16"	5/32"	7"	2"	1-1/2"	0.187"	6000 lbs.	1-11/16"	27-7/8"	27.00 lbs.
MP-351A-TAN-5	3/16"	5/32"	5"	1-5/8"	7/8"	0.167	6800 lbs.	1-3/8"	25-7/8"	22.50 lbs.
MP-351A-TAN-278	1/4"	3/16"	2-7/8"	1-5/8"	7/8"		10400 lbs.	5/8"	23-3/4"	18.50 lbs.

Michigan Pneumatic

"C" Yoke Riveters

Lightweight, compact, used extensively in electronic chassis, metal furniture, aircraft, automotive component, boat, truck and bus building applications. Can also be used for staking, stamping, pressing or crimping service. Air inlet swivel aids maneuverability. Squeezes uniformly every time trigger is actuated, independent of operator skill. Using a compressing tool ensures all joints are of the highest integrity. All models: Plain backhead; 1/4" (NPTF) air inlet thread. CR-1 rivet

backhead; 1/4" (NPTF) air inlet thread. CR-1 rivet shank holes; MP-351: Short stroke adjustment. Model 351FCT08 foot pedal control available.





Compression Riveters, "C" Yoke

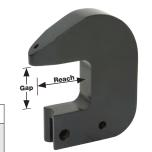
	Rivet C	apacity	Yoke	Yoke	Closed	Shank	Max.	Max.		Weight
Model No.	Alum.	Steel	Reach	Gap	Height	Diameter	Force	Travel	Length	w/Yoke
MP-351C-218	3/16"	5/32"	2-1/8"	1-3/16"	25/32"	0.187"	6000 lbs.	9/16"	17-1/2"	12.50 lbs.

Tandem Compression Riveters, "C" Yoke

	Rivet C	apacity	Yoke	Yoke	Closed	Shank	Max.	Max.		Weight
Model No.	Alum.	Steel	Reach	Gap	Height	Diameter	Force	Travel	Length	w/Yoke
MP-351C-TAN-218	1/4"	7/32"	2-1/8"	1-3/16"	25/32"	0.187"	12000 lbs.	9/16"	21-3/4"	15.25 lbs.

MP-351C & CP-0351 Series "C" Yokes

Fits standard Type 1 frame.



CP-0355 Series "C" Yokes

Includes bronze set holder bushings.



No.	Reach	Gap
P089777	2-1/8"	1-7/8"
P093213	4-1/2"	1-15/16"





No.	Reach	Gap
001	1-1/2"	1-1/4"
002	2"	1-1/4"
003	2-1/2"	1-3/8"
004	3"	1-3/8"
005	2-3/4"	1-3/16"
006	1-3/4"	1-1/4"
007	1-3/16"	1-3/16"
012XP	3"	1-1/2"





Heavy-Duty Model

No.	Reach	Gap
800	3-7/8"	1-3/16"
009	5-5/8"	1-3/16"
010	5-3/8"	1-1/4"



Heavy-Duty Model

No.	Reach	Gap
011	2-1/2"	2"
012	3"	1-1/2"
013	3"	3"
014	3"	3-1/2"
015	3-1/2"	2"

Michigan Pneumatic Model 351CON **Riveter Conversion Unit**

Conversion unit fits all "Alligator" or "C" type models MP-351 and CP-0351 compression riveters. Increases rivet capacity from 3/16" Dural to 5/16", and 5/32" steel to 1/4".







Michigan Pneumatic Model 351RY

Roof Top Rail Yoke

Fits MP-351 and CP-0351 "C" series riveters with Type 1 frames. Ideal for installing 3/16" and 1/4" rivets on most tractor trailer roof rails. Requires at least SM210 flush set for the top of yoke and choice of additional cupped rivet set to be inserted in the moving set holder.

P003092RY 5/16"-24 Bolt P073047RY 7/16"-20 Bolt P003093 5/16"-24 Nylock Nut P006315 7/16"-20 Nylock Nut



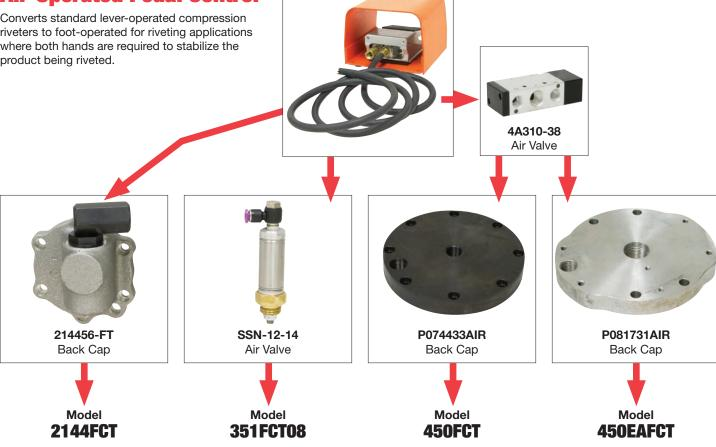
Riveter not included





Air-Operated Pedal Control

Converts standard lever-operated compression riveters to foot-operated for riveting applications where both hands are required to stabilize the product being riveted.



Can be installed on the following model riveters: MP-2144, CP-0214, USI-114 and other riveters of the same design.

Includes a 6' hose assembly from the foot pedal to the back сар.

Can be installed on the following model riveters: MP-351, CP-0351, USI-151 and APT-740.

Includes an 8' hose assembly from the foot pedal to the air valve and air intake.

Can be installed on the following model riveters: CP-0450 and USI-150.

Comes with a 10' hose assembly from the foot pedal to the air valve and a 5' hose assembly from the air valve to the back cap. Includes all necessary hardware to mount the air valve and back cap.


Can be installed on the following model riveters: CP-0450EA, USI-150EA and Zephyr ZP450EA.

Comes with a 10' hose assembly from the foot pedal to the air valve and a 5' hose assembly from the air valve to the back cap. Includes all necessary hardware to mount the air valve and back cap.

Michigan Pneumatic Model P078666G **Cable-Operated Pedal Control**



Michigan Pneumatic Model P078214G **Cable-Operated Pedal Control**



Michigan Pneumatic Model 2144APS

Air-Operated, Foot-Controlled Pedestal Stand

The 2144APS Pedestal Stand is used with the MP-2144, CP-214, or U.S. 114 Compression Riveters. This Bench Top Stand comes with the 2144FCT Air Foot Pedal Control Assembly that has a 6 ft. hose and has a working height of 12". This provides a hands-free option where components require both hands for stability.



Riveter not included.

Michigan Pneumatic Model 351APS

Air-Operated, Foot-Controlled Pedestal Stand

The 351APS pedestal stand is used with the CP-0351, U.S. 151, or APT 740 Compression Riveters. This stand comes with the 351FCT08 Air Foot Pedal Control Assembly that has 8 ft. hoses

and has a working height of 41". This provides a handsfree option where components require both hands for stability.



Michigan Pneumatic

CP-0450 Pressure Pad Dolly



Model No.	Description
P078691	3/8" Pressure Pad Dolly
P078692	1/2" Pressure Pad Dolly

Michigan Pneumatic

CP-0450EA Shank Adapters

Allows standard CP-0450EA riveter to accept MP-351 & CP-0351 rivet squeezer rivet sets.



Model No.	Description
P081392	0.1875" Shank adapter
P081393	0.250" Shank Adapter
P082189	0.3125" Shank Adapter
P082190	0.375" Shank Adapter

Michigan Pneumatic

CP-0450EA Flush Sets





Model No.	Description
P081391	23/64" Flush Set
P085110	23/64" Flush Set, 3-1/2 Long
P081390	31/64" Flush Set
P081389	39/64" Flush Set



.187" Rivet Sets

Squeeze Riveter Sets

L
1/4"
3/8"
1/2"
5/8"
3/4"



For example, to order: 3/8" Long; 1/4" Button Specify: SM201-4358

	Rivet Diameter						
Description	3/32"	1/8"	5/32"	3/16"	1/4"		
Round AN430	4303	4304	4305	4306	4308		
Flat AN442	4423	4424	4425	4426	4428		
Brazier AN455	4553	4554	4555	4556	4558		
Mod. Brazier AN456	4563	4564	4565	4566	4568		
Universal AN470	4703	4704	4705	4706	4708		
Button AN435	4353	4354	4355	4356	4358		

Flush Sets

No.	L
SM210	1/8"
SM211	1/4"
SM212	3/8"
SM213	1/2"
SM214	5/8"
SM215	3/4"
SM217	1"



Tubular Rivet Set

No.	L
SM200	1/4"
SM201	3/8"
SM202	1/2"
SM203	5/8"
SM204	3/4"



Spacer Shims

No.	Α
SM-S0	1/64" (0.0156")
SM-S1	1/32" (0.0312")
SM-S2	1/16" (0.0625")



Tubular AN-450

Rivet Diameter							
3/32" 1/8" 5/32" 3/16" 1/4"							
4503	4504	4505	4506	4508			

.250"/.312"/.375" Rivet Sets Squeeze Riveter Sets

Rivet sets can be furnished in 1/4", 3/8", 1/2", 5/8" and 3/4" lengths and shank sizes. Please specify shank size, length and rivet.

For example, to order: 1/4" Long; 1/8" Universal Specify: SM220-4704

	Rivet Diameter						
Description	3/32"	1/8"	5/32"	3/16"	1/4"	5/16"	3/8"
Round AN430	4303	4304	4305	4306	4308	43010	43012
Flat AN442	4423	4424	4425	4426	4428	44210	44212
Brazier AN455	4553	4554	4555	4556	4558	45510	45512
Mod. Brazier AN456	4563	4564	4565	4566	4568	45610	45612
Universal AN470	4703	4704	4705	4706	4708	47010	47012
Button AN435	4353	4354	4355	4356	4358	43510	43512

.250 Shank

No.		L
	SM220	1/4"
	SM221	3/8"
	SM222	1/2"
	SM223	5/8"
	SM224	3/4"

.312 Shank

No.	L
SM240	1/4"
SM241	3/8"
SM242	1/2"
SM243	5/8"
SM244	3/4"

.375 Shank

No.	L
SM260	1/4"
SM261	3/8"
SM262	1/2"
SM263	5/8"
SM264	3/4"



Flush Sets



.250 Shank

No.	L
SM230	1/8"
SM231	1/4"
SM232	3/8"
SM233	1/2"
SM234	5/8"
SM235	3/4"
SM236	7/8"
SM237	1"

.312 Shank

No.	L
SM250	1/8"
SM251	1/4"
SM252	3/8"
SM253	1/2"
SM254	5/8"
SM255	3/4"
SM256	7/8"
SM257	1"

.375 Shank

No.	L
SM270	1/8"
SM271	1/4"
SM272	3/8"
SM273	1/2"
SM274	5/8"
SM275	3/4"
SM276	7/8"
SM277	1"

Some rivet/flush sets may require a six-piece minimum order. Please call for availability.

One Shot & Specialty Hammers





Michigan Pneumatic Model MP-AH15

Palm Hammer

Lightweight, palm-size air hammer replaces a variety of cumbersome hammers. Equipped with T-15-M plastic tip standard. Other interchangeable tips available in plastic, steel and aluminum.

Height	3-5/8"	Weight	2 lbs.	Air Inlet	1/4" NPT
T-15-ST	T-15-AL	T-15-H	T-15-M	T-15-S	T-15-SS
Steel	Aluminum	Hard Plastic	Med. Plastic	Soft Plastic	Super-Soft Plastic



Michigan Pneumatic Model MP-RH20 & MP-RH80

One Shot Hammers

One shot hammer for delicate operations requiring lower power, including the insertion of pins, bushings, collarcaps, oil seals, etc. Each lever pull delivers a single blow of precise power. The force of the hit can be regulated by adjusting the air pressure. RH8023 Snap Rivet Retainer

RH8029

Snap Rivet

Model No.	Power	Length	Weight	Air Inlet Thread	Avg. Air Consumption
MP-RH20 MP-RH80	0.23 kgf-m 0.32 kgf-m	8-3/8" 10"	2.00 lbs. 2.86 lbs.	1/4" MPT	0.008 cf/stroke 0.023 cf/stroke

Michigan Pneumatic Model MP-RH90 & MP-RH100Z

One Shot Hammers

RH100Z-28

DH1007-20

Heavy-duty, hammer for the insertion of pins, bushings, collarcaps, oil seals, etc., requiring greater power. Each lever pull delivers a single powerful blow. Air pressure can be adjusted to regulate the force of each blow.

RH8029



RH 1002-29		Sliap nivet ni	<u>ig</u>			
	Model No.	Power	Length	Weight	Air Inlet Thread	Avg. Air Consumption
	MP-RH90 MP-RH1000Z	0.60 kgf-m 0.90 kgf-m	12-29/32" 12-23/32"	3.53 lbs. 3.86 lbs.	1/4" MPT	0.042 cf/stroke 0.053 cf/stroke

Michigan Pneumatic Model MP-PRT20B

Snap Rivet Retainer

Span Divot Dina

One Shot Hammer

Straight hammer designed to insert roll and spring pins with one blow. Features ball type retainer for easy chisel removal and padded hand grip for operator comfort. Equipped with blank chisel.

PHT-0019 Blank Chisel

PHT-0099 3/4" Round Face Blank Chisel

Piston Stroke 3-1/4"	Length11-3/8"
Bore1"	Weight3.85 lbs.
Shank Diameter3/8"	Air Inlet Thread1/4"



Michigan Pneumatic Model MP-PHT10B

One Shot Hammer

Pistol one-shot hammer with quick change retainer. Features a bail type hanger and ball type retainer. Special chisels can be manufactured with different length ball grooves to increase the travel distance or throw of the chisel. Equipped with blank chisel.

PHT-0019 Blank Chisel

PHT-0099 3/4" Round Face Blank Chisel

Piston Stroke 3-1/4"	Length9-3/4"
Bore1"	Weight3.30 lbs.
Shank Diameter3/8"	Air Inlet Thread1/4"



Pin Riveter & Automotive Air Hammer





Michigan Pneumatic Model MP-G43H

Pin Riveter

Used for fine riveting applications such as very small rivets, brads, tacks and screws, and light peening and scaling applications. Can also be used for seating press-fit drive studs, drive screws and spring pins. Ideal for straightening shafts and broaches. Available with 3/8" hex shank sets only.

PR043H004 Hex Driver

Blows Per Minute	9000	Length	6"
Rivet Capacity	1/16"	Weight	13 oz.
Stroke	1/2"	Air Inlet Thread	1/4"





Michigan Pneumatic Model MP-T26

Stone Tool

Carving hammer suitable for marble dressing, facade scaling and ornamental stone. Low air consumption, easy handling and high output makes this tool very practical.

971CC	1" Wide Chisel	889MC	1/2" Machine Chisel
972CC	1-1/4" Wide Chisel	939MP	3/4" 9-pt. Tool

	Length
Blows Per Minute 3500	Air Inlet Thread1/4"

Chisel not included



Michigan Pneumatic Model MP-5145-ST

Air Hammer - Heavy Hitting

Features an independent power regulator, "teasing" throttle for operator control, and a one-piece metal motor housing for long life. Ideal for panel cutting and muffler removal. **0.401 shank.**

Piston Stroke 2-5/8"	Weight3.5 lbs.
Blows Per Minute 3500	Air Inlet Thread1/4"
Length 6-3/4"	Avg. Air Consumption 4 cfm



Michigan Pneumatic Model MP-1020-F

Air Hammer - Heavy Hitting

Designed for heavy-duty mechanical work. Cuts rivets off ball joints, shackle pins, universal joints, king pins, etc. Used for ripping, punching and driving. Features a durable, lightweight nylon handle. **0.401 shank. Made in U.S.A.**

Piston Stroke 2-3/4"	Weight2.625 lbs.
Blows Per Minute 3700	Air Inlet Thread1/4"
Length 6-1/4"	Avg. Air Consumption 4 cfm



Michigan Pneumatic Model MP-1010-F

Air Hammer - Extra Heavy-Duty

Designed for heavy-duty mechanical work. Cuts rivets off ball joints, shackle pins, universal joints, king pins, etc. A heavy-duty tool for heavy jobs. Features a durable, lightweight nylon handle. **0.401 shank. Made in U.S.A.**

Piston Stroke3"	Weight3.25 lbs.
Blows Per Minute 2600	Air Inlet Thread1/4"
Length 7-1/2"	Avg. Air Consumption 4 cfm

Aircraft Riveters





These rivet hammers are among the most popular for aircraft riveting. Easily controlled, slow, heavy blows deliver just the right impact to form the rivet head without excessively work hardening the rivet or stretching the surrounding metal. Also handy for light chipping, scraping, metal cutting, peening and other hammering applications. All riveters are equipped with quick change and beehive retainer springs and feature removable front bushings.

Most parts are interchangeable with Chicago Pneumatic 2X, 3X, 4X and CP-4444 series riveters.



Model No.	Style	Dural Capacity	Steel Capacity	Bore & Stroke	Blows Per Minute	Shank Diameter	Length w/Retainer	Weight	Air Inlet Thread	Avg. Air Consumption
MP-9501X-SK	Offset Grip	5/32"	1/8"	9/16" x 1-3/8"	2850	0.401	5"	2.20 lbs.	1/4"	4 cfm
MP-2X-ST MP-20X MP-20XBU MP-20XG	Offset Grip Offset Grip Pushbutton Pistol Grip	1/8"	3/32"	1/2" x 2-1/4"	2580	0.401	6-11/16" 6-11/16" 8" 9-3/16"	2.25 lbs. 2.25 lbs. 2.00 lbs. 3.88 lbs.	1/4"	4 cfm
MP-3X-ST MP-30X MP-30XBU MP-30XG	Offset Grip Offset Grip Pushbutton Pistol Grip	3/16"	5/32"	1/2" x 2-7/8"	2160	0.401	7-5/16" 7-5/16" 8-5/8" 10-13/16"	2.30 lbs. 2.30 lbs. 2.50 lbs. 4.00 lbs.	1/4"	4 cfm
MP-4X-ST MP-40X MP-40XBU MP-40XG	Offset Grip Offset Grip Pushbutton Pistol Grip	1/4"	3/16"	1/2" x 3-1/16"	1740	0.401	8-5/16" 8-5/16" 9-5/8" 10-13/16"	2.75 lbs. 2.75 lbs. 2.50 lbs. 4.50 lbs.	1/4"	4 cfm
NBH-400	Offset Grip	1/4"	3/16"	1/2" x 3-3/4"	1600	0.401	8-3/4"	3.10 lbs.	1/4"	4 cfm

Optional Handles







Pushbutton

Pistol Grip (Gooseneck)

Aircraft Riveters





These rivet hammers are among the most popular for aircraft riveting. Easily controlled, slow, heavy blows deliver just the right impact to form the rivet head without excessively work hardening the rivet or stretching the surrounding metal. Also handy for light chipping, scraping, metal cutting, peening and other hammering

applications. All riveters are equipped with quick change and beehive retainer springs and feature removable front bushings. Most parts are interchangeable with Chicago Pneumatic 5X, 7X, 9X and CP-4447 series riveters. A 0.401 shank bushing, part no. HG-50215.401, also available for all 0.498 shank tools below.

Model No.	Style	Dural Capacity	Steel Capacity	Bore & Stroke	Blows Per Minute	Shank Diameter	Length w/ Retainer	Weight	Air Inlet Thread	Avg. Air Consumption
MP-5X-ST MP-50X MP-50XG	Offset Grip Offset Grip Pistol Grip	1/4"	1/4"	3/4" x 2-11/16"	1560	0.498	8-15/16" 8-15/16" 12-3/4"	4.75 lbs. 4.75 lbs. 7.00 lbs.	1/4"	6 cfm
MP-70X MP-70XG	Offset Grip Pistol Grip	3/8"	5/16"	3/4" x 5-13/16"	900	0.498	11-15/16" 14-1/2"	6.00 lbs. 8.25 lbs.	1/4"	6 cfm
NBH-600A	Offset Grip	5/16"	1/4"	3/4" x 2-11/16"	1500	0.498	9-5/8"	4.40 lbs.	1/4"	6 cfm
MP-90X MP-90XG	Offset Grip Pistol Grip	5/16"	1/4"	3/4" x 3-7/8"	1140	0.498	10" 13-3/8"	5.45 lbs. 6.95 lbs.	1/4"	6 cfm

Needle Scaler Attachment

For standard 0.498" shank riveters.
3mmx12 Replacement Needles



Nail Driving Attachments

Ideal for dry dock construction, retaining wall construction, decks, fences and beam construction. Designed to increase production while reducing operator fatigue.







P042448

SD60-149A

P047810

Model No.	Shank Diameter	Max. Nail Head Diameter	Retainer Type	Length	Weight
P042448 SD60-149A P047810	0.498	9/16" 3/4" 7/8"	Double Spring Solid Steel w/Nylon Insert Double Spring	2-3/8" 2-3/8" 2-3/4"	1.13 lbs. 1.00 lb. 1.25 lbs.

Riveter & Air Hammer Accessories

Michigan Pneumatic

Heavy-Duty Industrial Quality Chisels

For .401 & .498 Shank Riveting Hammers

For all air hammers, light riveting hammers, panel cutters and zip guns with .401 and .498 Parker taper shanks. Made of high grade alloy steel and heat treated for extremely durable service.





.401" Shank

.498" Shank

Description	Specify Shank Size	.401	.498	Description	Specify Shank Size	.401	.498
7" Chisel Blank		913	963	Scraper		905	955
7" Flat Chisel		910	960	Body Ripper	X	907	-
11" Flat Chisel		910-11FC	960-12	Tapered Punch		911	961
Moil Point		940	2P21	Spoon Chisel		922	-
1-1/2" Wide		910-1.50	960-1.50	Tie Rod Tool		901TR	965TR
Chisel		010 1100	900-1.50	Bushing Remover		904	-
Muffler Cutter		908	-	Bushing Cutter & Splitter		906	964
Arvin Muffler Cutter	3	501	-	Shock Absorber	-	436	-
Single Bladed Panel Cutter		923PC	-	Body Forming Tool		2N181	-
Double Bladed Panel Cutter		909	959	Rivet & Bolt Cutter		912	962
Spot Weld Breaker	The same of the sa	914	-	Fork Chisel		903-1	968FC
Tail Pipe Cutter		902TP	-	FOIK CHISEI		903-1	900FC

*Please specify size required.

Non-Sparking .401" Shank Chisels

Beryllium copper safety chisels used for scraping and cutting applications where flammable vapors or residues are present.

Model 910-2-BC Wide Chisel

Model 909-BC Panel Cutter



Michigan Pneumatic

Retainer Springs





Beehive

Quick Change

Style	Fits Most .401 Shank	Fits Most .498 Shank	Fits CP9311, CP9314, CP711 CP714, CP715	Fits AVC26, AVC10-13	Fits Cleco G4, G6, G8
Beehive	895	898	-	-	899
Quick Change	897	896	A046094	897-TW	-

Riveter & Air Hammer Accessories



Straight Type Part No. SM10 3-1/2" SM11 5-1/2' SM12 7-1/2" SM13 10-1/21 SM14 13-1/2" SM50 3-1/2"

.401" Shank Rivet Sets For example, to order: 3-1/2" Long; 3/16" Flat

Specify: SM10-4426

_			Rivet Diameter							SM50		
	Description	1/16"	3/32"	1/8"	5/32"	3/16"	1/4"	1/4"	5/16"	3/8"		
	Round AN430	4302	4303	4304	4305	4306	4308	-	43010	43012		
	Flat AN442	4422	4423	4424	4425	4426	4428	-	44210	44212		
	Brazier AN455	4552	4553	4554	4555	4556	4558	4558	45510	45512		
	Mod. Brazier AN456	4562	4563	4564	4565	4566	4568	-	45610	45612		
	Universal AN470	4702	4703	4704	4705	4706	4708	-	47010	47012		
	Button AN435	4352	4353	4354	4355	4356	4358	-	43510	43512		

.498" Shank Rivet Sets





For example, to order: 3-1/2" Long; 5/32" Universal **Specify:** SM30-4705

		Riv	ret Diame		SM70			
Description	3/32"	1/8"	5/32"	3/16"	1/4"	1/4"	5/16"	3/8"
Round AN430	4303	4304	4305	4306	4308	-	43010	43012
Flat AN442	4423	4424	4425	4426	4428	-	44210	44212
Brazier AN455	4553	4554	4555	4556	4558	4558	45510	45512
Mod. Brazier AN456	4563	4564	4565	4566	4568	-	45610	45612
Universal AN470	4703	4704	4705	4706	4708	-	47010	47012
Button AN435	4353	4354	4355	4356	4358	-	43510	43512



0.401"	0.498"		
Shank	Shank	Diameter	Length
SM90	-	1"	2-1/2"
SM91	SM101	1"	3"
SM92	SM102	1"	5-1/2"
SM93	-	1"	7-1/2"
SM94	SM104	1-1/4"	3"
SM95	-	1-1/4"	5-1/2"
SM96	SM106	1-1/2"	3-1/8"
SM97	SM107	1-3/4"	3-1/4"
SM98	SM108	1-1/8"	2-1/4"
SM99	-	1-1/4"	2-1/4"

Some rivet/flush sets may require a six-piece minimum order. Please call for availability.

.498" to .401" Shank Adapter

For use with 0.498" riveters. This tool makes rivet set inventories interchangeable.



Safety Chuck Chisel Holder

New safety feature fits all .401 pneumatic hammers. Tighten chisel holder to lock the chisel firmly in place. Loosen the chisel holder to allow quick change of chisels.



Model 5130

Quick Change Safety Retainer

- Safe, fast and easy
- Industry's most popular chisel retainer

The retainer becomes a part of the tool and eliminates the expense and trouble of beehive and quick change springs. Accepts nonturn and turn type tools. Please specify make and model number

of hammer when ordering.

0.401 Shank:

0111 Automotive quality 3300 Industrial quality

0.498 Shank:

3200 Industrial quality



Part No.	Shank	Fits Tool
0111	0.401	Fits most Michigan Pneumatic models except MP-1010-F & MP-1020-F
3300-1	0.401	All American Pneumatic, Desouter & Superior, Ingersoll-Rand 121, 132, 772, AV10-12-13, Sioux 270-272
3300-9	0.401	Chicago Pneumatic 9311-9315, 711-715, 2X-4X, 4444, Cleco E3-E4-E15-E16, Craftsman 18800, All Dayton, Ingersoll-Rand 115, 116, 117,
3300-10	0.401	All Florida Pneumatic, Snap-On PH45-PH50
3300-U	0.401	Chicago Pneumatic 9311-9315, 711-715, Cleco E3-E4-E15-E16, Craftsman 18800, All Dayton, Ingersoll-Rand 115, 116, 117, Snap-On PH45-PH50, All Florida Pneumatic
3200-1	0.498	Ingersoll-Rand AVC-26
3200-3	0.498	Chicago Pneumatic 4447-717, 5X-9X

Needle Scaler Attachment



Planishing Hammer Accessories



Planishing Hammer Dies

Form and shape light gauge sheet metal into replacement fenders and body parts using the same industrial grade tools the professionals use. Our planishing hammer parts and accessories are designed to retrofit to an original planishing hammer, or can be used to build a new unit. The original style hammer mechanism delivers 3000 blows per minute to planish light gauge sheet metal shapes for automobile restoration and race car fabrication. Replacement dies manufactured from S-5 tool steel.

Polished Dies - Upper Long stem upper die for some CP units 528-D3 528-D6 528-D7 528-D15 528-D20 528-D30 Special Lower Die 2" 2" 2" 528-D22 528-D24

Polished Dies - Lower



Michigan Pneumatic

Planishing Hammer Parts

By popular demand, planishing hammer parts to retrofit to an original unit or to build a new hammer. Use the original style hammer mechanism that delivers 3000 blows per minute.



P074368

Return Spring

P070528EH

Exhaust Deflector

Complete Assemblies

Part No.	Description	Tool
P072340CP	Type 1 Short Cylinder Complete	CP-528, CP-522 & CP-529
P074365CP	Type 2 Long Cylinder Complete	CP-524-24 & CP-524-36

Type 1 Short Planishing Hammer Parts

<u> </u>	
Part No.	Description
P072340	Short Cylinder, Type 1
P072341	Backhead with Narrow Groove
P072342	Cylinder Coupling Sleeve
P072343	Cylinder Lock Spring
P072344	Cylinder Lock Pin (not shown)
P070805	Piston, Type 1
568-022BN70	O-Ring
568-028BN70	O-Ring (requires 3 pieces)
P070804	Return Spring (not included in assembly)
P070528EH	Exhaust Deflector (not included in assembly)

Type 2 Long Planishing Hammer Parts

Type 2 Long Flamoung Flammer Falts		
Part No.	Description	
P074365	Long Cylinder, Type 2	
P074367	Backhead with Wide Groove	
P072342	Cylinder Coupling Sleeve	
P072343	Cylinder Lock Spring	
P072344	Cylinder Lock Pin (not shown)	
P074366	Piston, Type 2	
568-022BN70	O-Ring	
568-028BN70	O-Ring (requires 3 pieces)	
P074368	Return Spring (not included in assembly)	
P070528EH	Exhaust Deflector (not included in assembly)	
P074363	Hammer Case (not included in assembly)	

P070804

Return Spring

Riveting Hammers, Busters & Accessories

Retainer Clip





P001381

Michigan Pneumatic Model MP-60R

Riveting Hammer

Medium-duty hammer recommended for riveting work on tanks, steel cars and light structural steel. Powerful, smooth running and easy to hold. Can be converted to a rivet buster with retainer for using chisels. Parts interchangeable with CP-60, 4689 series riveters.

Capacity7/8" Hot Rivets	o a constant of the constant o
Bore1-1/16"	Weight20.5 lbs.
Piston Stroke 7-5/16"	Shank Diameter1.217"
Blows Per Minute 1320	Air Inlet Thread3/8"



Michigan Pneumatic Model MP-80RB

Rivet Buster

Powerful rivet buster can be used for cutting large rivets and bolts. Great for heavy-duty chipping in construction applications. Equipped with retainer parts and spring. Can be converted to a riveter for using rivet sets by removing the retainer accessories and adding a P001381 retainer clip. Parts interchangeable with CP-80, 4689 series riveters.

Capacity1-1/8" Hot Rivets	Length22"
Bore1-1/16"	Weight24 lbs.
Piston Stroke 9-1/2"	Shank Diameter1.217"
Blows Per Minute 1200	Air Inlet Thread3/8"



Michigan Pneumatic Model MP-90RBHDCC

Rivet Buster

Heavy-duty riveter will drive hot rivets up to 1-1/4" diameter. Sizes designed for light and medium riveting work also available. Suited for general construction work and pipe lines. Can be converted to a riveter for using rivet sets by removing the retainer accessories and adding a P001381 retainer clip. Parts interchangeable with CP-90, 4689 series riveters.

Capacity1-1/4" Hot Rivets	Length20-9/16"
Bore1-1/16"	Weight23 lbs.
Piston Stroke10"	Shank Diameter1.217"
Blows Per Minute 1020	Air Inlet Thread3/8"

Riveting Hammer Accessories

Fits 1.217 Shank Hammers



DEL121712ND Nail Driver



DEL121734ND Nail Driver



160-2.445 Retainer (uses 1194-2 & 194 Lock Springs)



P001381 Retainer Clip



Flush Rivet Sets

Part No.	Face Dia. (A)
DEL1551	1-1/4"
DEL1552	1-3/8"
DEL1553	1-5/8"
DEL1554	1-3/4"
DEL1555	2"



Buttonhead Rivet Sets

buttonnead Rivet Sets		
Part No.	Rivet Size	Cup Dia. (B)
DEL1502	7/16"	11/16"
DEL1503	1/2"	25/32"
DEL1505	5/8"	1"
DEL1506	11/16"	1-3/32"
DEL1507	3/4"	1-3/16"
DEL1508	13/16"	1-9/32"
DEL1509	7/8"	1-3/8"
DEL15010	15/16"	1-15/32"
DEL15011	1"	1-19/32"
DEL15013	1-1/8"	1-3/4"
DEL15015	1-1/4"	2"

105

Rivet Busters

Lower Sleeve

Lock Spring

Retainer

Rubber Bumper

2103

2104

2194

2190-2.557





Michigan Pneumatic Model MP-4181-USA-NEP

Rivet Buster

Ideal for cutting large rivets, concrete demolition, and heavy-duty chipping work in maintenance and construction. Features a Boyer spool valve to deliver smooth power in any operating position. Equipped to accept 2000 series jumbo chisels. Optional T-handle #0448051-C available. Model MP-4181T-USA-NEP with trenching handle available.

	Length26"
Bore1-3/16"	Weight34.5 lbs.
Piston Stroke11"	Shank Diameter1.5"
Blows Per Minute 720	Air Inlet Thread3/8"

Michigan Pneumatic Model MP-4181RB-8

Rivet Buster

Ideal for cutting large rivets, concrete demolition, heavy-duty chipping work in maintenance and construction. Great for overhead bridge and parking deck concrete repair and demolition work. Features Boyer spool valve to deliver smooth power in any operating position. Equipped to accept 2000 series jumbo chisels. Optional T-handle #0448051-C available. Model MP-4181T-8 with trenching handle available.

2101	Upper Sleeve
2103	Lower Sleeve
2104	Rubber Bumper
2194	Lock Spring
2190-2-557	Retainer

Capacity	Length23" Weight31.25 lbs.
Piston Stroke8"	Shank Diameter



Michigan Pneumatic Model MP-4181RB

Rivet Buster

Ideal for cutting large rivets, concrete demolition, and heavy-duty chipping work in maintenance and construction. Features a Boyer spool valve to deliver smooth power in any operating position. Equipped to accept 2000 series jumbo chisels. Optional T-handle #0448051-C available. Model MP-4181T with trenching handle available.

2101	Upper Sleeve
2103	Lower Sleeve
2104	Rubber Bumper
2194	Lock Spring
2100-2 557	Retainer

Capacity1" Rivets	Length26"
Bore1-3/16"	Weight34.5 lbs.
Piston Stroke11"	Shank Diameter1.5"
Blows Per Minute 720	Air Inlet Thread3/8"



Michigan Pneumatic Model MP-RB90-J

Rivet Buster

Powerful, hard hitting hammer is ideal for cutting bolts and rivet heads. Great for heavy-duty chipping and nail driving. Simple removal of retainer and parts converts tool to a riveter for using rivet sets. Jumbo Model MP-RB91-J with 1.5" shank comes equipped with 2101, 2103, 2104, 2194 & 2190-2.400 accessories to accept 2000 series jumbo chisels.

MP-RB90-J (only):

1502	Upper Sleeve
1302	Opper Sieeve
1504	Lower Sleeve
1505	Rubber Bumper
194	Lock Spring
190-2-400	Retainer

Capacity1-1/4" Hot Rivets	Length 20-1/4"
Bore1-1/16"	Weight23 lbs.
Piston Stroke9"	Shank Diameter1.217"
Blows Per Minute 950	Air Inlet Thread3/8"

Rivet Busters





Michigan Pneumatic Model MP-633 Model MP-633-NEP

Rivet Buster

Ideal for construction, ship building and heavy machinery. Designed to deliver slow, heavy blows. Equipped to accept 2000 series jumbo chisels.

Model MP-633-NEP features a non-ejectable piston.

2101	Upper Sleeve
2103	Lower Sleeve
2104	Rubber Bumper
2194	Lock Spring
2190-2.557	Retainer

Capacity3/4"	Length20-1/2"
Bore1-3/16"	Weight27.5 lbs.
Piston Stroke6"	Shank Diameter1.5"
Blows Per Minute 1100	Air Inlet Thread3/8"



Michigan Pneumatic Model MP-133

Model MP-133-NEP

Rivet Buster

Heavy-duty hammer recommended for steel cars and light structural work. Ideal for bridge deck repair and rivet work on underground tanks. **Equipped** to accept 2000 series jumbo chisels. **Model MP-133-NEP features** a non-ejectable piston.

2101	Upper Sleeve
2103	Lower Sleeve
2104	Rubber Bumper
2194	Lock Spring
1851	Retainer

Capacity7/8"	Length22"
Bore1-3/16"	Weight30 lbs.
Piston Stroke8"	Shank Diameter1.5"
Blows Per Minute 960	Air Inlet Thread3/8"



Michigan Pneumatic Model MP-1133 Model MP-1133-NEP

Rivet Buster

Powerful long stroke hammer has the ability to perform all extra heavy-duty demolition applications. Ideal for cutting large rivets, bolts and underground tanks. Equipped to accept 2000 series jumbo chisels. Model MP-1133-NEP features a non-ejectable piston.

2101	Upper Sleeve
2103	Lower Sleeve
2104	Rubber Bumper
2194	Lock Spring
1851	Retainer

Capacity1"	Length25"
Bore1-3/16"	Weight34 lbs.
Piston Stroke11"	Shank Diameter1.5"
Blows Per Minute 850	Air Inlet Thread3/8"



Michigan Pneumatic Model MP-RB900I-J Model MP-RB910I-J

Rivet Buster

Powerful hammer for concrete demolition, cutting bolts and rivet heads. Additional applications include heavy-duty chipping and nail driving. Features a D-handle with inside trigger and built-in oil reservoir. **Jumbo Model MP-RB910I-J with 1.5" shank comes equipped with 2101, 2103, 2104, 2194 & 2190-2.400** accessories to accept 2000 series jumbo chisels.

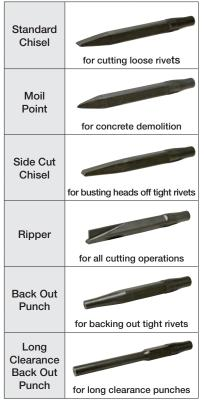
MP-RB900I-J (only):

1502	Upper Sleeve
1504	Lower Sleeve
1505	Rubber Bumper
194	Lock Spring
100-2 400	Retainer

Capacity1-1/4"	Length20-1/2"
Bore1-1/16"	Weight24 lbs.
Piston Stroke9"	Shank Diameter1.217"
Blows Per Minute 900	Air Inlet Thread3/8"

Rivet Buster Accessories

Rivet Buster Chisels 1500 series and 2000 series chisels and accessories



			2000 Series
		1500 Series	Jumbo Extra
Type	Length	Heavy-Duty	Heavy-Duty
	9"	1506	2005
Standard Chisel	12"	1506-12	2005-12
	18"	1506-18	2005-18
	9"	1512	2011
Moil Point	12"	1512-12	2011-12
	18"	1512-18	2011-18
	9"	1507	2006
Side Cut Chisel	12"	1507-12	2006-12
	18"	1507-18	2006-18
Ripper	9"	1511	2010
3/8" Back Out Punch	9"	1515	-
	9"	1516	2019
1/2" Back Out Punch	9"	1524-4LC	-
1/2 Back Out Pulicii	11"	1524-6LC	-
	13"	1524-8LC	-
	9"	1508	2007
5/8" Back Out Punch	9"	1520-4LC	2024-4LC
5/6 Back Out Pulicii	11"	1520-6LC	2024-6LC
	13"	1520-8LC	2024-8LC
	9"	1509	2008BP
3/4" Back Out Punch	9"	1521-4LC	2025-4LC
3/4 Back Out Fulicii	11"	1521-6LC	2025-6LC
	13"	1521-8LC	2025-8LC
	9"	1510	2009
7/8" Back Out Punch	9"	1522-4LC	2026-4LC
7/6 Back Out Functi	11"	1522-6LC	2026-6LC
	13"	1522-8LC	2026-8LC
	9"	1517	2020
1" Back Out Punch	9"	1525-4LC	2028-4LC
	11"	1525-6LC	2028-6LC
	13"	1525-8LC	2028-8LC
	9"	-	2021BP
1-1/8" Back Out Punch	9"	-	2029-4LC
1-1/0 Dack Out Funch	11"	-	2029-6LC
	13"	-	2029-8LC
		Dolo	nor Dordo



2000 Series Side Cut Chisel

Туре	Length	Model No.
Side Cut Chisel	9"	276-AC



2000 Series Non-Sparking Ripper

Туре	Length	Model No.
Non-Sparking Ripper	9-1/2"	295BC




2000 Series Wide Chisels

Туре	Length	Model No.
2-1/2" Wide Chisel	15"	5602



Rail Road Spike Driver

Туре	Length	Model No.
1-1/2" Shank Spike Driver	8"	115SD



Chisel, Sleeves and **Bumper Assembly**



Type

Lower Sleeve (split)

Safety Retainer

Lock Spring

Upper Sleeve

Lower Sleeve

Poly Bumper

Rubber Bumper

Retainer **Lock Spring**

1500 Series Replacement Retainer Parts



Model No.

190 Series

194

1502

1504

1505

1504S

1505P



Retainer Parts



0000 Carias





Upper Sleeve Lower Sleeve

Rubber Bumper

2000 Series Replacement Retainer Parts	
Туре	Model No.
Safety Retainer	2190 Series
Lock Spring	2194
Upper Sleeve	2101
Lower Sleeve	2103
Lower Sleeve (split)	2103S
Rubber Bumper	2104
Poly Bumper	2104P

#2035 Conversion Kit

Converts all rivet busters with 190 retainer to take 2000 Series jumbo extra heavy-duty tools without a new hammer or retainer.

Description	Model No.
Upper Sleeve	2000
Lower Sleeve	2003
Rubber Bumper	1505
Complete Kit	2035

Rivet Buster Retainers - for other manufacturers

	Tor other manan	aotaioio
Model No.	Fits Tool	"B"
190-2.400	Jet RB-90, MP-RB90-J	2.400"
190-2.445	CP-40, 50, 60, 80, 90	2.445"
2190-2.557	CP-4181, MP-4181	2.557"
2190-2.565	Toku RB-110	2.565"
2190-2.400	Jet RB-91, MP-RB91-J	2.400"
2190-2.445	CP-40, 50, 60, 80, 90	2.445"
2190-2.385	Thor-11RB, Kent 800, 1100	2.385"
190-2.385	Thor-53, 63, 83, 93	2.385"
1851	APT-133, Thor-283	2.610"
9001-200	IR-9001	2 500"



(uses 9RB-207 Retainer Clip)

Pick & 4-Bolt Chipping Hammers





1190-SUL1 1194-2

1190-SUL1

1194-2

Retainer Retainer Spring Michigan Pneumatic Model MP-CH2R - Round Model MP-CH2H - Hex

Heavy-Duty Chipping Hammer

Four bolt design eliminates handle breakage. Includes chisel retainer and chisel retainer spring. Aluminum handle model available. Most parts interchangeable with Sullair CH series chipping hammers.

Blows Per Minute	· · · ·
Bore1-1/8" Shank Diameter:580H/.680R	Air Inlet Thread1/2" Avg. Air Consumption26 cfm



Michigan Pneumatic Model MP-CH3R - Round Model MP-CH3H - Hex

Heavy-Duty Chipping Hammer

Four bolt design eliminates handle breakage. Includes chisel retainer and chisel retainer spring. Aluminum handle model available. Most parts interchangeable with Sullair CH series chipping hammers.

Stroke Bore	Per Minute	3-3/4" 1-1/8"	Length Weight Air Inlet Thread Avg. Air Consumption	18.5 lbs. 1/2"
----------------	------------	------------------	-----------------------------------------------------	-------------------



Retainer

Retainer Spring

Michigan Pneumatic Model MP-CH4R - Round Model MP-CH4H - Hex

Heavy-Duty Chipping Hammer

Four bolt design eliminates handle breakage. Includes chisel retainer and chisel retainer spring. Aluminum handle model available. Most parts interchangeable with Sullair CH series chipping hammers.

Blows Per Minute1700	Length16-1/2"
Stroke4-1/4"	Weight19.5 lbs.
Bore1-1/8"	Air Inlet Thread1/2"
Shank Diameter:580H/.680R	Avg. Air Consumption33 cfm



CP-4100-2R

Chicago Pneumatic Model CP-4100-2R - Round Model CP-4100-2H - Hex

Pick Hammer

Ideal for metal removal in foundries, petro-chemical plants, fabrication shops and shipyards. Features a simplate valve for smooth, powerful operation.

Uses round collar moil points and narrow chisels only.

Blows Per Minute3000	Length13"
Stroke2-1/2"	Weight5.25 lbs.
Bore3/4"	Air Inlet Thread3/8"
Shank Diameter:0.580H/0.680R	Avg. Air Consumption16 cfm



Chicago Pneumatic Model CP-4100-3H - Hex

Pick Hammer

Powerful, lightweight tool is ideal for use in horizontal and overhead demolition of concrete, stone and masonry structures. Also well suited for metal removal in foundries, petro chemical plants, fabrication shops and shipyards. Features a simplate valve for smooth, powerful operation. **Uses round collar 0.580 hex shank moil points and narrow chisels only.**

	Length15" Weight6.125 lbs.
Bore3/4"	Air Inlet Thread3/8"
Shank Diameter: 0.580H	Avg. Air Consumption16 cfm

Retainer Type Chipping Hammers







Michigan Pneumatic Model MP-4113R - Round Model MP-4113H - Hex

Mini Chipping Hammer

Compact, lightweight chipping hammer designed for working in tight spaces or small enclosures. Smooth throttle, easy to hold, and powerful for its size. **Please specify hex or round shank.**

1	1	90-1.655
1	1	94-2

Retainer Retainer Spring

Blows Per Minute 3200	Length w/Retainer12-3/4"
Stroke1.8"	Weight w/Retainer7.9 lbs.
Bore	Air Inlet Thread3/8"





Michigan Pneumatic Model MP-1100R - Round Model MP-1100H - Hex

Retainer Chipping Hammer

Lightweight, durable, medium-duty tools designed for cleaning castings, bushing concrete, and cutting or chipping masonry materials of all types. Ideal for shipyards, foundries and contractors. Parts are interchangeable with CP-9362, 3 and 4 series chippers. Please specify hex or round shank.

1190-MPT1 1194-2

Retainer Retainer Spring

Blows Per Minute 2800	Length w/Retainer13-1/2"
Stroke1"	Weight w/Retainer14.75 lbs.
Bore1-1/8"	Air Inlet Thread3/8"





Michigan Pneumatic Model MP-2200R - Round Model MP-2200H - Hex

Retainer Chipping Hammer

Lightweight, durable, medium-duty tools designed for cleaning castings, bushing concrete, and cutting or chipping masonry materials of all types. Ideal for shipyards, foundries and contractors. Parts are interchangeable with CP-9362, 3 and 4 series chippers. Please specify hex or round shank.

1190-MPT1 1194-2 Retainer Retainer Spring

Blows Per Minute 2150	Length w/Retainer15-1/2"
Stroke2"	Weight w/Retainer15.75 lbs.
Bore1-1/8"	Air Inlet Thread3/8"



Michigan Pneumatic Model MP-3300R - Round Model MP-3300H - Hex

Retainer Chipping Hammer

Ideal for medium to heavy-duty chipping jobs. Great for paper stripping and weld destruct applications. Heat treated pistons and barrels resist wear and add longevity. Parts are interchangeable with CP-9362, 3 and 4 series chippers. Please specify hex or round shank.

1190-MPT1 1194-2 Retainer Retainer Spring

Blows Per Minute 1900	Length w/Retainer16-1/4"
Stroke3"	Weight w/Retainer16.40 lbs.
Bore1-1/8"	Air Inlet Thread3/8"



1190-MPT1 Retainer 1194-2 Retainer Spring Michigan Pneumatic Model MP-4400R - Round Model MP-4400H - Hex

Retainer Chipping Hammer

Features a cast steel handle for long life and operator comfort. Designed for heavy-duty jobs where power and reliability are a must. Great for demolition, riveting and cutting steel. Parts are interchangeable with CP-9362, 3 and 4 series chippers. Please specify hex or round shank.

Blows Per Minute 1500	Length w/Retainer18-1/4"
Stroke4"	Weight w/Retainer17.70 lbs.
Bore1-1/8"	Air Inlet Thread3/8"

Industrial Chipping Hammers





1190-1.655 1194-2 Retainer Spring

Michigan Pneumatic Model MP-K2LR-RET - Round Model MP-K2LH-RET - Hex

Chipping Hammer

Smallest line of chippers featuring standard .580 hex or .680 round shank bushing. Parts interchangeable with Ingersoll-Rand K2L models. Please specify hex or round shank.

Blows Per Minute 3600	Length12"
Stroke1-3/4"	Weight8 lbs.
Bore7/8"	Air Inlet Thread1/4"



1190-MPT1 1194-2 Retainer Retainer Spring Michigan Pneumatic Model MP-100CR-RET - Round Model MP-100CH-RET - Hex

Retainer Chipping Hammers

Powerful, lightweight tools available in four sizes for chipping, beading, cleaning castings, cutting, and roughening concrete and masonry. Designed for rugged use in any application. Parts are interchangeable with Chicago Pneumatic Simplate chippers. Please specify hex or round shank.

Blows Per Minute 2800	Length w/Retainer13-3/4"
Stroke1"	Weight w/Retainer14.00 lbs.
Bore1-1/8"	Air Inlet Thread3/8"



1190-MPT1 1194-2 Retainer Retainer Spring Michigan Pneumatic Model MP-200CR-RET - Round Model MP-200CH-RET - Hex

Retainer Chipping Hammers

Excellent for chipping, scaling, cleaning work on castings, billets and paper box stripping. Smooth throttle characteristics, easy to hold, powerful for its size. Simplate valve design provides excellent controllability. Parts are interchangeable with Chicago Pneumatic Simplate chippers. Please specify hex or round shank.

Blows Per Minute 2200	Length w/Retainer14-1/2"
Stroke2"	Weight w/Retainer14.90 lbs.
Bore1-1/8"	Air Inlet Thread3/8"



1190-MPT1 1194-2 Retainer Retainer Spring Michigan Pneumatic Model MP-300CR-RET - Round Model MP-300CH-RET - Hex

Retainer Chipping Hammers

Deliver fast, powerful blows and produce maximum energy with minimal tool weight for medium to extra heavy-duty chipping. Virtually trouble free Simplate valve design. Rugged design for all heavy-duty chipping applications. Parts are interchangeable with Chicago Pneumatic Simplate chippers. Please specify hex or round shank.

Blows Per Minute 1700	Length w/Retainer16-1/2"
Stroke3"	Weight w/Retainer17.10 lbs.
Bore1-1/8"	Air Inlet Thread3/8"



1190-MPT1 1194-2

Retainer Retainer Spring Michigan Pneumatic Model MP-400CR-RET - Round Model MP-400CH-RET - Hex

Retainer Chipping Hammers

Streamlined design for heavy riveting, chipping, scaling, beading. Many different uses, including paper box stripping and cutting defective welds. Designed for rugged use in foundries and construction applications. Parts are interchangeable with Chicago Pneumatic Simplate chippers. Please specify hex or round shank.

Blows Per Minute 1450	Length w/Retainer17-3/4"
Stroke4"	Weight w/Retainer18.00 lbs.
Bore1-1/8"	Air Inlet Thread3/8"

Chipping Hammer Chisels

(H)

Oval Collar Shank Style





MPT chisels are manufactured from the finest alloys available for **Michigan Pneumatic** retainer type chippers, as well as other manufacturers chippers. Each chisel is hardened and tempered throughout to provide maximum strength and resistance to fatigue, then carefully inspected to meet the rigid **MPT** quality standards.

Round collar shank style chisels are also available. Longer lengths up to 72" are available. Please specify part number when ordering.

Plade Style		Oval Collar Retainer Type						
	Blade Style		9"	12"	18"	24"	36"	48"
Blank		Round Hex	301 302	301-12 302-12	301-18 302-18	301-24 302-24	301-36 302-36	301-48 302-48
3/4" Flat Chisel	4	Round Hex	303 304	303-12 304-12	303-18 304-18	303-24 304-24	303-36 304-36	303-48 304-48
Moil Point		Round Hex	313MP 314MP	315 316	315-18 316-18	315-24 316-24	315-36 316-36	315-48 316-48
2" Wide Scaling Chisel		Round Hex	323WC 324	323-12 324-12	323-18 324-18	323-24 324-24	323-36 324-36	323-48 324-48
2-1/2" Non-Sparking Chisel		Round Hex	323-BC -	-	-	-	-	-
3" Wide Scaling Chisel		Round Hex	323-3 324-3	323-12-3 324-12-3	-	-	-	-
5" Wide Scaling Chisel		Round Hex	FO3805 GO3805	-	-	-	-	-
Cape		Round Hex	305 306	305-12 306-12	-	-	-	-
Round Nose	Market Market	Round Hex	307 308	307-12 308-12	-	-	-	-
Diamond Point	J. J	Round Hex	309 310	309-12 310-12	-	-	-	-
Bushing Tool		Round Hex	50100 50200BT	-	-	-	-	-
Gouge		Round Hex	337 338	337-12 338-12	-	-	-	-

Chipping Hammer Accessories

開

1190 Series Solid Type Chisel Retainers



For use where frequent change of chisels is not required. Retainer must be removed from hammer barrel to change chisels. To remove retainer from hammer barrel, pull 1194 series lock spring entirely out of slot in retainer and slide retainer off barrel.

Michigan Pneumatic 1191-MPT1 Quick Change 1192-MPT1 Rapid Change



For use where frequent tool change is necessary. It is not necessary to remove retainer from hammer barrel to change tools. On the 1191 retainer, the chisel is changed by lifting the end of flat spring on outside of retainer to release lock pin, rotate tool 1/4 turn, remove tool. Insert new tool and rotate 1/4 turn. On the 1192 retainer, it is **not** necessary to lift the spring, simply rotate the chisel 1/4 turn and remove to change.

Available To Fit The Following Brands And Models:

Michigan Pneumatic

Tool Model No.	Part Number
MP-100 thru MP-400 series	1190-MPT1
MP-1100 thru MP-4400 series	1190-MPT1
MP-CH2 thru MP-CH4 series	1190-SUL1
MP-K2L series	1190-1.655
MP-4113 series	1190-1.655

Chicago Pneumatic

Tool Model No.	Part Number
CP-1-RV thru CP-4-RV Series	1190-CPT2
CP-1 CP-2A CP-3 CP-4 CP-9362 CP-9363 CP-9364	1190-CPT1
CP-4113	1190-1.692

Ingersoll-Rand

Tool Model No.	Part Number
IR-K2L	1190-1.655
IR-1 IR-2 & IR-200 IR-2A IR-3 & IR-300 IR-3A IR-4 & IR-400	1190-IRC1
IR-W1 thru IR-W4 Series	1193

Replacement Rotating Insert & Retaining Ring



1191-3 for use with 1191 Quick Change series retainer

1191-7 for use with 1192 Rapid Change series retainer

1191-4 for retaining the rotating insert on both 1191 and 1192 series retainers.

Replacement Flat Spring & Pin



1191-2 for use with 1191 Quick Change series retainer

1191-6 for use with 1192 Rapid Change series retainer

Lock Spring for All Retainers





1194-2 Heavy-Duty Wire Spring

1194-5 Solid Urethane Lock Spring

Hitch Cutter Retainer

Designed for both oval collar and round collar tools in any width blades.



1195-MPT1

Deluxe Ball Type Chisel Retainer

Designed for rapid change of tools without removing retainer from barrel. Tool is quickly changed by pulling back sleeve to unlock tool in retainer. Releasing sleeve back

to normal position locks tool in retainer. Takes both oval collar and round collar tools in any width blades.

1291-1 Sleeve 1291-2 Spring 1291-3 Balls (set of 6) 1291-4 Retainer Clip



1291-MPT1 1291-IRC2 1291-SUL2

1194-2 Heavy-Duty Lock Spring 1291-SUL2 1291-1.942

Chipping Hammers

Michigan Pneumatic

W-Style Chipping Hammer

When conventional tapered style retainer chippers fail prematurely, the acme thread style chipping hammers are put into service. The heavy-duty retainer mechanism has two sets of steel sleeves and a rubber bumper to disperse and absorb the blows of the chisel. W-style chippers use oval or round collar chisels. See page 112 for additional accessories. Please specify hex or round shank.



MP-W4RChipping Hammer (sold with retainer)

Chipping Hammer Retainer & Parts



HHW1-300 Retainer



HHW1-213 Lower Washer



R00A2-103 O-Ring



24SR-207 Retainer Spring



H3R-31 Upper Washer



H3R-203 Rubber Bumper

Chipping Hammers

Model No.	Blows Per Minute	Stroke	Bore	Length	Weight	Rec'd Hose Size	Air Inlet	Avg. Air Consumption
MP-W1R MP-W1H	2500	1"	1-1/8"	15-7/8"	14.75 lbs.	1/2"	3/8"	28 cfm
MP-W2R MP-W2H	2300	2"	1-1/8"	16-3/8"	15.50 lbs.	1/2"	3/8"	28 cfm
MP-W3R MP-W3H	1725	3"	1-1/8"	18-1/4"	16.60 lbs.	1/2"	3/8"	29 cfm
MP-W4R MP-W4H	1480	4"	1-1/8"	19-1/4"	17.50 lbs.	1/2"	3/8"	29 cfm





Michigan Pneumatic Model MP-3000C-U

Core Knock-Out Tool

Designed to remove or rattle sand, shell cores or molds from castings. Equipped with anvil, retainer and mounting brackets.

300016 Mounting Bracket Complete

Blows Per Minute 1700	Length w/Retainer14"
Stroke3"	Weight w/Mount21.75 lbs.
Bore1-1/8"	Air Inlet Thread3/8"



Michigan Pneumatic Model MP-MA1R - Round Model MP-MA1H - Hex

Chipping Hammer

You cannot afford to do overhead concrete repair work or chipping without one. Lightweight chipper for heavy-duty jobs. Parts interchangeable with MasterPower or Black & Decker models. Please specify hex or round shank.

Blows Per Minute 2800	Length w/ Retainer11-7/8"
Stroke1"	Weight w/ Retainer12.5 lbs.
Bore1-1/8"	Air Inlet Thread3/8"

Straight & Needle Scalers







Style 200 chisel

Michigan Pneumatic Model MP-1BL

Scaling Hammer - Lever Throttle

New, improved design features smooth action throttling characteristics. Easy to handle, powerful tool widely used as a general purpose hammer for chipping stone, metal, concrete, brick and for carving wood. Chisels are held firmly in place and cannot rotate. Chisels easily changed with a quick release lever. Parts interchangeable with Cleco B1A scaler.

Takes style 200 - 1/2" square chisel.

Bore1"	Length10-1/4"
Stroke1-1/8"	Weight3.625 lbs.
Blows Per Minute 4600	Air Inlet Thread1/4"
Rec'd Hose Size1/4"	Avg. Air Consumption 6 cfm





Style 200 chisel

Michigan Pneumatic Model MP-1BLNS

Needle Scaler - Lever Throttle

Excellent for removing weld splatter, rust, paint and other debris from many different and unusual surfaces and in hard-to-reach places. Ideal for construction sites, fabrication shops, refineries and foundries. Parts interchangeable with Cleco Model B1A scaler.

1392 Needle Attachment

Takes style 200 - 1/2" square chisel.

Bore1"	Length17"
Stroke1-1/8"	Weight6.2 lbs.
Blows Per Minute 4600	Air Inlet Thread1/4"
Rec'd Hose Size1/4"	Avg. Air Consumption 12 cfm





Michigan Pneumatic Model MP-182L

Scaling Hammer - Lever Throttle

Ideal for removing weld splatter, rust, scale and debris from hard to reach surfaces. Useful in oil fields, fabrication shops, petro-chemical plants and foundries. Gooseneck handle and push throttle hammers also available. Parts interchangeable with Ingersoll-Rand Model 182.

Takes style 100 - 1/2" quarter octagon chisel.

Bore15/16" Stroke1-1/16"	3
	Air Inlet Thread1/4" Avg. Air Consumption13 cfm



Style 100 chisel

Michigan Pneumatic Model MP-182LNS

Needle Scaler - Lever Throttle

Useful in oil fields, fabrication shops, petro-chemical plants and foundries. Ideal for removing weld splatter, rust, scale and debris from hard to reach surfaces. Push throttle hammers also available. Parts interchangeable with Ingersoll-Rand Model 182.

1393

Needle Attachment

Takes style 100 - 1/2" quarter octagon chisel.

Bore	Weight5.75 lbs.
Blows Per Minute 4000	Air Inlet Thread1/4"
Rec'd Hose Size1/4"	Avg. Air Consumption13 cfm

Style 100 chisel

Cleco-Style Industrial Scalers







MP-1BL-SBKHD

Michigan Pneumatic Model MP-1BL-COKE OVEN

Coke Oven Scaler - Non-Revolving Push Throttle

Designed to be attached to long air pipes to remove debris from oven bricks used in the steel industry. Features a simple push throttle. **Model MP-1BL-SBKHD** with solid back head available.

Takes style 200 - 1/2" square chisel.



Style 200 chisel

MADE NOT THE

Style 200 chisel

Michigan Pneumatic Model MP-P-1BL

Scaling Hammer - Push Throttle

Popular scaling hammer for its high speed action, short length and light weight. Widely used for light chipping, caulking and scaling in steel mills, foundries and assembly shops. Ideal for close quarter work. Parts interchangeable with Cleco B1A scaler. Model MP-P-1SR-1392 needle scaler available.

1392 Needle Attachment

Takes style 200 - 1/2" square chisel.

Stroke1-1/8" Blows Per Minute	Air Inlet Thread1/4"
Rec'd Hose Size1/4"	Avg. Air Consumption 6 cfm



Michigan Pneumatic Model MP-G-1SR

Scaling Hammer - Gooseneck Throttle

Designed for long-term scaling jobs, featuring a strategically positioned, ergonomic handle for comfortable operation. The handle allows the operator's wrist to function in natural position, reducing fatigue. Parts interchangeable with Cleco B1-A-BV. Model MP-G-1SR-1392 needle scaler available.

1392 Needle Attachment

Takes style 200 - 1/2" square chisel.

Bore1"	Length11-1/2"
Stroke1-1/8"	Weight3.75 lbs.
	Air Inlet Thread1/4" Avg. Air Consumption 6 cfm





Style 200 chisel

Michigan Pneumatic Model MP-PG-1SR

Scaling Hammer - Offset Grip Throttle

A built-in power regulator allows the operator to adjust the hitting power to prevent damage to softer castings and surfaces. Cleans rust, scale, paint and other coatings from nearly any surface. Parts interchangeable with Cleco B1-A-BV. Model MP-PG-1SR-1392 needle scaler available.

1392 Needle Attachment

Takes style 200 - 1/2" square chisel.

Stroke	Length
Rec'd Hose Size1/4"	Avg. Air Consumption 6 cfm

Ball-Type Style Industrial Scalers







Michigan Pneumatic Model MP-L-455C

Scaling Hammer - Lever Throttle

Controlled by a lever type throttle. Squeeze lever for hammer action. Very powerful for its capacity. Good for removing flux and spatter after welding. Equipped with a ball type retainer. Parts interchangeable with Cleco BR scaler. Model MP-L-455C-1394 needle scaler available. Model MP-455-LR long reach scaler available.

1394 **Needle Attachment**

Takes style 100 - 1/2" quarter octagon chisel.

Rec'd Hose Size	Bore	Weight4 lbs
-----------------	------	-------------





Michigan Pneumatic Model MP-P-455C

Scaling Hammer - Push Throttle

Controlled by a push type throttle. Push the throttle for hammer action. Widely used for scaling and chipping in shipyards and machine shops. Also used for light scale removal on airplanes and for ironing sheet metal. Parts interchangeable with Cleco BR scaler. Model MP-P-455C-1394 needle scaler available.

1394 Needle Attachment



Style 100 chisel

Takes style 100 - 1/2" quarter octagon chisel.

Bore1"	Length 12-1/8"
Stroke1-1/8"	Weight4 lbs.
Blows Per Minute 4200	Air Inlet Thread1/4"
Rec'd Hose Size1/4"	Avg. Air Consumption 6 cfm



Michigan Pneumatic Model MP-G-455C

Scaling Hammer - Gooseneck Throttle

Features power for the heaviest scaling jobs and an ergonomic handle to reduce operator fatigue and increase production. Outstanding for scaling castings and removing paint or rust. Model MP-G-455C-1394 needle scaler available.

1394 **Needle Attachment**



Style 100 chisel

Takes style 100 - 1/2" quarter octagon chisel.

Length12-7/8" Weight3.875 lbs.
 Air Inlet Thread1/4" Avg. Air Consumption 6 cfm





Style 100 chisel

Michigan Pneumatic Model MP-PG-455C

Scaling Hammer - Offset Grip Throttle

Features an offset handle for operator comfort and single finger operation. Ideal for scaling rust removal, peening and tank cleaning. Model MP-PG-455C-1394 needle scaler available.

1394 **Needle Attachment**

Takes style 100 - 1/2" quarter octagon chisel.

Bore1"	Length10"
Stroke1-1/8"	Weight5.5 lbs.
Blows Per Minute 4600	Air Inlet Thread1/4"
Rec'd Hose Size1/4"	Avg. Air Consumption 6 cfm

Long Reach Scalers



Michigan Pneumatic Model MP-1SR-LR

Long Reach Scaler

Easy to handle, powerful tool widely used as a general purpose hammer for chipping stone, metal, concrete, brick and carving wood.

HG-37412 HG-37213 Stopper **Cushion Seat** HG-37434 390-3

Stopper Spring 3" Wide Chisel



Style 200 - 1/2" square chisel



Bore	1"
Stroke	.1-1/8"
Blows Per Minute	4600
Rec'd Hose Size	3/8"

	Length52"
1	Weight14 lbs.
)	Air Inlet Thread 1/2"
	Avg. Air Consumption 6 cfm

Michigan Pneumatic Model MP-2LRCS

Long Reach Scaler

Ideal for tile, glue, resin, grease and paint removal. Hits twice as hard as a regular scaler.

389

2" Wide Chisel

389-3

3" Wide Chisel





Style 300 chisel - 1/2" quarter octagon chisel



Bore	15/16"
Stroke	2"
Blows Per Minute	3400
Rec'd Hose Size	1/2"

Length	48" or 60"
Weight	14 lbs.
Air Inlet Thread	1/2"
Avg. Air Consumptio	n12 cfm

Michigan Pneumatic Model MP-2200R-LR - Round Model MP-2200H-LR - Hex

Long Reach Scaler

Hits twice as hard as a regular scaler. Ideal for tile, paint, glue, resin, barnacle and heavy scale removal. Please specify hex or round shank.

FO3805 Round Shank 5" Wide Chisel GO3805 Hex Shank 5" Wide Chisel

1190-MPT1 Retainer 1194-2 **Retainer Spring**



Bore1-1/8	8"
Piston Stroke	2"
Blows Per Minute 215	50
Rec'd Hose Size 1/2	2"

Length	54"
Weight	. 26.25 lbs.
Air Inlet Thread	1/2"
Avg. Air Consumption	10 cfm

Michigan Pneumatic Model MP-CH3R-LR - Round Model MP-CH3H-LR - Hex

Long Reach Scaler

Powerful tool for chipping, beading, cleaning castings, cutting, and roughening concrete and masonry. Designed for rugged use in any application. Please specify hex or round shank.

FO3805 Round Shank 5" Wide Chisel GO3805 Hex Shank 5" Wide Chisel 1190-SUL1 Retainer

1194-2 **Retainer Spring**



Bore1-1/8"	Length62"
Stroke3-3/4"	Weight27.25 lbs.
Blows Per Minute 2100	Air Inlet Thread1/2"
Rec'd Hose Size 1/2"	Avg. Air Consumption 30 cfm

Weldflux Scaler Chisels & Accessories



Style 100

1/2" Quarter Octagon Stock



Designed for: Michigan Pneumatic Models MP-L-455C & MP-P-455C, Chicago Pneumatic, Thor, Ingersoll-Rand (172 & 182), Rockwell, ARO and Sioux scalers.

Style 200

1/2" Square Stock



Designed for: Michigan Pneumatic Models MP-L-1SR & MP-P-1SR, Chicago Pneumatic (9356), Ingersoll-Rand (183), Cleco, ARO and Rotor scalers.

Style 300

1/2" Quarter Octagon Stock



Designed for: Master Power and Black & Decker scalers.

Too, Geco, And and States.						
	Blade Style	Length	Width of Cut	Style 100	Style 200	Style 300
Blank Chisel		7" 12" 18"	-	395 395-12 395-18	391 391-12 391-18	385 385-12 385-18
Narrow Flat Chisel		7" 12" 18"	3/4"	396 396-12 396-18	392 392-12 392-18	386 386-12 386-18
Wide Scaling Chisel		7" 12" 18"	1-3/8"	397 397-12 397-18	393 393-12 393-18	387 387-12 387-18
Angle Scaling Chisel		7" 12" 18"	1-3/8"	398 398-12 398-18	394 394-12 394-18	388 388-12 388-18
2" Scraper & 3" Scraper		7"	2" 3"	399 399-3	390 390-3	389 -
Cape Chisel	100	7"	1/4"	3226	3232	-
Diamond Point Chisel		7"	1/4"	3224	3230	-
Round Hose Chisel		7"	1/4"	3225	3231	-
Non-Sparking Chisel		8"	2"	380-BC	-	-

Please specify part number when ordering. Longer lengths and other blade styles also available.

Complete Needle Scaler Attachment and Replacement Parts



Tube Model 1392 Needle Attachment

Fits MP-1SR Series & Cleco

Replacement Parts for Model 1392

Cleco

Part No.

834045

(1393 & IR style only)

Spring Seat Spring Model 1393 Needle Attachment

Fits MP-182 Series & Ingersoll-Rand Replacement Parts for Model 1393

MPT Part No.	IR Part No.	Description
1380	NS11-A24	Needle Tube
NS11-A25	NS11-A25	Spring Seat
1381	NS11-27	Spring
3mm19	NS11-122	Needle Set
NS11-21	NS11-21	Needle Holder
371	NS11-20	Driver





Needle



Driver

Holder Model 1394 Needle Attachment

Fits MP-455C Series & CP-455

Replacement Parts for Model 1394

MPT Part No.	CP Part No.	Description
1350	P100151	Needle Tube
1371	P100150	Spring
3mm19	P100146	Needle Set
375	P100145	Needle Holder
374	P100144	Driver

1370 834779 1371 834044 3mm19 834024 375 834046

MPT

Part No.

373

Description

Needle Tube

Needle Holder

Spring Needle Set

Driver

Needle Scalers & Replacement Needles




Part No.	Part No.	Part No.	
(size x qty./set)	(size x qty./set)	(size x qty./set)	
2mm29	-	-	
2mm32	-	-	
2mm51	-	-	
2mm65	-	-	
2mm111	-	-	
3mm12 3mm12P		3mm12C	
3mm15	3mm15P	3mm15C	
3mm19	3mm19P	3mm19C	
3mm28	3mm28P	3mm28C	
3mm49	3mm49P	3mm49C	
4mm7	4mm7P	4mm7C	
4mm10	4mm10P	4mm10C	
4mm19	4mm19P	4mm19C	
4mm35	4mm35P	4mm35C	

Replacement Needle Sets

Three types of needles including pointed tip, chisel tip, and flat tip are available. Designed for scaling, removing welding slag, and barnacles. Ideal for heavy paint removal. Needles conform to any surface contour.

3MM19-STAINLESS 3mm Stainless Steel Needle Set (19 pc.) **3MM19-BC** 3mm Beryllium Copper Needle Set (19 pc.)





Michigan Pneumatic Model MP-25NS

Needle Scaler

Very powerful for its size. Ideal for use as a chisel gun for cutting metal, or a needle gun for cleaning contoured surfaces. Removes rust or paint and deslags metal surfaces. Lever throttle offers easy, accurate control of chiseling action. Used for scaling in assembly shops, steel mills and foundries. Can also be used to remove caulking. **Model MP-25 Scaling Hammer available.**

2527NS-ASM Needle Attachment



Takes style 100 - 1/2" quarter octagon chisel.

;	Bore	Weight5.75 lb Air Inlet Thread1/	os. '4"
	Rec'd Hose Size1/4"	Avg. Air Consumption 4	C1



Nitto Kohki Model JT-20

Needle Scaler

This lightweight, ergonomic needle scaler is used for de-slagging welds, cleaning brick, stonework, boats and many other surfaces. Ideal for heavy paint removal. The needles conform to any surface contour.



Replacement Parts

 00A342-29
 2mm Needle Set (29 pc.)
 00A338
 2mm Supporter

 00A341-12
 3mm Needle Set (12 pc.)
 00A337
 3mm Supporter

 00A332
 Piston
 00A336
 Anvil

Bore	 Length	
Blows Per Minute Rec'd Hose Size	Air Inlet Thread Avg. Air Consumption	



Nitto Kohki Model JEX-20

Needle Scaler

This ergonomic needle scaler is used for cleaning brick and stonework, de-slagging welds, cleaning boat hulls and many other surfaces. Ideal for heavy paint removal.



Replacement Parts

 00A342-29
 2mm Needle Set (29 pc.)
 00A338
 2mm Supporter

 00A341-12
 3mm Needle Set (12 pc.)
 00A337
 3mm Supporter

 00A332
 Piston
 00A336
 Anvil

Stroke1.1"	Length
Blows Per Minute 4000	Air Inlet Thread3/8"
Rec'd Hose Size3/8"	Avg. Air Consumption7.8 cfm

Needle Scalers







Needle Scaler

Used for removing rust, cleaning metals, peening welded joints and cleaning hardened concrete from construction equipment. Tool includes two sets of 2mm flat needles.



00A291-29 2mm Needle Set (29 pc.) 00A290 2mm Supporter 00A289 004288 Anvil

Piston

Piston Diameter5/8"	Length11"
Stroke0.86"	Weight3.1 lbs.
Blows Per Minute 4000	Air Inlet Thread3/8"
Rec'd Hose Size3/8"	Avg. Air Consumption 3.5 cfm





Nitto Kohki Model JEX-24

Needle Scaler

Versatile design for working in any confined space. Ideal for de-slagging, removing rust, paint or scale from irregular or curved surfaces. Tool includes one set of 3mm flat needles.

Replacement Parts

00A342-53 2mm Needle Set (53 pc.) 02A244 2mm Supporter 00A341-23 02A245 3mm Needle Set (23 pc.) 3mm Supporter 02A242 02A243 Piston Anvil

Piston Diameter	Air Inlet Thread3/8"
Rec'd Hose Size3/8"	Avg. Air Consumption7.8 cfm





Nitto Kohki Model JEX-28

Needle Scaler

Cleans and descales jobs quickly. Gets deep into corners, uneven surfaces and curves. Tool includes 2 sets of 3mm flat needles and 2 sets of 4mm point needles with needle supporters for each size.

Replacement Parts

00A342-66 2mm Needle Set (66 pc.) 01A499 2mm Supporter 00A341-28 3mm Needle Set (28 pc.) 01A461 3mm Supporter 00A402-14 4mm Needle Set (14 pc.) 01A462 4mm Supporter 00A395 Piston 00A399 Anvil

Piston Diameter1-3/32"	Length14-3/4"
Stroke1.18"	Weight7.7 lbs.
Blows Per Minute 4500	Air Inlet Thread3/8"
Rec'd Hose Size3/8"	Avg. Air Consumption 8.8 cfm





Electric Needle Scaler

Applications include removing weld sputters and surface processing on concrete and rocks. Also excellent for descaling paint or rust, removing sand from cast parts, and removing barnacles from ocean vessels. Features a slim barrel design, double insulated, and a free subhandle that positions to best fit the working situation. Also available in 220 volt AC, Model EJC-32A-220.

Replacement Parts

00A342-32 2mm Needle Set (32 pc.) **TP16475** 2mm Supporter 00A341-15 3mm Needle Set (15 pc.) TP16301 3mm Supporter TP16339 TP16302 Anvil

Power Supply AC 115V 60Hz	Current2.8A
Power Consumption300W	Length20-1/2"
Stroke Speed3000/min.	Weight9.9 lbs.

Piston Scalers





Nippon Pneumatic Model S-2L

Scaling Hammer

Strong and lightweight with a single reciprocating piston and grip ring throttle. Delivers rapid vibrating action to remove old paint, rust and scale from structural steel, boilers, tanks and castings. No chisels are required as the hammer piston itself acts as a chisel.

Steel Tip Piston (each) H-30203 F22B00C550 Carbide Tip Piston (each)

Piston Diameter	1-3/16"	Height	4"
Stroke	9/16"	Weight	5.9 lbs.
Length	19-1/2"	Air Inlet Thread	3/8"
Blows Per Minute	3500	Avg. Air Consumption	14.1 cfm

PK



Standard Optional Steel Tip **Carbide Tip**

Carbide Tip

Steel Tip

Nippon Pneumatic Model S-2

Scaling Hammer

Single reciprocating piston delivers rapid blows to remove rust, scale, and old paint. Designed for structural steel and boiler industries.

H-30203 Steel Tip Piston (each) F22B00C550 Carbide Tip Piston (each)

	Piston Diameter	Height
-	Diows Fer Williate 3300	Avg. All Consumption 14.1 Citi



Michigan Pneumatic Model S1

Scaling Hammer

Designed for removing paint, rust and cement from steel. Compact design used in areas where the T3 will not fit.

TX-00146 Steel Tip Piston (each)

TX-00147 Steel Tip Piston, 2" longer than standard (each)

TX-00150 Carbide Tipped Piston (each)

TX-00151 Rexalloy, Solid Cobalt Alloy Piston (each)

Pistor	Diameter	1"	Height	5-7/8"
Stroke	1	3/16"	Weight	4.5 lbs.
Lengt	h	9"	Air Inlet Thread	3/8"
Blows	Per Minute	4000	Avg. Air Consumption	9 cfm



Michigan Pneumatic Model T3

Lever Type Triplex Scaler

Triple piston scaler designed for roughing cement and removing rust and paint. Features rugged steel body and lever throttle.

TX-00146 Steel Tip Piston (each)

TX-00147 Steel Tip Piston, 2" longer than standard (each)

TX-00150 Carbide Tipped Piston (each)

TX-00151 Rexalloy, Solid Cobalt Alloy Piston (each)

Piston Diameter	1"	Height	5-7/8"
Stroke	13/16"	Weight	8.25 lbs.
Length	11"	Air Inlet Thread	3/8"
Blows Per Minute	5200	Avg. Air Consumption	15 cfm

Piston & Concrete Scalers







Standard Optional Steel Tip Carbide Tip

Michigan Pneumatic Model MP-40030

Triplex Scaler

Heavy-duty triple piston scaler designed to scale bridges, ship hulls and railroad cars. Can be mounted to a frame for multiple tool work. A dead handle is standard, and may be replaced with a pipe plug for scaling in close quarters.

H-31203 Steel Tip Piston (each) **F24B00C550** Carbide Tip Piston (each)



Standard Optional Steel Tip Carbide Tip

Michigan Pneumatic Model MP-40030L

Lever Type Triplex Scaler

Designed for heavy-duty work such as scaling bridges, ship decks and hulls, railroad cars, structural steel pipe, and roughing concrete. Can be mounted to a frame for multiple tool work. A dead handle is standard, and may be replaced with a pipe plug for scaling in close quarters.

H-31203 Steel Tip Piston (each)
F24B00C550 Carbide Tip Piston (each)

Stroke3/8" Length13-1/16"	Air Inlet Thread3/8"
Blows Per Minute 7000	Avg. Air Consumption 19.4 cfm





Michigan Pneumatic Model MP-NCS-9

Lorry Type Concrete Scaler

Features nine built-in reciprocating pistons. Carbide tipped pistons effectively remove laitance covering the surface of primary concrete. Simultaneously forms a desirable surface coarseness to facilitate spreading and adhering of the final layers. New device rolls easily on two wheels to cut time and cost. Scales concrete at a rate of 23 to 28 square yards per hour.

Piston Diameter1-1/2"	Height17"
Number of Pistons9	Weight198 lbs.
Rec'd Hose Size3/4"	Air Inlet Thread3/4"
Blows Per Minute 4000	Avg. Air Consumption30 cfm

Bench Type Sand Rammers







Michigan Pneumatic Model MP-00G-NN

Sand Rammer

Lightweight, streamlined design for better control and reduced operator fatigue. Hard, rapid hitting performance ideal for refractory sand work. Additional rubber butts available in 1-3/4" or 2-1/2" diameter.

	Length11-3/4" Weight3.75 lbs.
	Air Inlet Thread3/8" Butt Diameter1-3/4" Rubber





Michigan Pneumatic Model MP-0B

Sand Rammer

Lightweight, rugged construction delivers fast hitting performance. Lower operator fatigue. Additional rubber butts available in 1-3/4" to 3-1/4" diameter.

Bore1"	Length16-1/2"
Stroke2"	Weight6.65 lbs.
Taper 802	Air Inlet Thread1/4"
Blows Per Minute 2500	Butt Diameter2-1/2" Rubber

IPK



Nippon Pneumatic Model B-00A

Sand Rammer

Improved sand rammer delivers fast, powerful blows with minimal shock. New throttle lever design provides greater ease of handling for ramming small and medium flasks on jobs molded on the bench. Ideal for the core room. Also used for light backfill tamping. Additional rubber butts available in 1-3/4" to 3-1/4" diameter.

Bore3/4" Stroke2-3/8"	~
TaperS	•
Blows Per Minute 1600	

IPK



F41010D700 2" Rubber Butt

2-1/2" Rubber Butt

Nippon Pneumatic Model B-0A

Sand Rammer

Improved sand rammer delivers fast, powerful blows for ramming small, medium and large flasks on the bench or floor. New throttle lever design provides greater ease of handling with reduced operator fatigue. Additional rubber butts available in 2-1/2" to 4" diameters.

Bore7/8"	Length13-9/16"
Stroke2-3/4"	Weight7 lbs.
Taper M	Air Inlet Thread3/8"
Blows Per Minute 750	Butt Diameter2" Rubber



Nippon Pneumatic Model B-1A

Sand Rammer

Fast, hard hitting design to deliver maximum power for smooth, efficient work. Lightweight, improved construction provides ease of operation and control. Great for heavy tamping, ramming fire clay and ideal for furnace work. Additional rubber butts available in 2-1/2" to 4" diameters.

	Length19-1/8" Weight12.5 lbs.
Taper ML	Air Inlet Thread3/8"
Blows Per Minute 850	Butt Diameter2-1/2" Rubber

Bench Type Sand Rammers







Michigan Pneumatic Model MP-BD2BA

Sand Rammer

Most popular bench rammer manufactured. Power-to-weight ratio exceeds all others in its class. Identical to the original Master Power and Black & Decker tools. **Additional rubber butts available in 2-1/2" or 3-1/4" diameter.**

	Length15-1/4" Weight7.125 lbs.
Taper 802	Air Inlet Thread3/8"
Blows Per Minute 1725	Butt Diameter2-1/2" Rubber



Flat rod piston available

Michigan Pneumatic Model MP-BD1BA

Sand Rammer

Ideal for use where more compacting force and reliability are a must. Manufactured using the highest quality steel and materials to ensure long life with minimal repairs. Additional rubber butts available in 2-1/2" or 3-1/4" diameter. Model MP-BD1BAFR with flat rod piston available.

Bore	S .
Taper 802	Air Inlet Thread3/8"
Blows Per Minute 1240	Butt Diameter2-1/2" Rubber



Flat rod piston available

Michigan Pneumatic Model MP-130

Sand Rammer

Lightweight for compacting sand molds in foundries. Unique double-action seal protects the tool from dirt and other contaminants for longer tool life. **Model MP-130FR with flat rod piston available. Additional rubber butts available in 1-3/4" or 3-1/4".**

Bore1"	Length16-1/2"
Stroke2-1/2"	Weight8.5 lbs.
Taper 801	Air Inlet Thread1/4"
Blows Per Minute 870	Butt Diameter2-1/2" Rubber



Michigan Pneumatic Model MP-140

Sand Rammer

Unique double-action seal protects the tool from dirt and other contaminants for longer tool life. **Model MP-150 floor type tamper also available. Additional rubber butts available in 2-1/2" or 4".**

Bore1-1/8"	Length20"
Stroke4"	Weight11.25 lbs.
Taper 801	Air Inlet Thread1/4"
Blows Per Minute 730	Butt Diameter3-1/4" Rubber





Michigan Pneumatic Model MP-B401MR

Corner Rammer

Strong and lightweight with a single reciprocating piston and grip ring throttle. Delivers a rapid compacting action which effectively rams refractory material and sand in hard to reach areas.

202-802SP 2-1/2" Rubber Butt

Bore1	' Length	19-1/4"
Stroke9/16	' Weight	4.6 lbs.
Taper 802	2 Air Inlet Thread	3/8"
Blows Per Minute 8000	Butt Diameter	2-1/2" Rubber

Floor Type Tampers



Michigan Pneumatic Model MP-BD2BA-LR

Sand Rammer/Tamper

Popular rammer with power-to-weight ratio exceeding all others in its class. Identical to the original Master Power and Black & Decker tools. **Additional rubber butts available in 3-1/4" or 4" diameter.**





1		

Bore1"	Length42-5/16"
Stroke2-1/2"	Weight16.25 lbs.
Taper802	Air Inlet Thread1/2"
Blows Per Minute1725	Butt Diameter 2-1/2" Rubber

Michigan Pneumatic Model MP-BD1BA-LR

Sand Rammer/Tamper

Ideal for use where more compacting force and reliability are a must. Manufactured using the highest quality steel and materials to ensure long life with minimal repairs. Additional rubber butts available in 3-1/4" or 4" diameter. Model MP-BD1BAFR-LR with flat rod piston available.





Bore1" Stroke4"	•
Taper802	Air Inlet Thread1/2"
Blows Per Minute1240	Butt Diameter 2-1/2" Rubber

Michigan Pneumatic Model MP-241A1M

Sand Rammer/Tamper

Easy to hold from a standing position. Perfect for compacting large molds. **MP-241A1MFR with flat rod piston available.**





Bore15/16" Stroke4"	Length52-1/2" Weight26.0 lbs.
Taper 803	Air Inlet Thread1/2"
Blows Per Minute1590	Butt Diameter 3-1/4" Rubber

Michigan Pneumatic Model MP-341A1M

Sand Rammer/Tamper

Favorite among municipal utility crews. Proven tool for backfilling around foundations. **Optional 3-1/2" steel butts available. Model MP-441 also available.**





Bore1-5/8"	Length52-3/4"
Stroke4"	Weight35.0 lbs.
TaperT	Air Inlet Thread1/2"
Blows Per Minute1550	Butt Diameter6" Steel

Floor Type Tampers



Nippon Pneumatic Model F-1

Sand Rammer/Tamper

Developed to bridge the gap between bench rammers and floor rammers. Ideal for compacting sand in molds that cannot be accessed with a bench style rammer. Additional rubber butts available in 2-1/2" to 5" diameters.





Bore1"	Length43-3/16"
	Weight15.00 lbs.
aperML	Air Inlet Thread1/2"
Blows Per Minute850	Butt Diameter 2-1/2" Rubber

Nippon Pneumatic Model F-2

Sand Rammer/Tamper

Designed with a new automatic valve which eliminates unnecessary maintenance normally encountered with sand and dirt abrasion. Piston is plated for long life. Ideal for backfill tamping between foundations and other job site obstructions.

Additional rubber butts available in 2-1/2" to 5" diameters.



Length	44"
Weight	
Air Inlet Thread	1/2"
Butt Diameter	2-3/4" Rubber

Nippon Pneumatic Model F-4

Sand Rammer/Tamper

Delivers rapid, powerful blows for heavy-duty tamping. Designed to compact soil around foundations and backfill in trenches. Chrome plated piston rod resists wear caused by dirt and sand abrasion. Piston rod packing and adjustments can be performed on the job without the need of special tools. Additional rubber butts available in 3-1/4" to 5" diameters.





Michigan Pneumatic Model MP-6T

Sand Rammer/Tamper

Designed for operator comfort, maximum work output and minimum maintenance. Delivers rapid, powerful blows for compacting soil around foundations and backfilling trenches.

Pole butt and 3-1/2" steel butt available.





Bench Rammer Accessories

Rubber Rammer Butts

Made of the finest neoprene to ensure uniformity of bonding. Highly resistant to oil and wear. Please specify tool model number and size of butt when ordering. Solid aluminum, steel and rectangular butts available.



#201











F40010D700 F54000D700

Butt Tool Model No. Model No. Size F40010D700 1-1/2" MP-00G-NN 201-S 1-3/4" MP-20BA 202-S 2-1/2" B-00A 203-S 3-1/4" 201-801 1-3/4" MP-130 202-801 2-1/2" MP-140 3-1/4" 203-801 202-801 2-1/2" 3-1/4" 203-801 MP-150 204-801 4" 205-801 5" MP-0B MP-BD2BA 202-802 2-1/2" MP-BD2BA-LR 203-802 3-1/4" MP-BD1BA MP-BD1BA-LR 203-803 3-1/4" MP-241A1M 204-803 4" 205-803

Tool	Butt	
Model No.	Model No.	Size
MP-10BA B-0A F-0	201-M 202-M 203-M 204-M	1-3/4" 2-1/2" 3-1/4" 4"
MP-14 B-1A F-1 MP-114	202-ML 203-ML 204-ML	2-1/2" 3-1/4" 4"
MP-1F F-2	202-L 203-L 204-L 205-L	2-1/2" 3-1/4" 4" 5"
MP-F4 MP-6T F-4 MP-341A1M	203-T F54000D700 204-T 205-T	3-1/4" 3-7/16" 4" 5"

Throttle Handles

Fits: MP-1F, MP-F4 & MP-114

Model 033 Throttle/Live Handle



Fits: MP-1F, MP-F4 & MP-114

Model 24SR-A160 Throttle/Live Handle



Steel Rammer Butts







RG-01420





F54A00D210

34SR-ST183



5.250-M-78

Tool Model No.	Butt Model No.	Size	Bolt Part No.
MP-00G, MP-20BA & B-00A	RG-01420		-
MP-10BA, B-0A & F-0	RG-03420	2-1/2"	-
MP-14, B-1A & F-1	RG-04420		-
MP-1F & F-2	RG-06420 F53A00D210	2-3/4"	-
MP-BD2BA, MP-BD2BA-LR, MP-BD1BA & MP-BD1BA-LR	TX-00202	2-1/2" w/bolt hole	TX-00203
MP-6T & MP-341A1M	73206 34SR-ST183 5.250-M-78	6" w/bolt hole 3-3/8" 5-1/4" U-Shape	34SR-85
MP-F4 & F-4	RG-07420 RG-07420-SP F54A00D210	6" 6" w/bolt hole 3-11/32"	- 34SR-85 -

Fits: IR-341, IR-441, APT-131, Thor & CP

Model 241SR-A160-E Large Volume Throttle/Live Handle



Fits: IR-341, IR-441, APT-131, Thor & CP

Model 241SR-A160-STEEL Large Volume Throttle/Live Handle



6" Steel Butts

Fits: Thor 6T & 66T, IR 34 & 341, Jet 06 & APT-131 **Backfill Tampers**

Model 73206 6" Steel Butt



Bolt

Fits: MP-F4, MP-B66 and most backfill tampers (does not accommodate butt locking screw)

Model RG-07420 6" Steel Butt


Clay Diggers & Demolition Tools



Michigan Pneumatic

20 lb. & 30 lb. Class Clay Digger

Versatile, powerful tools designed for digging clay, cutting hard pan or loosening compacted or frozen ground. Ideal for trench digging and demolition work, excavating, cutting brick or asphalt and breaking light concrete. Latch-type retainer models allow operator to change chisels easily.



Model No.	Shank Type	Piston Stroke	Piston Diameter	Blows Per Minute	Retainer Type	Length	Weight	Air Inlet Thread	Avg. Air Consumption
MP-733-34 MP-733-78 MP-733-LAT95-34 MP-733-LAT95-78	3/4" Square x 2-3/4" 7/8" Hex x 3-1/4" 3/4" Square x 2-3/4" 7/8" Hex x 3-1/4"	2-1/2"	1-11/16"	1500	Sleeve Sleeve Latch Latch	19-1/4" 19-1/4" 18-7/8" 18-7/8"	21.90 lbs. 21.90 lbs. 26.30 lbs. 26.30 lbs.	3/8"	39 cfm
MP-955-34 MP-955-78 MP-955-LAT95-34 MP-955-LAT95-78	3/4" Square x 2-3/4" 7/8" Hex x 3-1/4" 3/4" Square x 2-3/4" 7/8" Hex x 3-1/4"	4-3/8"	1-11/16"	1200	Sleeve Sleeve Latch Latch	21-3/4" 21-3/4" 21-3/4" 21-3/4"	29.75 lbs. 29.75 lbs. 35.25 lbs. 35.25 lbs.	3/8"	47 cfm
MP-955T-LAT95-34 MP-955T-LAT95-78	3/4" Square x 2-3/4" 7/8" Hex x 3-1/4"	4-3/8"	1-11/16"	1200	Latch Latch	30-3/4" 30-3/4"	39.20 lbs. 39.20 lbs.	3/8"	47 cfm





Michigan Pneumatic Model MP-TCD18-78 - 7/8" Hex Model MP-TCD18-1 - 1" Hex

30 lb. Class Clay Digger

Heavy-duty machine for all construction applications, including digging clay, gravel, hard pan and frozen ground. Ideal for excavating in tunnels and other restricted quarters. Exceptional power for light demolition, wall breaking and stake driving. Available in 7/8" hex x 3-1/4" or 1" hex x 4-1/4". Please specify. Parts are interchangeable with Thor Model 18 digger.

Piston Stroke 3-3/8"	Length22"
Piston Diameter1-3/4"	Weight30 lbs.
Blows Per Minute 1550	Air Inlet Thread3/4"
Rec'd Hose Size1/2"	Retainer TypeLatch

Pavement Breakers









MP-23118 60 lb. Class



MP-91118 90 lb. Class

CP Style Pavement Breakers

Model No.	Shank Size	Piston Stroke	Piston Diameter	Blows Per Minute	Length	Weight	Rec'd Hose Size	Air Inlet Thread	Avg. Air Consumption
MP-17	1" Hex x 4-1/4"	5"	1-7/8"	1450	21"	40 lbs.		1/2"	48 cfm
MP-23118	1-1/8" Hex x 6"	5-1/2"	2-3/8"	1350	26"	64 lbs.		3/4"	64 cfm
MP-23114	1-1/4" Hex x 6"	5-1/2"	2-3/8"	1350	26"	64 lbs.	3/4"	3/4"	64 cfm
MP-91118	1-1/8" Hex x 6"	6-1/4"	2-5/8"	1250	28"	92 lbs.		3/4"	85 cfm
MP-91114	1-1/4" Hex x 6"	6-1/4"	2-5/8"	1250	28"	92 lbs.		3/4"	85 cfm

Hard hitting, heavy weight breaker features smooth operation for general use breaking asphalt, concrete and brick. Features extra-sturdy four bolt head-to-cylinder construction, full control throttle, efficient valve chest for low maintenance operation, drop-forged cylinder, replaceable front end bushing, chisel retainer latch and rubber hand grips.

Model Interchange

Chicago Pneumatic	Michigan Pneumatic
1210	MP-17
1230	MP-23118 / MP-23114
1240	MP-91118 / MP-91114

NPK



Nippon Pneumatic Models CB-152 & CB-153

40 lb. Class Pavement Breakers

Lightweight, compact, hard hitting tools excellent for light and medium demolition work. Reduced recoil and shortened length make these breakers easy to operate. Ideal for bridge deck work. Available in 7/8" hex x 3-1/4" or 1" hex x 4-1/4" shank size. Please specify.

Model	CB-152	CB-153
Shank Size	7/8" Hex x 3-1/4"	1" Hex x 4-1/4"
Piston Stroke Piston Diameter	1-3/8" 1-1/2"	1-3/8" 1-1/2"
Blows Per Minute	1300	1300
Length	21-1/8"	21-13/16"
Weight	38 lbs.	38 lbs. 3/4"
Rec ⁷ d Hose Size Air Inlet Thread	3/4" 3/4"	3/4 3/4"
Avg. Air Consumption	50 cfm	50 cfm

Pavement Breakers







30 lb. Class

MP-TPB60 60 lb. Class

MP-TPB90 90 lb. Class



Thor Style Pavement Breakers

Model No.	Shank Size	Piston Stroke	Piston Diameter	Blows Per Minute	Length	Weight	Rec'd Hose Size	Air Inlet Thread	Avg. Air Consumption
MP-30-78	7/8" Hex x 3-1/4"	3-3/8"	1-3/4"	1550	22-1/2"	33 lbs.	1/2"	3/8"	39 cfm
MP-30-1	1" Hex x 4-1/4"	3-3/8"	1-3/4"	1550	22-1/2"	33 lbs.	1/2"	3/8"	39 cfm
MP-TPB60-118	1-1/8" Hex x 6"	5"	2-1/4"	1400	25-3/8"	66 lbs.	3/4"	3/4"	58 cfm
MP-TPB60-114	1-1/4" Hex x 6"	5"	2-1/4"	1400	25-3/8"	66 lbs.	3/4"	3/4"	58 cfm
MP-TPB90-118	1-1/8" Hex x 6"	6-1/2"	2-5/8"	1200	28-3/4"	91 lbs.	3/4"	3/4"	75 cfm
MP-TPB90-114	1-1/4" Hex x 6"	6-1/2"	2-5/8"	1200	28-3/4"	91 lbs.	3/4"	3/4"	75 cfm

Hard hitting 30 and 60 lb. class tools for light and medium demolition work. Rugged, lightweight design is ideal for plant maintenance, breaking concrete floors or frozen ground and masonry walls. Features rubber hand grips for improved operator comfort and a swivel hose connection. Heavy-duty 90 lb. class designed for ripping out reinforced concrete and tearing out streets. Features durable, rugged pistons for extremely versatile demolition purposes.

Model Interchange

Thor Power Tool	Michigan Pneumatic
23 N	IP-30-78/MP-30-1 IP-TPB60-118/MP-TPB60-114 IP-TPB90-118/MP-TPB90-114



Gardner-Denver Model B37

Michigan Pneumatic Models MP-90-118 & MP-90-114

Pavement Breakers

Rugged designs ideal for plant maintenance. Model B37 ideal for bridge deck work. MP-90 series useful for reinforced concrete. **Most of the MP-90 series** parts interchangeable with Ingersoll-Rand Model PB8A paving breaker.

Model	B37	MP-90-118	MP-90-114
Shank Size	1" Hex x 4-1/4"	1-1/8" Hex x 6"	1-1/4" Hex x 6"
Piston Stroke	3-1/2"	6-1/4"	6-1/4"
Piston Diameter	1-7/8"	2-1/2"	2-1/2"
Blows Per Minute	1500	1200	1200
Length	21-1/4"	28"	28"
Weight	38 lbs.	90 lbs.	90 lbs.
Rec'd Hose Size	1/2"	3/4"	3/4"
Air Inlet Thread	3/4"	3/4"	3/4"
Avg. Air Consumption	32 cfm	85 cfm	85 cfm

Pavement Breaker/Clay Digger Tools & Accessories



Pavement Breaker Kits



Fits Tool Model No.	Latch Kit No.	Side Rod Kit No.
MP-30 MP-TCD18	LKIT-APT117	-
MP-6	I IZIT IDDD0	SRKIT-IRPB6
MP-90	LKIT-IRPB8	SRKIT-IRPB8
MP-17	LKIT-CP1210	SRKIT-CP1210
MP-23118 MP-23114	LKIT-CP1230	SRKIT-CP1230
MP-91118 MP-91114	LKIT-CP1240	SRKIT-CP1240
MP-TPB60	LIZIT ADT100	SRKIT-APT160
MP-TPB90	LKIT-APT190	SRKIT-APT190
MP-955 (Old) MP-733 (Old)	LKIT-IR159	-
MP-733 (New) MP-955 (New)	LKIT-IR93LA1	-

Additional kits for other manufacturer models available.

Pavement Breaker Mufflers



Fits Tool Model No.	Part No.
MP-TPB60-118/MP-TPB60-114	6467
MP-TPB90-118/MP-TPB90-114	6052
CP-117	83-AM
MP-17	F814928
MP-23118 / MP-23114	R122152
MP-91118 / MP-91114	F814004



Narrow Chisel & Moil Point - Standard

Shank Size	Length Under Collar	Chisel No.	Point No.
	14"	923NC	1011
7/8" x 3-1/4"	18"	924	1012
1/0 X 3-1/4	24"	924-2	1012-2
	36"	924-3	1012-3
	14"	925	1013
1" x 4-1/4"	18"	926	1014
1 X 4-1/4	24"	926-2	1014-2
	36"	926-3	1014-3
	14"	1030	1019
1-1/8" x 6"	18"	1031	1020
1-1/0 X U	24"	1031-2	1020-2
	36"	1031-3	1020-3
1-1/4" x 6"	14"	1034	1023
	18"	1035	1024
1-1/4 X O	24"	1035-2	1024-2
	36"	1035-3	1024-3



Narrow Chisel & Moil Point - Super Duty

Shank Size	Length Under Collar	Chisel No.	Point No.	
2/4" og v 2 2/4"	14"	1087C	1087P	
3/4" sq. x 2-3/4"	18"	1088C	1088P	
7/0" hov v 0 1/4"	14"	923R	1011R	
7/8" hex x 3-1/4"	18"	924R	1012R	
1" hex x 4-1/4"	14"	925R	1013R	
	18"	926R	1014R	
4 h a C	14"	1030R	1019R	
1" hex x 6"	18"	1031R	1020R	
4	14"	1034R	1023R	
1" hex x 6"	18"	1035R	1024R	



3" Chisel

		Part	No.
Shank Size	Length Under Collar	Standard	Super Duty
	14"	934	934R
7/8" x 3-1/4"	18"	935WC	935R
(2-1/2" blade)	24"	935-2	-
	36"	935-3	-
	14"	936	936R
1" x 4-1/4"	18"	937	937R
1 X 4-1/4	24"	937-2	-
	36"	937-3	-
	14"	1040WC	1040R
1-1/8" x 6"	18"	1041WC	1041R
1-1/0 X 0	24"	1041-2	-
	36"	1041-3	-
	14"	1042WC	1042R
1-1/4" x 6"	18"	1043	1043R
1-1/4 X O	24"	1043-2	-
	36"	1043-3	-

Pavement Breaker & Clay Digger Tools





Bushing Tool - 16 Teeth - 2" x 2" Face

Shank Size	Length Under Collar	Part No.
3/4" sq. x 2-3/4"		851
7/8" hex x 3-1/4"		846
1" hex x 4-1/4"	9"	847
1" hex x 6"		848
1" hex x 6"		849



Form Pin Driver - 3/4" Depth x 1-1/4" Diameter

Shank Size	Length Under Collar	Part No.
7/8" x 3-1/4"	8"	83-3
1" x 4-1/4"		B21991
1-1/8" x 6"		B31991
1-1/4" x 6"		B41991



Detachable Shank - 1-5/8" Small Diameter For Tamping Pads & Sheathing Driver Shoes

Shank Size	Length Under Collar	Part No.
7/8" x 3-1/4" 1" x 4-1/4" 1-1/8" x 6" 1-1/4" x 6"	9"	864DS 865 867DS 868







8" Square Tamping Pad

Tamping Pads

Shank Size	Part No.
6" Square	968
7" Round	965RP
8" Square	969SP



Sheathing Driver Shoe

Shank Size	Part No.
2"	1051
3"	1052



Clay Spade - 5-1/2" Width x 8-1/2" Blade Length

Shank Size	Length Under Collar	Part No.
3/4" sq. x 2-3/4"		1078
7/8" hex x 3-1/4"		982
1" hex x 4-1/4"	16-1/2"	972
1-1/8" hex x 6"		1075
1-1/4" hex x 6"		1077



Asphalt Cutter - 5" Width x 6" Blade Length

Shank Size	Length Under Collar	Part No.
7/8" x 3-1/4"	11"	942
1" x 4-1/4"	12"	943
1-1/8" x 6"	12"	1045
1-1/4" x 6"	12"	1046



Digging Chisel - 3" Blade Width

Shank Size	Length Under Collar	Part No.
1" x 4-1/4"	16"	946
1-1/8" x 6"	15-1/2"	1048
1-1/4" x 6"	15-1/2"	1049



Asphalt Wedge - 3" Width x 6" Blade Length

Shank Size	Length Under Collar	Part No.
1" x 4-1/4" 1-1/8" x 6" 1-1/4" x 6"	12"	836 837 838



Frost Wedge - 2" Width x 12" Blade Length

Shank Size	Length Under Collar	Part No.
1" x 4-1/4"		810
1-1/8" x 6"	17"	812
1-1/4" x 6"		813

Roto Hammer & Accessories





Chicago Pneumatic Model CP-9A

Roto Hammer

Self-rotating hammer offers versatile service as a masonry drill or demolition tool in drilling hard materials such as bricks and concrete. With non-rotating chisels, the tool can be used for chipping and caulking jobs. Quick change chisel retainer allows fast conversion. Round bushing and clockwise rotation are standard. **NEW IMPORT MODEL MP-9B available.** Accessories are listed below and on page 135.

Blows Per Minute 3400
Piston Diameter1-1/4"
Piston Stroke 1-3/8"
Length14-3/4"

Weight	8 lbs.
Air Inlet Thread	3/8"
Avg. Air Consumption	20 cfm

Solid Carbide Tipped Drills



Part No.	Size	Drill Depth
582CD 583 584 585	5/16" 3/8" 7/16" 15/32"	8"
560 561	1/2"	8" 10"
562 563 563-18	5/8"	8" 12" 18"
564 565 565-18	3/4"	8" 12" 18"
566 567 567-18	7/8"	8" 12" 18"
568 569 569-18 569-24	1"	8" 12" 18" 24"
570 571 571-18	1-1/8"	8" 12" 18"
572 573 573-18	1-1/4"	8" 12" 18"
574 575 575-18	1-3/8"	8" 12" 18"
576 577 577-18	1-1/2"	8" 12" 18"
578 579	1-5/8"	8" 12"
580 581	1-3/4"	8" 12"



SDS-Plus Adapter Model R137586

Converts CP-9B to accept SDS-Plus bits.



Rotating Star Drills



	Drill Depth			
	4"	8"	12"	
Size	Part No.	Part No.	Part No.	
3/8"	4030	4050	-	
1/2"	4032	4052	-	
5/8"	4034	4054	4070	
3/4"	4036	4056	4072	
7/8"	4038	4058	4074	
1"	4040	4060	4076SD	
1-1/8"	4042	4062	4078	
1-1/4"	4044	4064	4080SD	

Concrete Vibrators & Roto Hammer Accessories



NPK



Nippon Pneumatic NRV-70

Concrete Vibrator

Powerful, high-frequency vibrators for compaction of concrete to produce dense concrete. Ideal for pours of low slump concrete in walls, columns and close quarters. Rugged, efficient, and easily maneuvered. **All vibrators are equipped with 8 ft. exhaust hose.**

Vibrating Force	658 kg-F
Vibrations Per Minute	11500
Head Diameter	
Head Length	15-3/4"

Head Weight	25.3 lbs.
Air Inlet Thread	3/8"
Air Consumption	45 cfm

Chicago Pneumatic CP-618

Concrete Vibrator

Designed for mass concrete containing up to 6" aggregate deposited from 8-yard buckets, in gravity dams, large piers, massive walls, etc.



Roll Throttle

Vibrations Per Minute	
Net Weight	
Overall Length	50-1/2"
Vibrator Tube Length	21"
Vibrator Tube Diameter	5-3/4"
Avg. Air Consumption	85 cfm

SDS-Plus Bits



Designed for drilling concrete, brick, stone and other masonry materials. All tips are exclusively "HL Grade" (HL20) carbide. Each shaft is shot-peened for torque twist protection and annealed shafts help prevent breakage.

SDS-Plus bits fit all rotary hammers with SDS-Plus and Hilti chucks. The maximum energy per hammer blow is delivered through positive drive slots. Special asymmetrical spiral, undercut double fluting design removes debris more efficiently to reduce heat and extend drill life. Drills 15% faster than the average drill bit.

SDS-Plus Shank

Part No.	Size	Drill Depth	Overall Length
90006	3/16"	4"	6"
90007		6"	8"
90004		8"	10"
90008		10"	12"
90010	1/4"	2"	4"
90013		3"	6"
90014		6"	8"
90016		8"	10"
90028	3/8"	4"	6"
90029		6"	8"
90031		8"	10"
90037	7/16"	4"	6"
90040	1/2"	4"	6"
90041		8"	10"
90043		10"	12"

SDS-Plus Shank

SDS-Plus Shank						
Part No.	Size	Drill Depth	Overall Length			
90048	9/16"	4"	6"			
90052	5/8"	4"	6"			
90053		6"	8"			
90055		10"	12"			
90059	3/4"	6"	8"			
90060		8"	10"			
90061		10"	12"			
90063		16"	18"			
90065	5/8"	6"	8"			
90067		8"	12"			
90069		16"	18"			
90071	1"	8"	10"			
90076		16"	18"			

Rock Drills & Accessories





Michigan Pneumatic

Rock Drills

Powerful, heavy-duty rock drills are recommended for heavy industrial maintenance work. The relative lightweight, fast drilling speed, stamina and easy holding of these drills has made them the standard of comparison the world over. A drill of the right weight and power is available for any kind of job. Ideal for continuous service in quarries and mines and highly effective for general excavation work. Equipped with a latch type retainer.

Model No.	Shank Size	Blows Per Minute	Speed	Piston Dia. x Stroke	Overall Length	Weight
MP-RD30-78314 MP-RD30-78414	7/8" x 3-1/4" 7/8" x 4-1/4"	2450	250 rpm	2-1/8" x 1-3/4"	18-1/2" 19-1/2"	31 lbs.
MP-ERD60-78414 MP-ERD60 MP-RD60-1	7/8" x 4-1/4" 1" x 4-1/4" 1" x 4-1/4"	1800	200 rpm	2-5/8" x 2-9/16"	22-3/8" 22-3/8" 22-3/8"	60 lbs.

Accessories listed below and on page 137.

Rock Drill Steels



7/8" hex x 3-1/4		teel Shank Size	1" hex x 4-1/4" Steel Shank Size			
Length	"H" Thread "E" Thread		"H" Thread "E" Thread "H" Thread		"H" Thread	"D" Thread
Under Collar	Part No.	Part No.	Part No.	Part No.		
1 ft.	731-H	731-E	141-H	141-D		
1-1/2 ft.	73112-H	73112-E	14112-H	14112-D		
2 ft.	732-H	732-E	142-H	142-D		
2-1/2 ft.	73212-H	73212-E	14212-H	14212-D		
3 ft.	733-H	733-E	143-H	143-D		
4 ft.	734-H	734-E	144-H	144-D		
5 ft.	735-H	735-E	145-H	145-D		
6 ft.	736-H	736-E	146-H	146-D		
8 ft.	738-H	738-E	148-H	148-D		
10 ft.	7310-H	7310-E	1410-H	1410-D		

Please specify part number when ordering. Longer lengths and other shank sizes are available.

Threaded Rock Bits



All Steel



Carbide Insert

Bit Size	Steel Bit "E" Thread	Steel Bit "H" Thread	Steel Bit "D" Thread	Carbide Bit Single-Use "H" Thread	Carbide Bit Multi-Use* "H" Thread
Diameter	Part No.	Part No.	Part No.	Part No.	Part No.
15/16" 1" 1-1/8" 1-1/4"	LE23 LE26 LE28 LE32				
1-3/8" 1-1/2" 1-5/8" 1-3/4" 1-7/8" 2" 2-1/4" 2-1/2" 2-5/8"		LH35SH LH38SH LH41SH LH44SH LH47SH LH50SH LH57SH LH63SH LH66SH	LD452AH LD482AH LD512AH LD572AH LD642AH	HSC138 HSC112 HSC158 HSC134 HSC200	T1207M0 T1507M0 T1607M0 T1707M0 T1907M0 T2007M0 T2207M0 T2507M0
2-3/4" 3" 3-1/4" 3-1/2" 4"			LD702AH LD762AH LD832AH LD892AH LD1012AH		HC234 T3007M0

Drill Steel Accessories & Carbide Tipped Drills





7/8" x 3-1/4" Hex Shank

	Length Under		
Part No.	Collar	Size	Drill Depth
546 546-12	9" 12"		6" 9"
546-18 546-24	18" 24"	5/8"	15" 21"
550	9"		6"
550-12	12"		9"
550-18	18"	3/4"	15"
550-24	24"		21"
550-30	30"		27"
551 551-12	9" 12"		6" 9"
551-12	12 18"	7/8"	15"
551-24	24"	170	21"
551-30	30"		27"
552	9"		6"
552-12	12"		9"
552-18	18"	1"	15"
552-24 552-30	24" 30"		21" 27"
553-12	12"		9"
553-18	18"	4 4 (0 !!	15"
553-24	24"	1-1/8"	21"
553-30	30"		27"
554-12	12"		9"
554-18	18"	1-1/4"	15"
554-24 554-30	24" 30"		21" 27"
555-12	12"		9"
555-18	18"	4.0/0	15"
555-24	24"	1-3/8"	21"
555-30	30"		27"
556-12	12"		9"
556-18	18"	1-1/2"	15"
556-24	24"	,_	21"
556-30	30"		27"

7/8" x 4-1/4" Hex Shank

Part No.	Length Under Collar	Size	Drill Depth
546SP	9"	5/8"	6"
546-12SP	12"		9"
546-18SP	18"		15"
546-24SP	24"		21"
547	9"	3/4"	6"
547-12	12"		9"
547-18	18"		15"
547-24	24"		21"
547-30	30"		27"
548CD	9"	7/8"	6"
548-12	12"		9"
548-18	18"		15"
548-24	24"		21"
548-30	30"		27"
549	9"	1"	6"
549-12	12"		9"
549-18	18"		15"
549-24	24"		21"
549-30	30"		27"
553-12SP	12"	1-1/8"	9"
553-18SP	18"		15"
553-24SP	24"		21"
553-30SP	30"		27"
554-12SP	12"	1-1/4"	9"
554-18SP	18"		15"
554-24SP	24"		21"
554-30SP	30"		27"
555-12SP	12"	1-3/8"	9"
555-18SP	18"		15"
555-24SP	24"		21"
555-30SP	30"		27"
556-12SP	12"	1-1/2"	9"
556-18SP	18"		15"
556-24SP	24"		21"
556-30SP	30"		27"

Drill Steel Extensions



Part No.	Overall Length	Thread
522-2EXT	24"	Н
522-3EXT	36"	Н
522-4EXT	48"	Н
522-5EXT	60"	Н
522-6EXT	72"	Н
522-8EXT	96"	Н

Adapter & Couplings



Model TH-D "H" to "D" Adapter



Other adapters and couplings available.



1" x 4-1/4" Hex Shank

Part No.	Length Under Collar	Size	Drill Depth
550-12SPL	12"		9"
550-18SPL	18"	3/4"	15"
550-24SPL	24"	3/4	21"
550-30SPL	30"		27"
551-12SPL	12"		9"
551-18SPL	18"	7/8"	15"
551-24SPL	24"	1/0	21"
551-30SPL	30"		27"
552-12SPL	12"		9"
552-18SPL	18"	1"	15"
552-24SPL	24"	'	21"
552-30SPL	30"		27"
553-12SPL	12"		9"
553-18SPL	18"	1-1/8"	15"
553-24SPL	24"	1-1/0	21"
553-30SPL	30"		27"
554-12SPL	12"		9"
554-18SPL	18"	1-1/4"	15"
554-24SPL	24"	1 1/4	21"
554-30SPL	30"		27"
555-12SPL	12"		9"
555-18SPL	18"	1-3/8"	15"
555-24SPL	24"	1 0/0	21"
555-30SPL	30"		27"
556-12SPL	12"		9"
556-18SPL	18"	1-1/2"	15"
556-24SPL	24"	1 1/2	21"
556-30SPL	30"		27"





1/2 Ton Capacity

Efficient, High Speed Material Handling

NPK air hoists are engineered to provide high lifting speeds and accurate control. Lightweight, compact design for use in a stationary position, but can also be quickly moved to another location. Air hoists are extremely useful in hazardous environments where electrical hoists are prohibited. Features external brake adjustment, exhaust muffler, built-in lubricator and swivel mounted air inlet.

Extra Rugged Construction

Durable construction for constant, heavy-duty use. Designed for fast moving production assembly operations and heavy manufacturing industries.

Overload-Proof Air Motor for a Wide Safety Margin

The rotary vane air motor is completely enclosed. Motor is unaffected by fumes, dirt or heat. Motor and controls can withstand constant stopping and sudden starting. Can be overloaded or stalled without damage to the hoist. Motor is inherently self-cooling and cannot be burned out.

Safety Hooks and Automatic Limit Stops


Top and bottom hooks have safety snaps and hoist has automatic limit stops to prevent overtravel.

Variable Speed Control

Operator can choose any speed from the slowest creep to full throttle. The heaviest loads can be positioned quickly and accurately, or raised rapidly. Features an external screw adjustment for lift and descent speeds.

Pendant Type Control

Leaves the operator one hand free to guide the load with precise control. Preferred compact design and easy handling.



Caution

This equipment is not to be used for lifting, supporting or transporting people, or for lifting or supporting loads over people.

Model No.	Chain Type	Capacity	Control	Standard Lift	No. of Falls	Std. Load Chain	Headroom	Lift Speed at Capacity	Weight (Lbs.)	Rec'd Hose Size	Air Inlet Thread	CFM
RHL-250 RHL-250P	Link	550 lbs.	Pullcord Pendant	8 ft.	1	9 ft.	17"	88.6 ft./min.	35.2 39.6	1/2"	1/2"	45.9
RHL-500 RHL-500P	Link	1100 lbs.	Pullcord Pendant	8 ft.	1	9 ft.	17"	41.3 ft./min.	35.2 39.6	1/2"	1/2"	45.9
RHL-1000 RHL-1000P	Link	2200 lbs.	Pullcord Pendant	8 ft.	2	18 ft.	20"	18.7 ft./min.	48.4 51.7	1/2"	1/2"	45.9
RHL-2800	Link	6160 lbs.	Pullcord	10 ft.	2	25 ft.	28"	7.2 ft./min.	132.0	3/4"	1/2"	60.0





Stock No. 101704

JET SMH Series

Hand Chain Hoists

- Full range capacity 1/2 to 10-tons
- Standard features found only in higher priced models
- Economical hand chain hoist designed for years of trouble-free service
- All steel construction with a durable powder coat finish
- · Lightweight, compact design for low headroom applications
- Needle bearing supported load sheave for smooth operation
- Completely enclosed Weston type automatic brake system for precise load spotting
- Triple-spur gears provide high efficiency ratio with minimum effort
- Induction hardened grade 80 load chain
- Drop forged hooks with heavy-duty safety latches swivel 360° for easy rigging
- Smooth rolled edge on hand chain cover prevents side pull jamming
- Standard hand chain drop equals lift length
- Proof tested with test certificate
- Complies with OSHA, ANSI/ASME B30.16 and HST-2 standards

CAUTION

Be sure that the supporting structures and load-attaching devices used in conjunction with this hoist provide an adequate safety factor to handle the rated load plus the weight of the equipment. If in doubt, consult a qualified structural engineer. This equipment is not to be used for lifting, supporting or transporting people, or lifting or supporting loads over people.

IMPORTANT

Stock No.	Model	Capacity (Lbs.)	Standard Lift (Ft.)	Headroom (In.)	Number of Falls	Load Chain (Dia./MM)	Req. Hand Chain (Ft.) to Lift Load 1'	Pounds Pull to Lift Capacity	Ship Weight (Lbs.)
101700 101702	SMH-1/2T-10 SMH-1/2T-20	1100	10 20	13	1	5.0	32	49	20 29
101704 101706	SMH-1T-10 SMH-1T-20	2200	10 20	15	1	6.3	37	80	27 38
101708 101710	SMH-1-1/2T-10 SMH-1-1/2T-20	3520	10 20	17-1/2	1	7.0	58	82	41 56
101712 101714	SMH-2T-10 SMH-2T-20	4400	10 20	18-1/2	1	8.0	70	91	46 60
101716 101718	SMH-3T-10 SMH-3T-20	6820	10 20	23-1/2	2	7.0	116	86	60 80
101720 101722	SMH-5T-10 SMH-5T-20	11000	10 20	28	2	9.0	172	97	91 122
101724 101726	SMH-10T-10 SMH-10T-20	22000	10 20	35	4	9.0	344	104	177 232





Stock No. 101505

JET L-90 Series

Hand Chain Hoists

- Full range capacity 1/2 to 10-tons
- Compact and portable for ease of positioning material
- Engineered for commercial and industrial lifting applications
- · All steel construction with a durable powder coat finish
- Lightweight, compact design for low headroom applications
- Completely enclosed Weston type automatic brake system for positive load spotting
- Triple-spur gears provide high efficiency ratio with minimum effort
- Heat treated and hardened grade 80 load chain
- Smooth rolled edge on hand chain cover prevents side pull jamming
- Wide throat drop forged safety hooks for easier rigging
- Standard hand chain drop equals lift length
- Proof tested with test certificate
- Complies with OSHA, ANSI/ASME B30.16 and HST-2 standards

CAUTION

Be sure that the supporting structures and load-attaching devices used in conjunction with this hoist provide an adequate safety factor to handle the rated load plus the weight of the equipment. If in doubt, consult a qualified structural engineer. This equipment is not to be used for lifting, supporting or transporting people, or lifting or supporting loads over people.

IMPORTANT

Stock No.	Model	Capacity (Lbs.)	Standard Lift (Ft.)	Headroom (In.)	Number of Falls	Load Chain (Dia./MM)	Req. Hand Chain (Ft.) to Lift Load 1'	Pounds Pull to Lift Capacity	Ship Weight (Lbs.)
101505 101306	L-90-1/2T-10 L-90-1/2T-20	1100	10 20	10-3/4	1	5.0	29	59	23 32
101510 101311	L-90-1T-10 L-90-1T-20	2200	10 20	11-3/4	1	6.3	50	69	29 40
101515 101316	L-90-1-1/2T-10 L-90-1-1/2T-20	3520	10 20	13-1/4	1	7.1	60	91	37 52
101520 101320	L-90-2T-10 L-90-2T-20	4400	10 20	14-3/4	1	8.0	77	88	48 63
101530 101330	L-90-3T-10 L-90-3T-20	6820	10 20	20-7/8	2	7.1	120	88	56 75
101550 101350	L-90-5T-10 L-90-5T-20	11000	10 20	24-1/2	2	9.0	190	106	97 132
101560 101565	L-90-10T-11-1/2 L-90-10T-20	22000	11-1/2 20	30-1/2	4	9.0	385	116	209 242



JET L-100 Series

Hand Chain Hoists

- Full range capacity 1/2 to 10-tons
- Compact and portable for ease of positioning material
- Engineered for commercial and industrial lifting applications
- All steel construction with a durable powder coat finish
- Lightweight, compact design for low headroom applications
- Completely enclosed Weston type automatic brake system for positive load spotting
- Triple-spur gears provide high efficiency ratio with minimum effort
- Heat treated and hardened grade 80 load chain
- · Smooth rolled edge on hand chain cover prevents side pull jamming
- Wide throat drop forged safety hooks for easier rigging
- Standard hand chain drop equals lift length
- Proof tested with test certificate
- Complies with OSHA, ANSI/ASME B30.16 and HST-2 standards

CAUTION

Be sure that the supporting structures and load-attaching devices used in conjunction with this hoist provide an adequate safety factor to handle the rated load plus the weight of the equipment. If in doubt, consult a qualified structural engineer. This equipment is not to be used for lifting, supporting or transporting people, or lifting or supporting loads over people.

IMPORTANT





Stock No. 107100

Stock No.	Model	Capacity (Lbs.)	Standard Lift (Ft.)	Headroom (In.)	Number of Falls	Load Chain (Dia./MM)	Req. Hand Chain (Ft.) to Lift Load 1'	Pounds Pull to Lift Capacity	Ship Weight (Lbs.)
104100 205120	L-100-50WO-10 L-100-50WO-20	1100	10 20	11-1/4	1	5.0	25	53	24.00 34.00
102100 203120	L-100-1TWO-10 L-100-1TWO-20	2200	10 20	11-5/8	1	6.3	43	64	27.00 39.25
101100 201120	L-100-150WO-10 L-100-150WO-20	3300	10 20	13-3/4	1	7.1	57	77	34.25 48.00
105100 206120	L-100-200WO-10 L-100-200WO-20	4400	10 20	14-3/4	1	8.0	70	79	44.00 59.00
106100 207120	L-100-300WO-10 L-100-300WO-20	6600	10 20	20-1/8	2	7.1	114	79	53.00 74.00
107100 208120	L-100-500WO-10 L-100-500WO-20	11000	10 20	23-5/8	2	9.0	198	75	90.00 119.50
108100 209120	L-100-1000WO-10 L-100-1000WO-20	22000	10 20	29-7/8	4	9.0	396	79	174.00 227.00





Stock No. 210010

JET JLH Series

Lever Hoists

- 3/4-ton to 6-ton Capacities
- Available in 5ft, 10ft, and 20ft lifts
- · Light weight, compact design for low head room applications
- All units feature premium 100 grade chain for extreme wear resistance
- Patented fused break disc design for low maintenance
- Caged roller bearings used on load sprocket increase ease of use and efficiency
- Lever Hoist with Overload Protection

CAUTION

Be sure that the supporting structures and load-attaching devices used in conjunction with this hoist provide an adequate safety factor to handle the rated load plus the weight of the equipment. If in doubt, consult a qualified structural engineer. This equipment is not to be used for lifting, supporting or transporting people, or lifting or supporting loads over people.

IMPORTANT



Stock No.	Model No.	Capacity (Tons)	Capacity (Lbs.)	Standard Lift (Ft.)	Headroom (In.)	Number of Falls	Load Chain (dia/mm)	Lever Length (In.)		Lift Per Full Turn of Lever (In.)	Weight (Lbs.)
375005 375010 375020	JLH-80WO-5 JLH-80WO-10 JLH-80WO-20	0.8	1760	5 10 20	11	1	5.6	9-5/8	64	1-1/8	12.50 15.00 19.50
315005 315010 315020	JLH-160WO-5 JLH-160WO-10 JLH-160WO-20	1.6	3520	5 10 20	13.1	1	7.1	10-3/8	75	7/8	17.50 21.25 28.50
330050 330100 330200	JLH-320WO-5 JLH-320WO-10 JLH-320WO-20	3.2	7040	5 10 20	15.5	1	10	16-5/16	82	3/4	30.00 38.00 53.00
360005 360010 360020	JLH-630WO-5 JLH-630WO-10 JLH-630WO-20	6.3	13860	5 10 20	21.2	1	10	16-5/16	84	3/8	57.25 72.00 103.00

JET Material Handling

(H)

JET JLP Series

Lever Hoists

- Economical lever hoist designed for years of trouble-free operation
- 3/4-ton to 6-ton capacities
- 5', 10', and 20' lifts available
- All steel construction with a durable powder coat finish
- Completely enclosed Weston type automatic brake system holds load in any position
- Easy-to-use with single hand operation and control
- Simple design makes routine inspection and maintenance easy
- Freewheeling feature without load for quick load attachment
- Hardened grade 80 low wear chain
- Drop forged hooks with heavy-duty safety latches swivel 360° for easy rigging
- Proof tested with test certificate
- Complies with OSHA, ANSI/ASME B30.21 and HST-3 standards

CAUTION

Be sure that the supporting structures and load-attaching devices used in conjunction with this hoist provide an adequate safety factor to handle the rated load plus the weight of the equipment. If in doubt, consult a qualified structural engineer. This equipment is not to be used for lifting, supporting or transporting people, or lifting or supporting loads over people.

IMPORTANT

Before installation, read owner's manual for additional warnings and precautions. Not for use in an explosive environment.



Stock No. 187711

Stock No.	Model	Rated Capacity (Ton)	Standard Lift (Ft.)	Min. Distance Between Hooks (In.)	No. of Falls	Load Chain (Dia./MM)	Lever Length (In.)	Pounds Pull to Lift Capacity	Lift Per Full Turn of Lever (In.)	Ship Weight (Lbs.)
187707 187708 187710	JLP-75-5 JLP-75-10 JLP-75-20	3/4	5 10 20	12-7/16	1	6	10-1/4	32	3/4	17 20 25
187711 187712 187714	JLP-150-5 JLP-150-10 JLP-150-20	1-1/2	5 10 20	14	1	8	16-1/8	42	7/8	28 33 43
187715 187716 187718	JLP-300-5 JLP-300-10 JLP-300-20	3	5 10 20	19-3/4	1	10	16-1/8	72	5/8	46 54 69
187719 187720	JLP-600-5 JLP-600-20	6	5 20	24-7/16	2	10	16-1/8	76	5/8	68 113

JET Material Handling

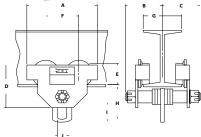
(計)

JET PT Series Industrial-Duty Plain Trolleys

- Designed for low maintenance and trouble-free operation through a wide range of beams
- 1/2 ton to 10-ton capacity
- For use with wide-flange H-beams, standard I-beams, or curved track
- Multiple spacer washers make beam flange width adjustment quick and easy
- Rugged steel side plates feature built-in bumper guards
- · Hardened wheels with lubricated for life, double sealed ball bearings
- Proof tested with test certificate
- Compliance: OSHA, ANSI/ASME B30.11 and B30.17 standards



Stock No.	Model	Capacity (Ton)	Beam Flange Width (In.)	Beam Height (Ft.)	Min. Radius Curve (In.)	Ship Weight (Lbs.)
252005	1/2 PT	1/2	2-1/2 - 8	4 — 19	39	20
252010	1 PT	1	3 - 8		39	34
252015	1-1/2 PT	1-1/2	3-1/4 - 8		43	43
252020	2 PT	2	3-1/4 - 8		43	52
252030	3 PT	3	4 - 8		51	88
252050	5 PT	5	4-5/6 — 8		55	129
252060	10 PT	10	4-3/4 — 8		67	213



Dimensions (In.)

Model	Α	В	С	D	E	F	G	Н	I	J
1/2 PT	8-3/8"	6-3/16"	6-3/16"	5-1/8"	2-5/16"	4"	2-1/2" — 8	4"	1-9/16"	15/16"
1 PT	9-15/16"	6-1/2"	6-1/2"	6-1/8"	2-15/16"	4-5/8"	3" — 8	4-1/2"	1-15/16"	1-3/16"
1-1/2 PT	10-7/8"	6-5/8"	6-5/8"	6-3/8"	3-3/8"	4-7/8"	3-1/4" — 8	5-1/8"	2-1/2"	1-5/16"
2 PT	11-7/8"	6-7/8"	6-7/8"	6-11/16"	3-9/16"	5-3/8"	3-1/4" — 8	5-1/4"	2-9/16"	1-7/16"
3 PT	13-5/8"	7-5/16"	7-5/16"	8-9/16"	4-5/16"	6-3/16"	4" — 8	6-5/8"	3"	1-3/4"
5 PT	15-1/16"	7-7/8"	7-7/8"	10-1/16"	4-13/16"	6-3/4"	4-5/8" — 8	7-7/8"	3-13/16"	2-3/8"
10 PT	17-15/16"	8-1/2"	8-1/2"	11-5/8"	5-15/16"	7-7/8"	4-3/4" — 8	10-1/8"	5"	3-1/4"

JET SBC Series Industrial-Duty Beam Clamps

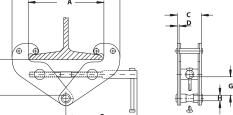
- For construction, commercial and industrial vertical or horizontal rigging operations
- 1-ton to 5-ton capacities
- Mount hoists or lift beams with portable lightweight clamp
- Adjusts with ease to fit a broad range of wide-flange H or standard I-beams
- Clamp jaw designed to distribute the load away from beam flange edge
- · Low headroom with built-in suspension rod
- Proof tested with test certificate
- Compliance: ANSI/ASME B30.17 and B30.20 standards

CAUTION

Read owners manual for additional warnings and precautions before use. Failure to read, understand and follow all instructions can result in serious injury. Do not exceed rated capacity. Use clamp only if authorized and properly trained. Do not move unbalanced load. Not for use in explosive environment.

		Capacity	Ship Weight	
Stock No.	Model	(Lbs.)	Beam Flange Width (In.)	(Lbs.)
252710	JBC-1	2000	2-31/32-8-21/32	12 lbs.
252720	JBC-2	4000	2-31/32-8-21/32	14 lbs.
252730	JBC-3	6000	3-15/16-9-2/32	27 lbs.
252750	JBC-5	10000	4-15/16-10-5/8	34 lbs.





Dimensions (In.)

Madal	Dim. (In.) Max A	Min	Max.	0	Б	F	Max.	Min.	Min.	
Model	IVIAX A	D	D		U		Г	Г	G	П
JBC-1	9-21/32	7-3/32	14-11/64	2-3/4	13/64	9-9/32	5-5/16	3-35/64	1-3/16	13/16
JBC-2	9-21/32	7-3/32	14-11/64	2-29/32	1/4	9-9/32	5-5/16	3-35/64	1-3/16	13/16
JBC-3	11-5/8	9-27/32	17-11/32	4/-21/32	5/16	10-1/4	6-11/16	4-11/32	2-11/64	1
JBC-5	11-7/32	10-7/16	19-3/32	5-1/2	25/64	10-1/4	6-15/16	4-15/16	2-3/64	1-7/64

JET Material Handling



JET JHJ Series

Heavy-Duty Industrial Bottle Jacks

- For lifting, pushing, spreading, bending, pressing or straightening requirements
- Not affected by temperature extremes
- Low profile truck models or standard models
- Electrically welded base and cylinders to assure strength and eliminate leaks
- · All models work in upright, angle or horizontal position
- Pump handle included
- Carrying handles on 12-1/2 to 100-ton models
- Complies with ANSI/ASME B30.1 and PALD-1 standards



Stock No.	Model	Rated Capacity (Ton)	Minimum Height (In.)	Piston Height (In.)	Head Screw (H/In.)	Max. Height (In.)	Base Size (LXW/ In.)	Ship Weight (Lbs.)
453301	JHJ-2	2	7-1/8	4-1/2	2	13-5/8	4-1/2 x 2-1/2	5
453303	JHJ-3	3	7-1/2	4-1/2	2-3/8	14-3/8	4-9/16 x 2-13/16	6
453305	JHJ-5	5	7-7/8	4-5/8	2-3/4	15-1/2	5-5/8 x 3-1/4	9
453308	JHJ-8	8	7-7/8	4-5/8	2-3/4	15-1/2	6 x 3-1/2	13
453312	JHJ-12 1/2	12-1/2	9-1/2	5-7/8	3-1/8	18-1/2	6-1/2 x 4-1/8	18
453313K	JHJ-12 1/2L	12-1/2	6-3/4	3-3/4	3	13-3/8	6-1/2 x 4-1/8	15
453317	JHJ-17 1/2	17-1/2	10-3/8	6-1/2	3-1/8	20	7-1/8 x 4-5/8	24
453318K	JHJ-17 1/2L	17-1/2	6-3/4	3-1/2	2-3/4	13	7-1/8 x 4-5/8	19
453322	JHJ-22 1/2	22-1/2	10-5/8	6-1/4	-	16-7/8	7-1/8 x 5-1/2	28
453323K	JHJ-22 1/2L	22-1/2	7-1/8	3-3/8	1-1/2	12	7-1/4 x 5-1/16	23
453335K	JHJ-35	35	11	6-1/4	-	17-1/4	8-3/8 x 5-1/2	48
453360K	JHJ-60	60	12	6-3/4	-	8-5/8	9-1/4 x 7-3/8	82
453399K	JHJ-100	100	12	5-23/32	-	17-11/16	14-31/32 x 10-7/16	225

JET PTX & JTX Series

Pallet Trucks

 One-piece cast pump features high quality seals, hardened and chrome plated ram and piston, top-of stroke and overload bypass valves

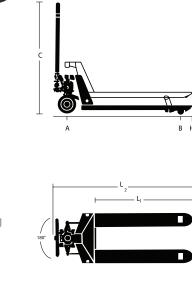
 Rounded fork tips with nylon guide rollers for trouble-free pallet entry and exit

· Solid steel push rod never needs adjustment

210° turning radius

 Large 8" poly over aluminum steering wheels feature double sealed, life time lubricated bearings (JTX Model)

• 2-1/2" turning radius (PTX Model)



Dimensions (In.)

Stock No.	Model	Capacity	W1	W2	L1	L2	H1	H2	А	В	С	Ship Weight (Lbs.)
140093	PTX-2748	5500 lbs.	27	6	48	63	6-1/4	2-1/2	7 x 2	2-1/2 x 3-3/4	47-1/4	196
140800	JTX-2748	8000 lbs.	27	6-1/4	48	63-1/2	6-1/4	3-1/4	8 x 2	3-1/4 x 3-1/2	49-1/4	240

Air Tuggers

Michigan Pneumatic

Short Drum Tuggers

Light, compact tuggers designed for low air consumption and high efficiency. Can be mounted to a wall, floor or ceiling. Can also be mounted to a portable compressor and moved from one job to another. *Allow 120 days for delivery.







Model MP-W10220SACMB



Model MP-W20220SACMB

Michigan Pneumatic Manual Brake Models

Model MP-W05AA3SACMB

Short Drum		Line Speed				Air Inlet	Weight			
Model No.	Capacity	@ Capacity	1/4"	5/16"	3/8"	7/16"	1/2"	5/8"	Thread	w/o Rope
MP-W05AA3SACMB	1100 lbs.	62 ft.	213 ft.	147 ft.	-	-	-	-	3/4"	97 lbs.
MP-W10220SACMB	2200 lbs.	121 ft.	-	-	688 ft.	475 ft.	383 ft.	_	1"	566 lbs.
MP-W20220SACMB	4400 lbs.	62 ft.	-	-	-	476 ft.	384 ft.	-	1"	586 lbs.
MP-W3036SACMB	6600 lbs.	62 ft.	-	-	-	-	-	525 ft.	1-1/4"	1035 lbs.





Model MP-W10220SAAB



Model MP-W20220SAAB



Drum Guards

Part No.	Fits Tool Model No.
E302-104G	MP-W05 Series
E398-003G	MP-W10220LAAB MP-W10220LACMB MP-W20220LAAB MP-W20220LACMB
E398-001G	MP-W10220SAAB MP-W10220SACMB MP-W20220SAAB MP-W20220SACMB
E398-007G	MP-W3036LAAB MP-W3036LACMB
E305-013G	MP-W5036LAAB MP-W5036LACMB

Michigan Pneumatic Automatic Brake Models

mongan i noamano	nonigan i noumato riatomato Diano modolo												
Short Drum		Line Speed		Air Inlet	Weight								
Model No.	Capacity	@ Capacity	1/4"	5/16"	3/8"	7/16"	1/2"	5/8"	Thread	w/o Rope			
MP-W05AA3SAAB *	1100 lbs.	62 ft.	213 ft.	147 ft.	-	-	-	-	3/4"	104 lbs.			
MP-W10220SAAB	2200 lbs.	121 ft.	-	-	688 ft.	475 ft.	383 ft.	-	1"	588 lbs.			
MP-W20220SAAB *	4400 lbs.	62 ft.	-	-	-	476 ft.	384 ft.	-	1"	608 lbs.			
MP-W3036SAAB *	6600 lbs.	62 ft.	_	-	-	_	-	525 ft.	1-1/4"	1066 lbs.			

Air Tuggers

Michigan Pneumatic

Long Drum Tuggers

Light, compact tuggers designed for low air consumption and high efficiency. Can be mounted to a wall, floor or ceiling. Can also be mounted to a portable compressor and moved from one job to another. *Allow 120 days for delivery.



Model MP-HUL



Model MP-W3036LACMB



Model MP-W5036LACMB 4 Piston Unit (shown)

NEW MODEL

Model MP-W5045LACMB 5 Piston Unit (not shown)

Michigan Pneumatic Manual Brake Models

Long Drum		Line Speed	Cable Capacity						Air Inlet	Weight
Model No.	Capacity	@ Capacity	3/8"	7/16"	1/2"	5/8"	3/4"	7/8"	Thread	w/o Rope
MP-HUL	2000 lbs.	110 ft.	1445 ft.	1012 ft.	813 ft.	-	-	-	1"	562 lbs.
MP-W10220LACMB	2200 lbs.	121 ft.	1378 ft.	951 ft.	768 ft.	-	-	-	1"	608 lbs.
MP-W20220LACMB	4400 lbs.	62 ft.	-	952 ft.	768 ft.	-	-	-	1"	632 lbs.
MP-W3036LACMB	6600 lbs.	62 ft.	-	-	-	1050 ft.	-	-	1-1/4"	1130 lbs.
MP-W5036LACMB	11000 lbs.	36 ft.	-	-	-	-	820 ft.	755 ft.	1-1/4"	1890 lbs.
MP-W5045LACMB	11000 lbs.	59 ft.	-	-	-	-	-	750 ft.	2"	1958 lbs.





Model MP-W20220LAAB



Model MP-W5036LAAB

Model MP-W3036LAAB

Michigan Pneumatic Automatic Brake Models

Long Drum		Line Speed				Air Inlet	Weight			
Model No.	Capacity	@ Capacity	3/8"	7/16"	1/2"	5/8"	3/4"	7/8"	Thread	w/o Rope
MP-W10220LAAB *	2200 lbs.	121 ft.	1378 ft.	951 ft.	768 ft.	-	-	-	1"	635 lbs.
MP-W20220LAAB *	4400 lbs.	62 ft.	-	952 ft.	768 ft.	-	-	-	1"	654 lbs.
MP-W3036LAAB *	6600 lbs.	62 ft.	-	-	-	1050 ft.	-	-	1-1/4"	1161 lbs.
MP-W5036LAAB	11000 lbs.	36 ft.	-	-	-	-	820 ft.	755 ft.	1-1/4"	1923 lbs.

Tool Balancers

(計)

Michigan Pneumatic

Tool Balancers

Applied ergonomics makes load weightless. Features reinforced hanging bracket with safety hook for ceiling mounting and extra holes for safety chain attachments.




Model	Tension	Cable	Min. Hook to	Cable	Weight
No.	Range	Travel	Hook Dist.	Material	
MP-2BAL MP-4BAL MP-7BAL	2-4 lbs.	6 ft.	11-1/2"	Uncoated Steel	1.25 lbs.

Michigan Pneumatic Model BM-SK3

Torque Reaction Arm

Bench mounted telescoping reaction arm eliminates sidekick torque up to 200 in.-lbs. Bolts directly to workspace. Other styles available. All accessories except the screwdriver are included as shown.



Range of Motion	360° In Most Planes
Working Radius	16" to 32"
Tool Support Range	Up to 5 lbs.

Michigan Pneumatic

Hubbell Balancers

Applied ergonomics makes load weightless. Features reinforced hanging bracket with safety hook for ceiling mounting and extra holes for safety chain attachments. **Locking models available.**

Model No.	Tension Range	Cable Travel	Min. Hook to Hook Dist.	Cable Material	Weight
MP-BD01 MP-BD03 MP-BD05	0.5-1.5 lbs. 1.5-3 lbs. 3-5 lbs.	5 ft.	9-1/4"	Coated Steel	1.25 lbs. 1.25 lbs. 1.50 lbs.
MP-BG07 MP-BG10 MP-BG15 MP-BG20	5-10 lbs. 8-12 lbs. 10-15 lbs. 16-23 lbs.	8 ft.	13-7/8"	Coated Steel	6 lbs. 7 lbs. 8 lbs. 8 lbs.



Michigan Pneumatic

Heavy-Duty Tool Balancers

Rugged, compact, precision engineered tool balancers designed to improve productivity while reducing maintenance costs of small tools and operator fatigue. Smooth tension through the full cable length, plus an adjustment knob for tension control is your assurance of the safest, most reliable tool balancer. Keeps tools always at the ready with no lifting and no wasted motion.

- · Heavy-duty all steel construction.
- · Simple external tension adjustment.
- Adjustable cable stop for convenient operation.
- Ready for immediate installation with tool clip.
- Automatic safety lock.
- Self-contained mainspring.

Model No.	Tension Range	Cable Travel	Min. Hook to Hook Dist.	Cable Material	Weight
MP-BL02 MP-BL05 MP-BL08 MP-BL10 MP-BL15 MP-BL25	1-3.5 lbs. 2-4.5 lbs. 4.5-8 lbs. 6.5-13.5 lbs. 11-19 lbs. 18-25 lbs.	8 ft.	10-1/4" 10-1/4" 10-1/4" 12-5/8" 12-5/8" 12-5/8"	Nylon	2.75 lbs. 2.75 lbs. 3 lbs. 3 lbs. 3.5 lbs. 3.5 lbs.



Tool Balancers & Hose Reels

Michigan Pneumatic

Low Range Balancers

Lightweight Steel Construction

- Balance Range 1.1 3.3 lbs.
- 3/32" diameter steel cable.

Standard reel type spring balancer for light loads.



	Tension	Tension Cable Min. Ho		
Model No.	Range	Travel	Hook Dist.	Weight
MP-SW-1	1.1-3.3 lbs.	3.9 ft.	9-1/4"	1.1 lbs.

Michigan Pneumatic

Medium-Duty Balancers

Cast Aluminum Construction

- Balance Range 2.2 14.3 lbs.
- 1/8" diameter steel cable.
- 360° swivel hook.

Tapered drum spring balancer for production use. The tapered drum minimizes tension build-up as the cable is extended. Ideal for small assembly operations.



	Tension	Cable	Min. Hook to	
Model No.	Range	Travel	Hook Dist.	Weight
MP-SW-3	2.2-6.6 lbs.			3.0 lbs.
MP-SW-5	5.5-11 lbs.	4.2 ft.	11-3/8"	3.3 lbs.
MP-SW-6.5	6.6-14.3 lbs.			3.5 lbs.

Michigan Pneumatic

Heavy-Duty Balancers

Cast Aluminum Construction

- Balance Range 9.9 33 lbs.
- 3/16" diameter steel cable.
- 360° swivel hook.

Ideal for jobs up to 33 lbs. where reel style balancers fail. The tapered drum minimizes tension build-up as the cable is extended.

	Tension	Cable	Min. Hook to	
Model No.	Range	Travel	Hook Dist.	Weight
MP-SW-9	9.9-19.8 lbs.	4.2 ft.	13-1/4"	7.4 lbs.
MP-SW-15	19.8-33 lbs.	4.2 π.	13-1/4"	8.3 lbs.

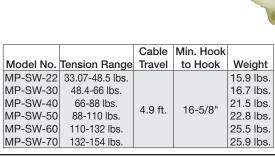
Michigan Pneumatic

Heavy-Duty High Capacity Balancers

Cast Aluminum Construction

- Balance Range 33 154 lbs.
- 7/32" diameter steel cable.
- 360° swivel hook.

Designed for automobile assembly, meatpacking and steel manufacturing plants. The tapered drum minimizes tension build-up as the cable is extended.



Aero-Motive Model 15F

Heavy-Duty Steel Balancer

- Easy tension adjustment
- Durable 3/32" diameter stranded steel aircraft cable
- Long-lasting mainspring

Industrial model designed for repetitive assembly line work, steel manufacturing plants and machine shops.



	Tension	Cable	Min. Hook to	
Model No.	Range	Travel	Hook Dist.	Weight
15F	8-15 lbs.	8 ft.	15-1/4"	8.8 lbs.

Michigan Pneumatic

Auto Rewind Hose Reel

Lightweight, impact resistant polypropylene construction, UV stabilized for outside applications. Features a positive locking mechanism which enables hose to lock at any length. Can be installed at any position on a wall, ceiling or vehicle. Includes 50 ft. of 3/8" I.D. superflex outlet hose and 3 ft. of 3/8" I.D. inlet hose, heavy-duty mounting bracket and carrying handle.



Model RC2000-10 50 ft. 3/8" Hose

Clamps

Michigan Pneumatic

Industrial Quality "C" Clamps

Spatter Resistant Deep Throat

The extra deep throat allows maximum clearance for body builders, welders (weld spatter will not stick to the copper plated screw and swivel), wood workers and general machine shop workers. Drop forged and heat treated with a tough Acme thread for long life and durable performance.

Model No.	Capacity	Throat Depth	Length	Width	Screw Diameter
CC402	2"	2"	6"	3-3/4"	1/2"
CC403	3"	2-1/2"	8"	4-1/4"	5/8"
CC404	4"	2-7/8"	10"	5"	3/4"
CC406	6"	3-5/8"	12"	6"	3/4"
CC408	8"	4-1/2"	14-1/2"	7"	3/4"
CC410	10"	5-3/8"	17-1/4"	8-1/2"	3/4"
CC412	12"	5-3/4"	20"	9-3/8"	7/8"



Michigan Pneumatic

Heavy-Duty Forged "C" Clamps

Heaviest Clamp Made

Features a heat treated, drop forged frame and tempered steel spindles turned from bar stock. Also includes an unconditional guarantee against breakage, natural finish and bulk packaging. Heat treated screws and square heads provide for use of wrenches.

Model No.	Capacity	Throat Depth	Screw Diameter	Min. Test Load	Weight
CC1H	1-1/4"	1-1/8"	3/8"	5600 lbs.	1 lb.
CC112H	1-1/2"	1-3/8"	1/2"	9000 lbs.	2 lbs.
CC2H	2-1/2"	1-1/2"	5/8"	13500 lbs.	4 lbs.
CC3H	3-1/2"	2-1/4"	3/4"	17000 lbs.	7 lbs.
CC4H	4-1/2"	2-3/4"	7/8"	20000 lbs.	10 lbs.
CC5H	5-1/2"	3-1/8"	1"	23000 lbs.	15 lbs.
CC6H	6-1/2"	3-1/2"	1-1/8"	27000 lbs.	18 lbs.
CC8H	8-1/2"	3-3/4"	1-1/4"	31250 lbs.	25 lbs.
CC10H	10-1/2"	4-1/8"	1-1/4"	35000 lbs.	30 lbs.
CC12H	12-1/2"	4-1/2"	1-1/2"	40000 lbs.	35 lbs.



Michigan Pneumatic Forged Steel Machine Strap Clamps



U-Series Strap Clamps



Finger-Series Strap Clamps



Plain-Series Strap Clamps



Gooseneck-Series Strap Clamps

Model				Slot	Slot		Approx.
No.	Length	Width	Thickness	Width	Length	Offset	Weight
UC-64	4"	1-3/4"	3/4"	11/16"	3-1/2"	-	1 lb.
UC-66	6"	2"	7/8"	11/16"	5-1/2"	-	2 lbs.
UC-68	8"	2-3/8"	1-1/8"	13/16"	7-3/8"	-	4 lbs.
UC-110	10"	2-3/4"	1-1/4"	15/16"	9"	-	6.5 lbs.
UC-112	12"	3-1/4"	1-3/8"	1-1/16"	11"	-	11 lbs.

Model				Slot	Slot		Approx.
No.	Length	Width	Thickness	Width	Length	Offset	Weight
FC-44	4"	1-3/8"	3/4"	11/16"	1-3/8"	-	.75 lb.
FC-46	6"	1-3/4"	7/8"	11/16"	1-15/16"	-	1.5 lbs.
FC-48	8"	2-1/8"	1-1/8"	13/16"	2-9/16"	-	3 lbs.

Model				Slot	Slot		Approx.
No.	Length	Width	Thickness	Width	Length	Offset	Weight
PC-54	4"	1-5/8"	3/4"	11/16"	1-3/8"	-	1 lb.
PC-56	6"	1-3/4"	7/8"	11/16"	2-1/16"	-	1.75 lbs.
PC-58	8"	2-1/8"	1-1/8"	13/16"	2-13/16"	-	3.75 lbs.
PC-59	10"	2-1/2"	1-3/8"	15/16"	3-11/16"	-	7 lbs.

Model				Slot	Slot		Approx.
No.	Length	Width	Thickness	Width	Length	Offset	Weight
GC-74	4"	1-3/8"	3/4"	11/16"	15/16"	13/16"	1 lb.
GC-76	6"	1-3/4"	7/8"	11/16"	1-11/16"	15/16"	2 lbs.
GC-78	8"	2-1/8"	1-1/8"	13/16"	2-7/16"	1-1/8"	4.25 lbs.

Miscellaneous Tools

(H)

Wilton® Heavy-Duty Vises

Rugged, dependable, economically priced general purpose vises. Features locking swivel base, replaceable jaws, fabricated steel construction, built-in anvil with horn and pipe jaws.



Weight

19.40 lbs.

29.20 lbs.

41.85 lbs.

64.10 lbs.

86.20 lbs.

600648HD

Ideal for construction and automotive applications.

Air Caulking Gun

Michigan Pneumatic Model MP-290-ST

Produces a constant flow for an even bead.



Max. Air Pressure70 psi
Air Inlet Thread1/4"
Tube Size 2" dia. x 8-1/2" lg.

JET Toe & Screw Jacks

Jaw

Width

4-1/2'

5-1/21

6-1/2"

6'

Jaw

Opening

5-1/2"

7-1/2"

6"

Screw Jacks

Model No.

600674

600675

600676

600656HD

600648HD

Model No.	Rated	Screw	Base	Closed	Extended
	Capacity	Size	Size	Height	Height
SJ-5T	5 ton	1" x 6"	4-1/2"	9"	13"
SJ-10T	10 ton	1-1/2" x 8-3/8"	5-1/4"	11"	17-1/2"
SJ-15T	15 ton	1-5/8" x 10-1/2"	6"	13-3/4"	21"
SJ-20T	20 ton	2" x 12"	6-7/8"	16"	25"
SJ-25T	25 ton	2-1/2" x 12"	8"	16-1/2"	25-1/4"

Throat

Depth

2-5/8"

3-1/2"

4-1/2"

3-5/16"

3-13/16"

Pipe Jaw

1/8" to 2" 1/8" to 2-1/2" 1/8" to 2-1/2"

1/8" to 3" 1/8" to 3"

Turning Bars

Model No.	Size	Fits Jack
440301	1/2" x 18"	SJ-5T
440302	5/8" x 24"	SJ-10T
440303	3/4" x 36"	SJ-15T to SJ-25T
440304	3/4" x 42"	SJ-15T to SJ-25T



Michigan Pneumatic Model APGG1 **Air Operated Grease Gun**

One handed grease gun delivers 1500 to 9000 psi each time the trigger is pressed. Loads three ways and has E-Z air vent cap. Equipped with 1/4" NPT fitting.



Michigan Pneumatic Model MC-114

High Frequency Vibrator

For Molding/Core Machines and Foundries

Heavy-duty vibrator cast from ductile iron and precision machined to provide a long service life under the most adverse foundry conditions. Ideal for all production and automotive foundries. **Other models available.**



440304

Length	5-3/4"
Height	3-1/4"
Width	2-3/8"
Mounting Bolt Centers	. 3-3/4" or 4"
Weight	7 lbs.
Vibrations/Min. @ 70 psi	9100
Air Inlet Thread	1/4"

Chicago Pneumatic Model CP-718

Car Shaker/Vibrator

Quickly locates all interior and exterior squeaks and rattles. Includes 28 ft. air supply and extension hose, frequency control regulator and 8 ft. exhaust hose with muffler.



Recommended Air Pressure	100-145 psi
Vibrations Per Minute	300-1400
Cylinder Weight	15 lbs.
Hose Size	3/8"
Average Air Consumption	3 cfm

Air Line Accessories

Michigan Pneumatic Mini-Lube Portable Lubricator

Model 100250 - 1/4" Air Flow 5-15 cfm



Weight	2.5 oz.
Length	
Maximum O.D	1-3/16"
Pipe Size	1/4"
Oil Capacity	

Michigan Pneumatic Midget-Lube Portable Lubricator

Model 300250 - 1/4" Air Flow 8-20 cfm **Model 300375** - 3/8" Air Flow 10-30 cfm



Weight	3.5 oz.
Length	2-1/2"
Maximum O.D	1-1/4"
Pipe Sizes	1/4" & 3/8"
Oil Capacity	9 сс

Michigan Pneumatic Master-Lube Portable Lubricator

Model 400250 - 1/4" Air Flow 8-20 cfm **Model 400375** - 3/8" Air Flow 10-40 cfm **Model 400500** - 1/2" Air Flow 25-65 cfm



Weight	5 oz.
Length	3-1/4"
Maximum O.D	
Pipe Sizes	1/4". 3/8" & 1/2"
Oil Capacity	

Air Tool Inlet Regulators

Ideal for restricting the air flow to tools not equipped with builtin regulators. Model 894 CP style regulator features brass construction and a spring loaded ratchet, which prevents unintentional setting changes.

Easy to install, easy to use.

 Provides precise regulation of air.

Model 894 1/4" NPT Model 5711 1/4" NPT Model 038-0.375 3/8" NPT Model 038-0.500 1/2" NPT



894

1/4" Regulator

with Pressure Gauge Model 5712-F

Ideal for restricting air flow to tools with 1/4" pipe thread. Features a built-in pressure gauge for perfect control of power. Handy, sturdy design and easy to attach.



Regulator Pressure Gauge

 Quality air gauge designed for use with any air tool.

Metal case with glass lens.



Model PG1 1/8" MPT, back mount, 0-160 psi, 1-1/2" dial Model PG2 1/4" MPT, back mount, 0-200 psi, 2" dial 1/4" MPT, bottom mount, 0-160 psi, 2" dial Other sizes and pressure ranges available.

Air Line Pressure Gauge

- For constant reading of line pressure.
- 1/4" male bottom connection.
- Large indicator dial.
- Chrome plated case.

Model No.	Range	Dial Size
GB14100	0-100 psi	
GB14160	0-160 psi	2"
GB14200	0-200 psi	
GB14300	0-300 psi	
GB16160	0-160 psi	
GB16200	0-200 psi	2-1/2"
GB16300	0-300 psi	
GB17600	0-600 psi	3-1/2"

Other sizes and pressure ranges available.

Safety Excess Flow Check Valve

- OSHA approved.
- Tamper proof construction.
- Allows full, unrestricted airflow.
- Automatically shuts off air flow in case of sudden air line break protecting personnel and property.
- Automatic reset after line repair.

Model No.	Inlet Size	Outlet Size
SV802	1/4" FPT	1/4" FPT
SV803	3/8" FPT	3/8" FPT
SV804	1/2" FPT	1/2" FPT
SV200F-85	2-1/4" FPT	2-1/4" FPT
SV806	3/4" MPT	3/4" FPT
SV808	1" MPT	1" FPT



Full Flow Brass Ball Valve

For control of air, water and oil in hoses or pipelines up to 400 psi. Features a brass valve body, brass stems, stainless steel ball and die cast aluminum handle with a vinyl sleeve. Equipped with female threaded ends and full port design.

Model No.	Pipe Size
21104	1/4"
21106	3/8"
21108	1/2"
21112	3/4"
21116	1"
21120	1-1/4"



Filters, Regulators & Lubricators Heavy-Duty Design for Total Air Line Protection



Michigan Pneumatic

Miniature Assemblies - with Gauge

MPT miniature assemblies include a filter, regulator, lubricator and gauge. Ideal where space is at a premium and a must for maximum protection of air operated equipment. Filters feature a 5 micron sintered plastic element.

F50-1 1/8" Filter F50-2 1/4" Filter R55-1 1/8" Regulator 1/8" Regulator & Gauge R55-1G R55-2 1/4" Regulator R55-2G 1/4" Regulator & Gauge L50-1 1/8" Lubricator L50-2 1/4" Lubricator

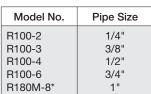



Complete Assembly	Pipe Size	Capacity	Pressure
FRL-55-1 FRL-55-2	1/8" 1/4"	1-1/2 oz.	0-100 psi

Michigan Pneumatic

Regulators

MPT regulators reduce high primary air pressure to a secondary air pressure of 0-200 psi. This simple, accurate pressure reduction device provides stable air pressure within a recommended range for maximum operating efficiency. Ideal for controlling the speed and power of air equipment. To order with gauge, please specify "G" after the part number. *High Capacity.





Michigan Pneumatic

Filters

MPT filters eliminate the dangers of corrosive damage to compressed air equipment by effectively removing pipeline impurities such as scale, dirt, rust and moisture from the air stream. Designed to prevent abrasive damage. Water is drained off through a petcock. Maximum working pressure 150 psi. Features a 5 micron sintered plastic element. *High Capacity.

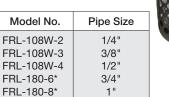
Model No.	Pipe Size	Capacity
F100-2	1/4"	8 oz.
F100-3	3/8"	8 oz.
F100-4	1/2"	8 oz.
F100-6*	3/4"	16 oz.
F100-8*	1"	16.07



Michigan Pneumatic

Complete Assemblies - with Gauge

MPT trio assemblies include a filter, regulator, lubricator and gauge. An efficient, compact and permanent control assembly specially designed to provide maximum protection for air operated equipment, allowing tools to produce at peak operating efficiency. *High Capacity.





Model

L100-8

Michigan Pneumatic

Lubricators

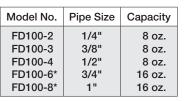
MPT lubricators automatically introduce an oil mist into the compressed air stream. Oil lubricates all precision working parts of air operated equipment, eliminating wear and allowing tools to produce at peak operating efficiency with a minimum of unscheduled downtime. Works with pipe scale, water and sludge in the bowl. L28W features external oil adjustment. *High Capacity.

Pipe Size	Capacity
1/4"	1/2 pint
3/8"	1/2 pint
1/2"	1/2 pint
3/4"	1 pint
1"	1 pint
	1/4" 3/8" 1/2" 3/4"

Michigan Pneumatic

Filters - with Automatic Drain

MPT airline filters with automatic drain automatically discharge water and contaminants from a filter for maximum protection of air operated equipment. Eliminates filter overflow. Other sizes available up to 2". Features a 5 micron sintered plastic element. *High Capacity.





Air Line Lubricators



Portable Air Line Lubricators

Designed to supply oil to air tools where it is not practical to use stationary lubricators. Can be installed as far away as 25 feet.Oil flows into the line each time the tool is started. Easy and inexpensive way to keep air tools operating at peak efficiency. Features adjustable oil flow, visible oil supply and rugged casting for use in severe conditions.

In-line filters designed to screw directly into the lubricators available on page 155.

TX-02000PR Pressure Relief Cap

TXLRK	Repair Kit		
D = = ! = ! A :			

Model No.	Oil Capacity	Pipe Size	Rec'd Air Flow @70PSI	Max. PSI	Length	Height	Weight
0-R	1.4 oz.	1/2"	30 cfm	500	4-1/2"	2-1/4"	0.88 lbs.
1-R	3.7 oz.	3/4"	70 cfm	260	6"	2-3/4"	1.50 lbs.
2-R	11.0 oz.	3/4"	70 cfm	300	7"	3-1/2"	2.00 lbs.
2A-R	11.0 oz.	1"	70 cfm	300	7"	3-1/2"	2.00 lbs.
3-R	16.0 oz.	1"	150 cfm	250	10"	3-3/4"	4.25 lbs.



Model 0-R Lubricator with optional pressure release cap

In-line Lubricator w/ Integral Filter

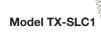


Model TX-1L-F

Model No.	Oil Capacity	Pipe Size	Rec'd Air Flow @70PSI	Max. PSI	Height
TX-0L-F	1.4 oz.	1/2"	30 cfm	500	2-1/4"
TX-1L-F	3.7 oz.	3/4"	70 cfm	260	2-3/4"

Safety Lock Cables

Helps prevent injury due to broken hose connections. Spring-powered loops provide a firm grip on the hose. Bleed air pressure from hose before removing safety lock cable.



Model No.	Cable Description (Dia. x L)	Fits Hose OD
TX-SLC1	1/8" x 20"	1/2" to 1-1/4"
TX-SLC2	1/4" x 38"	1-1/2" to 3"

Lubricator Whip Hose Assemblies



	Assembly Components			Air Flow
Model No.	Fitting to Tool	Hose	Lubricator	@ 70 psi
MP-1HW MP-2HW MP-3HW MP-4HW MP-4HW-0.500	1/4" MPT 3/8" MPT 1/2" MPT L-1 swivel (7/8"-24 thread) L-3 swivel (1/2" MPT)	1/2"ID x 6 ft.	0-R	30 cfm

Oil & Air Line Accessories



Air Inlet Hose Swivels

For use on all chipping hammers and rivet busters. Designed to eliminate hose kinking or twisting for greater operator efficiency.

Model No.	Fitting to Tool	Hose Connection	Note
L-1 L-2 L-4	7/8"-24 thread	1/2" hose barb 3/8" MPT 3/8" FPT	Surival Only
L-5 L-3 L-8	3/8" MPT 1/2" MPT 3/4" MPT	1/2" hose barb 1/2" hose barb 1/2" MPT	Swivel Only
L-1-Whip L-5-Whip L-3-Whip	7/8"-24 thread 3/8" MPT 1/2" MPT	1/2" hose barb	Swivel with 1/2" x 10 ft. whip hose and CP fitting



360° Swivels

Bi-directional 360° rotation universal joint keeps air hoses straight and untwisted. Increases the maneuverability of air tools and decreases operator fatique.



Screened Inlet Bushings

Keeps rust and other air line debris from contaminating your tools. Manufactured from solid steel with brass screens pressed into the bushing.

Mod	el No.	Description
19	989	1/4" MPT x 1/4" FPT
19	990	1/4" MPT x 3/8" FPT
19	991	3/8" MPT x 1/4" FPT
19	992	3/8" MPT x 3/8" FPT
19	993	3/8" MPT x 1/2" FPT
19	994	1/2" MPT x 3/8" FPT
19	995	1/2" MPT x 1/2" FPT





In-Line Air Filters

Protects air tools from rust, scale and dirt. Reduces expensive repairs and prolongs tool life. Designed for installation on air line at the point of use. Features a 40 micron sintered bronze filter element.



Model No.	Inlet Size	Outlet Size	Length
9072	1/4" FPT	1/4" MPT	2-5/16"
9073	3/8" FPT	3/8" MPT	2-5/16"
9074M	1/2" FPT	1/2" MPT	3-1/4"
9076M	3/4" FPT	3/4" MPT	3-1/4"
9074	1/2" FPT	1/2" FPT	3-1/4"
9076	3/4" FPT	3/4" FPT	3-1/4"

In-line Manifolds

- Supply up to 6 air hoses from one station, using up to 6 different style couplers
- Mount to workbench or wall
- Permits use of air by more than one mechanic



l	Model No.	Inlet Size	Outlet Size	No. of Ports
	D3404 D3406 D3408	1/4" 3/8" 1/2"	1/4"	3
	3043 3063	3/8"	1/4"	4 6

Marvel

Air Tool Oil

A specially formulated high grade lubricating oil for all piston and rotary-type air tools. Lubricates and rust proofs for longer tool life.

OIL-080 4 Ounce **OIL-085** 1 Quart



Winter Grade Oil

with De-Icing Additive

Designed for extreme weather conditions down to -45° F. Eliminates freezing while lubricating tools. Can be used in conventional air line lubricators or applied directly into the tools air inlet.

 Convenient "flip up" pour top (4 oz. and pint bottles only)

ATL004W 4 Ounce ATL016W 1 Pint ATL128W 1 Gallon



Manifolds

(H)

Michigan Pneumatic

Air Manifolds

Keep the work site uncluttered by using only one hose to power up to eight tools at once. Equipped with a gauge to monitor working pressure and a 200 psi pop-off valve to prevent excessive pressure build-up. Easily bolts to skids or other surfaces and multiple manifolds can be used in tandem.

AM23 1-1/2" 4-Lug Universal Coupling





Model No.	Number of Outlets	Capacity (Gallons)	Working Pressure	Inlet Size	Tank Diameter	Width w/Fittings	Height	Length	Weight
MP-3AMF-TNK	4	2.5	200 psi	1"	8"	18.5"	10"	23.0"	23 lbs.
MP-2AMF-TNK	8	15.0		2"	12"	22.0"	18"	34.5"	63 lbs.



Michigan Pneumatic Model MP-1AMF

Radial Air Manifold

Used in any industry with a need for multiple outlets of air to supply various pneumatic tools simultaneously. The 1-1/2" inlet can be dispersed through up to six separate outlets using 3/4" CP couplings. Each outlet is regulated by a bronze safety lock ball valve. Features a pressure relief valve for protection against excessive pressure and filters for clean air.

AM23 1-1/2" 4-Lug Universal Coupling

Diameter
Height15"
Weight102 lbs.
Air Inlet



Michigan Pneumatic Model MP-6-PAK

Radial Air Manifold - with Moisture Separator

Used in any industry with a need for multiple air outlets to supply various pneumatic tools simultaneously. The 1-1/2" inlet can be dispersed through up to six separate outlets using 3/4" CP couplings. Each has a manual shut-off valve and moisture separator with auto drain valve, increasing tool life. Rugged steel tubular design, with tabs, can be rolled to the job site and allows unit to be lifted and stacked.

AM23 1-1/2" 4-Lug Universal Coupling

Diameter	36"
Height	18"
Weight	175 lbs.
Air Inlet	1-1/2"

Air Hose & Accessories

H

Self-Storing Coiled Nylon Air Hose

- Rugged construction
- · Extends and retracts like a telephone cord
- Improves safety and efficiency
- Saves space
- Oil and abrasion resistant
- Lightweight
- 200 psi working pressure
- · Reusable male fittings

Features 360° Swivel Fittings.

1/4" Coiled Hose

Model No.	Length	Storage Length
N14-12B	12 ft.	5"
N14-25B	25 ft.	10"
N14-50B	50 ft.	20"

3/8" Coiled Hose

Model No.	Length	Storage Length
N38-12B	12 ft.	5"
N38-25B	25 ft.	10"
N38-50B	50 ft.	20"

1/2" Coiled Hose

Model No.	Length	Storage Length
N12-12B	12 ft.	5"
N12-25B	25 ft.	10"
N12-50B	50 ft.	20"

Industrial Grade Air Hose - with Fittings

- Maximum pressure 200 psi to 250 psi
- Heavy-duty double strand
- · High tensile rayon cord
- Braided body
- Tough neoprene
- Oil resistant



ne	
THE C	

Industrial Whip Hose - with Fittings

- Maximum pressure
 200 psi to 250 psi
- Oil resistant



Model	Hose ID	Hose OD	Length	Max.PSI	Fittings
WH-2 WH-4 WH-6	1/4" 3/8" 1/2"	1/2" 11/16" 1-3/16"	10 ft.	200 psi 200 psi 250 psi	1/4" MPT 1/4" MPT 1/2" MPT
WH-7 WH-8 WH-9 WH-94 WH-10	1/2"	1-3/16"	10 ft.	250 psi	1/4" MPT x CP 3/8" MPT x CP 1/2" MPT x CP 1/2" MPT x 3/8" MPT 1/2" MPT x 3/4" MPT
WH-11 WH-12 WH-13 WH-14	1/2"	1-3/16"	10 ft.	250 psi	1/2" MPT x L-1 1/2" MPT x L-3 3/4" MPT x L-1 3/4" MPT x L-3

Model Hose ID Hose OD Length Max.PSI **Fittings** AH-1 1/4" 1/2" 25 ft. AH-2 1/4" 1/2" 50 ft. 200 psi 1/4" MPT AH-3 3/8" 11/16" 25 ft. AH-4 3/8" 11/16" 50 ft. AH-44 1/2" 1-3/16" 25 ft. 1/2" MPT 1/2" MPT AH-45 1/2" 1-3/16" 50 ft. 250 psi AH-5 3/4" 1-5/32" 50 ft. Chicago Fitting AH-6 1-7/16" 50 ft. Chicago Fitting

Other sizes also available. All air hoses are industrial grade construction.

Neoprene Swivel Pigtail Assemblies

with Female Fitting and Male Swivel



Model No.	Hose Size ID	Length	Fittings
RP0418S RP0436S	1/4"	18" 36"	1/4" NPT
RP0618S RP0624S RP0636S	3/8"	18" 24" 36"	3/8" NPT

Stainless Worm Gear Hose Clamps



		I
Model No.	Minimum Diameter	Maximum Diameter
HS6	7/16"	25/32"
HS8	1/2"	29/32"
HS10	9/16"	1-1/16"
HS12	11/16"	1-1/4"
HS16	13/16"	1-1/2"
HS20	13/16"	1-3/4"
HS24	1-1/16"	2"
HS28	1-5/16"	2-1/4"
HS32	1-9/16"	2-1/2"

K-Series Band Clamps & Tools

Model	ID
K3-CLAMP K311-CLAMP K4-CLAMP K5-CLAMP K6-CLAMP K7-CLAMP K8-CLAMP K9-CLAMP	13/16" 1-3/8" 1" 1-1/4" 1-1/2" 1-3/4" 2" 2-1/4" 2-1/2"
K11-CLAMP	2-3/4"
K12-CLAMP	3"



F38 Clamp Tool (not shown) (F-Series clamps only)

Industrial Couplers & Connectors



1/4" Series: Recommended for tools requiring up to 25 cfm of air, such as small drills, screwdrivers and air hammers using a 1/4" and 3/8" air hose.

Proper Selection Guidelines

3/8" Series: Recommended for tools requiring up to 50 cfm of air, such as drills up to 1/2", impact wrenches 3/8" to 5/8", and die grinders and chipping hammers using a 3/8" hose.

1/2" Series: Recommended for tools requiring up to 90 cfm of air, such as drills up to 1-1/4", impact wrenches 3/4" to 1-1/4", grinders 4" to 8", and heavy chipping and riveting hammers using a 1/2" hose.

Foster industrial couplers feature the standard industrial interchange design most widely used in industry. Please specify the same series size couplers and plugs when ordering. Plugs of one series size will not fit couplers of another size. Other types and styles of couplers and connectors are available.

Quick Change Couplers

with Male Pipe Thread

Model No.	Series	Thread Size
2903 3103 3303 4104 4304 4504 5105 5305 5505	1/4" 1/4" 1/4" 3/8" 3/8" 3/8" 1/2" 1/2"	1/8" MPT 1/4" MPT 3/8" MPT 1/4" MPT 3/8" MPT 1/2" MPT 3/8" MPT 1/2" MPT 3/4" MPT



Quick Change Couplers

with Female Pipe Thread

Model No.	Series	Thread Size
2803	1/4"	1/8" FPT
3003	1/4"	1/4" FPT
3203	1/4"	3/8" FPT
4004	3/8"	1/4" FPT
4204	3/8"	3/8" FPT
4404	3/8"	1/2" FPT
5005	1/2"	3/8" FPT
5205	1/2"	1/2" FPT
5405	1/2"	3/4" FPT



Quick Change Plugs

with Male Pipe Thread

Model No.	Series	Thread Size
12-3	1/4"	1/8" MPT
10-3	1/4"	1/4" MPT
14-3	1/4"	3/8" MPT
40-4	3/8"	1/4" MPT
42-4	3/8"	3/8" MPT
44-4	3/8"	1/2" MPT
52-5	1/2"	3/8" MPT
54-5	1/2"	1/2" MPT
56-5	1/2"	3/4" MPT



Quick Change Plugs

with Female Pipe Thread

Model No.	Series	Thread Size
13-3 11-3 15-3 41-4 43-4 45-4 53-5 55-5	1/4" 1/4" 1/4" 3/8" 3/8" 3/8" 1/2"	1/8" FPT 1/4" FPT 3/8" FPT 1/4" FPT 3/8" FPT 1/2" FPT 3/8" FPT 1/2" FPT
57-5	1/2"	3/4" FPT



Quick Change Couplers

with Hose Stem

Model No.	Series	Hose I.D.
3603	1/4"	1/4"
3703	1/4"	3/8"
4604	3/8"	1/4"
4804	3/8"	3/8"
4904	3/8"	1/2"
5705	1/2"	3/8"
5805	1/2"	1/2"
5905	1/2"	3/4"



Quick Change Couplers

with Hose Stem

Model No.	Series	Hose I.D.
16-3 17-3 46-4 48-4 49-4 59-5 60-5 61-5	1/4" 1/4" 3/8" 3/8" 3/8" 1/2" 1/2"	1/4" 3/8" 1/4" 3/8" 1/2" 3/8" 1/2" 3/4"



Barbed Hose Stems

Brass

Model No.	Thread Size	Hose I.D.
M-3	1/8" MPT	1/4"
M-4	1/8" MPT	5/16"
M-5	1/8" MPT	3/8"
M-6	1/4" MPT	3/16"
M-7	1/4" MPT	1/4"
M-8	1/4" MPT	5/16"
M-9	1/4" MPT	3/8"
M-11	1/4" MPT	1/2"
M-12	3/8" MPT	1/4"
M-13	3/8" MPT	3/8"
M-14	3/8" MPT	1/2"
M-15	3/8" MPT	3/4"
M-16	1/2" MPT	3/8"
M-17	1/2" MPT	1/2"
M-19	1/2" MPT	3/4"



Barbed Hose Stems

Steel

Model No.	Thread Size	Hose I.D.
3501	1/8" MPT	1/4"
3502	1/4" MPT	1/4"
3503	1/8" MPT	3/8"
3504	3/8" MPT	1/4"
3505	1/4" MPT	3/8"
3506	3/8" MPT	3/8"
3508	1/2" MPT	3/8"
3509	1/4" MPT	1/2"
3510	3/8" MPT	1/2"
3511	3/4" MPT	1/2"
3512	1/2" MPT	1/2"
3513	1/2" MPT	3/4"
3514	3/4" MPT	3/4"
3518	1" MPT	1"



Can be used in conjunction with Dixon universal coupling hose clamps.

Air Hose Couplings & Fittings

Universal Couplings

Male Thread

Model	Male
No.	Thread
UM-25-M	1/4"
UM-37-M	3/8"
UM-50-M	1/2"
UM-75-M	3/4"
UM-100-M	1"



Universal Couplings

Female Thread

Model	Female
No.	Thread
UF-25-M	1/4"
UF-37-M	3/8"
UF-50-M	1/2"
UF-75-M	3/4"
UF-100-M	1"



Universal Couplings

Hose End

Model No.	Hose I.D.
UH-37-M UH-50-M UH-62-M UH-75-M UH-100-M	3/8" 1/2" 5/8" 3/4" 1"



Universal Coupling Accessories







AWR-4 Rubber Gasket for **Universal Coupling**



UD-301-M Universal "Dead-End" Coupling



Universal 3-Way Coupling

Universal Coupling

Hose Clamps

Model No.	Hose I.D.	For Hose O.D.
CD	3/8"	11/16" to 7/8"
B5	1/2"	1-1/16" to 1-3/16"
BU9	3/4"	1-3/16" to 1-5/16"
A-10	7/8"	1-5/16" to 1-1/2"
B14	1"	1-21/32" to 1-15/16"



Double Bolt Hose Clamps

Model No.	Hose I.D.	Fits Hose O.D.
SL29	1/2"	7/8" to 1-1/8"
J48	3/4"	1-1/8" to 1-3/16"
JX49	1"	1-7/16" to 1-17/32"
DL14	1-1/4"	1-5/8" to 1-13/16"
DL20	1-1/2"	1-3/4" to 2-3/64"



Barbed Hose Stems

Steel



Model No.	Hose O.D.
DMA	1/4" x 1/4"
DMB	3/8" x 3/8"
DM1	1/2" x 1/2"
DM6	3/4" x 3/4"
DM11	1" x 1"

Couplings



K
Bı
l —
N

educer Bushing

rass



Model No.	MPT	FPT
PF20942	1/4"	1/8"
PF20962	3/8"	1/8"
PF20964	3/8"	1/4"
PF20982	1/2"	1/8"
PF20984	1/2"	1/4"
PF20986	1/2"	3/8"
PF209124	3/4"	1/4"
PF209126	3/4"	3/8"
PF209128	3/4"	1/2"
PF209168	1"	1/2"
B21612	1"	3/4"

Swivel Barbed Hose Stems

Brass



Model No.	MPT	Hose I.D.
M7S	1/4"	1/4"
M13S	3/8"	3/8"
M17S	1/2"	1/2"

Swivel Fittings

Brass



Model No.	MPT	FPT
25US	1/4"	1/4"
38US	3/8"	3/8"

Brass

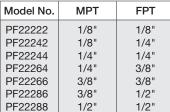
Model No.	FPT		
PF2072	1/8"		
PF2074	1/4"		
PF2076	3/8"		
PF2078	1/2"		
PF2079	3/4"		
PF2080	1"		
PF20842	1/4" x 1/8"		
PF20862	3/8" x 1/8"		
PF20864	3/8" x 1/4"		
PF20884	1/2" x 1/4"		
PF20886	1/2" x 3/8"		

Adapters Brass

Model No.	MPT	FPT
H0202	1/8"	1/8"
H0402	1/4"	1/8"
H0404	1/4"	1/4"
H0604	3/8"	1/4"
H0606	3/8"	3/8"
H0806	1/2"	3/8"
H0808	1/2"	1/2"
H0809	3/4"	3/4"
LINGIN	1"	1"



Hex Nipples Brass





Air Line Accessories



Vacuum Air Cleaner



Inexpensive, efficient tool for cleaning auto interiors. Ideal for repair shops and foundries for vacuuming scrap and dust instead of blowing off.

- Compact and lightweight
- Tremendous vacuuming power

Venturi Style



Michigan Pneumatic Model BLS

Safety Air Blow Gun

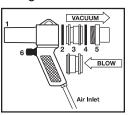
The first air duster ever made with a conical air curtain system to protect workers from injury. OSHA approved.



- Adjustable air curtain angle
- Designed for safety and efficiency

Blow/Vacuum Gun

A two-in-one cleaning gun for high powered vacuum cleaning or precise, high-velocity air pressure cleaning of machine tools. Also useful for cooling industrial and manufacturing processes. Deep hole gun kit available.



4. O-Ring 1. Body 2. O-Ring 5. End Section

3. Venturi 6. Trigger Assembly



Vacuum	4"
Air Pressure	101.5 psi
Air Consumption:	17.65 cfm
Air Output	123.65 cfm

Model:

BV11-DBK Gun with dust bag kit **BV22-DBK** Gun with dust bag kit

BV11 11mm Blow/Vacuum gun without dust bag kit **BV22** 22mm Blow/Vacuum gun without dust bag kit

Positive Grip Air Chuck Model CHAP-4400

1/4" I.D. x 12" hose with brass ball chuck and 1/4" female swivel fittings. Ideal for up to 250 psi.



Michigan Pneumatic Model 336-RT

Rubber-Tip Blow Gun



- Handy hang-up hook
- Rugged construction
- 1/4" female inlet
- Ideal for use on delicate surfaces
- Extension blow guns available

Safety Brush Blow Gun

Exclusive 2-in-1 safety brush blow gun features a standard blow gun with a choice of built-in wire, nylon or horsehair brushes for fast, easy air-blast cleaning. Blow brush conforms to OSHA standards. Replacement brushes available.



Model 801S Model 802S Model 803S Model 810K Safety blow gun with steel brush Safety blow gun with nylon brush Safety blow gun with horsehair brush Safety blow gun kit with all 3 brushes: steel, nylon and horsehair

Tire Inflation Gauge Model TGC-090

Rugged, compact, lightweight and sturdy. Designed for cars and trucks. Features aluminum casting and solid brass dial calibrated from 10-90 psi in 2 lb. increments.



Safety Air Blow Gun Model F5048AA

Lightweight, heavy-duty aluminum extension provides longer reach for cleaning hard-toreach areas. Delivers full power from the air compressor. Side ports draw ambient air inward, intensifying the volume of air power at the tip. Meets **OSHA** safety standards.



Adjustable auxiliary handle

	Inlet	Inlet Thrust		Dead End	
	PSI	(lbft.) (SCFM)		PSI	
80 13		170	15		
	100	16	208	17	
	120	18	244	21	
	(max.) 150	24	302	29	

Air Movers/Ventilators

Michigan Pneumatic

Venturi Style Air Movers

Michigan Pneumatic venturi style air movers are used in many industrial and construction sites where there is a need to disperse hazardous fumes, move air into a confined space, cool individuals in elevated temperature conditions, or ventilate equipment and machinery with a blast of directed air. Common applications include shipyards, refineries, chemical plants, paper mills and manhole ventilation.

- No moving parts
- Minimal required maintenance
- · Can be used as a blower or for exhaust
- Safe in hazardous areas
- Performance tested
- · Lightweight and portable











MP-10AM

Michigan Pneumatic Model JF20

Jet Fan

Features a heavy-duty, hi-tech, four blade design that is versatile for a wide range of applications. Can be used either as a blower or an exhauster, and is well suited for confined areas for the removal of hazardous fumes or contaminated air from applications such as welding or sand blasting.

- · Six turbulence-eliminating guide vanes
- Operates at lower RPMs while moving more air
- Heat treated to T6 aircraft aluminum specifications
- Stainless steel fan guard meets OSHA standards
- Use for general ventilation





Model No.	Overall Length	Base Diameter	Top of Horn Diameter	Bolt Circle Diameter	Base Slot Diameter	Weight	Air Inlet Thread
MP-3AMS	16.75"	7.31"	6.00"	6.56"	0.4"	6.2 lbs.	1/2"
MP-3AM	30.50"	7.31"	7.00"	6.56"	0.4"	9.2 lbs.	1/2"
MP-6AM	44.25"	11.25"	12.50"	10.50"	0.4"	23.2 lbs.	1"
MP-8AM	46.06"	14.37"	14.25"	13.62"	0.5"	35.2 lbs.	1"
MP-10AM	48.00"	17.00"	15.75"	15.50"	1.0"	41.6 lbs.	1"
JF20	12.50"	27.00"	-	* 20.00"	1.0"	95.0 lbs.	3/4"

* Matches American Petroleum Institute tank opening

Inlet Pressure - Total Air Flow

MP-3AMS

Model No.	40 psig	60 psig	80 psig	100 psig
MP-3AMS	815 cfm	981 cfm	1182 cfm	
MP-3AM	1017 cfm	1231 cfm	1462 cfm	
MP-6AM	2385 cfm	2885 cfm	3347 cfm	-
MP-8AM	3152 cfm	4152 cfm	4929 cfm	
MP-10AM	4898 cfm	6182 cfm	7304 cfm	
JF20	5920 cfm	7600 cfm	9100 cfm	10420 cfm

Inlet Pressure - Air Consumption

Model No.	40 psig	60 psig	80 psig	100 psig
MP-3AMS	36 scfm	50 scfm	62 scfm	
MP-3AM	35 scfm	45 scfm	62 scfm	
MP-6AM	73 scfm	98 scfm	124 scfm	-
MP-8AM	114 scfm	152 scfm	193 scfm	
MP-10AM	154 scfm	209 scfm	274 scfm	
JF20	60 scfm	114 scfm	186 scfm	292 scfm

Pneumatic air movers have been tested at an independent laboratory. The free flow ratings listed above are based on tests to AMCA Standard 210. Under identical testing situations, pneumatic air movers equalled or exceeded the air flow of competitively manufactured air movers.



		l .
Α	D	Н
Aircraft Accessories33, 102-104	Die Grinders53-58	Hammers
Air Hammers - Automotive 98-99, 104	Accessories59-61	Accessories 101-105, 112-114
Air Hoists 138	Drill Chucks 24, 38-39, 42	119, 120, 134-135, 155
Air Hose 154, 157	Drills	Automotive
Air Line Accessories152-160	Accessories 33, 38-39, 42, 134-137	Chipping109-111, 114
Air Marking Pen91	1/4"-1/2" 30-32, 34-35	Clay Diggers129
Air Movers 161	9/16"-3" 36-37, 39-41, 43	Nail Driving Attachment 101, 105
Air Nippers76	Angle	One-Shot
	Corner41	Palm98
Б.	Heavy-Duty32, 34-37, 40-41	Paving130-131
В	Magnetic	Riveting105
Poloneero 149 140	Non-Reversible 30-32, 34-35, 41	Roto
Balancers 148-149	Reversible	Scaling 115-118, 120, 122-123
Beam Clamps144	Rock136	Hoists
Bench Grinders73	Wood Borer36-37, 40	Air
Bevelers 82	7 VOOG BOIEL	
Blow Guns 160		Hand Chain
	E	Lever142-143
С		Tugger146-147
	Electric Tools75, 79-84	Hose, Air 154, 157
C-Clamps 150	Engraving Tools91	Hose Swivel155
Car Shaker 151		Hose Reels149
Caulking Gun151	F	Hydraulic Jacks145
Chain Hoists	Г	Hydraulic Pump88
Air138	Filing Tools52, 77	
Hand139-141	Filters 153	
Lever142-143		•
	Fittings155, 158-159	Impact Wrenches
Chain Pullers142-143	Foot Control Pedal95-96	Accessories22-25
Chipping Hammers 109-111, 114		Angle
Accessories112-114, 155	G	Automotive4-8
Chisels		1
Chipping Hammer112	Gauges 152-153	Heavy-Duty
Clay Digger132-133	Grease Guns151	Industrial9-21
Panel Cutter102	Grinders	Pistol 4-10, 15, 20-21
Pavement Breaker132-133	Accessories 59-61, 72-73	Pulse/Pulsus17-21
Rivet Buster108	Angle 54-55, 66-69	Ratchet4
Riveter102-103, 108	Belt63-64	Straight4, 6, 9-14, 21
Weldflux Scaler119	Bench73	Torque Controlled21
Zip Gun102-103	Cone63-64	
Chucks 24, 38-39, 42	Cup Wheel68-71	J
Clamps 144, 150, 157, 159	Die53-58	
Clay Diggers129	Electric	Jacks
Accessories129, 132-133, 155		Toe & Screw151
Collets & Collet Inserts59-61	Extended Die54-55, 58, 62	Hydraulic145
Compression Riveters92-93	Pencil, High-Speed53	Trydradio
Concrete Vibrators135	Port-A-Belt	-
	Small Wheel	L
Confined Space Ventilators 161	Straight62-65	
Connectors	Vertical70-71	Lubricators152-154
Construction Equip 105-108, 124-137	Water Feed68-69	
Core Knock-Out Tool114	Grinding Wheels72-73	M
Couplers137, 158-159		
Cut-Off, Utility74		Manifold 156
Cutting Tools 43, 74-85		Marking Pen91
		Metal Shears80-81, 83
	•	

Index



	N
	ers 115-117, 120-121
Nibblers	
	82, 85
	82, 84
	76
	s 76
Nutrunners .	39
	0
Oil	155
	Р
	-
	91
	reakers130-131
	s132-133
•	ammer Accessories . 104
	47-48
	rs86-87, 89
	142-143
Pulse/Pulsus	Tools17-21
Punch/Flang	e Tools 91
	R
Rammers	124-127
Accessories	s 128
Accessories	
Accessories Ratchet Wre	s 128
Accessories Ratchet Wres Regulators Retainers	s
Accessories Ratchet Wres Regulators Retainers	s 128 nches 4
Accessories Ratchet Wres Regulators Retainers Chipper Rivet Buste	s
Accessories Ratchet Wres Regulators Retainers Chipper Rivet Buste	s
Accessories Ratchet Wres Regulators Retainers Chipper Rivet Buste Riveter	s
Accessories Ratchet Wres Regulators Retainers Chipper Rivet Buste Riveter Riveter Pump Riveters	s
Accessories Ratchet Wres Regulators Retainers Chipper Rivet Buste Riveter Riveter Pump Riveters	s
Accessories Ratchet Wres Regulators Retainers Chipper Rivet Buste Riveter Riveter Pump Riveters	s
Accessories Ratchet Wrei Regulators Retainers Chipper Rivet Buste Riveter Riveter Pump Riveters Accessories Aircraft	s
Accessories Ratchet Wrei Regulators Retainers Chipper Rivet Buste Riveter Riveter Pump Riveters Accessories Aircraft	s
Accessories Ratchet Wrei Regulators Retainers Chipper Rivet Buste Riveter Pump Riveters Accessories Aircraft Automotive	s
Accessories Ratchet Wrei Regulators Retainers Chipper Rivet Buste Riveter Pump Riveters Accessories Aircraft Automotive Blind	s
Accessories Ratchet Wrei Regulators Retainers Chipper Rivet Buste Riveter Pump Riveters Accessories Aircraft Automotive Blind Chisels	s
Accessories Ratchet Wrei Regulators Retainers Chipper Rivet Buste Riveter Pump Riveters Accessories Aircraft Automotive Blind Chisels Compression	s
Accessories Ratchet Wrei Regulators Retainers Chipper Rivet Buste Riveter Pump Riveters Accessories Aircraft Automotive Blind Chisels Compression Hand	s
Accessories Ratchet Wrei Regulators Retainers Chipper Rivet Buste Riveter Pump Riveters Accessories Aircraft Automotive Blind Chisels Compression Heavy-Duty	s
Accessories Ratchet Wrei Regulators Retainers Chipper Rivet Buste Riveter Pump Riveters Accessories Aircraft Automotive Blind Chisels Compression Hand Heavy-Duty Nail Driving	s
Accessories Ratchet Wrei Regulators Retainers Chipper Rivet Buste Riveter Pump Riveters Accessories Aircraft Automotive Blind Chisels Compression Heavy-Duty Nail Driving One-Shot	s
Accessories Ratchet Wrei Regulators Retainers Chipper Rivet Buste Riveter Pump Riveters Accessories Aircraft Automotive Blind Chisels Compressic Hand Heavy-Duty Nail Driving One-Shot POP®	s
Accessories Ratchet Wrei Regulators Retainers Chipper Rivet Buste Riveter Pump Riveters Accessories Aircraft Automotive Blind Chisels Compression Hand Heavy-Duty Nail Driving One-Shot POP® Rivet Buste	s
Accessories Ratchet Wrei Regulators Retainers Chipper Rivet Buste Riveter Pump Riveters Accessories Aircraft Automotive Blind Compressic Hand Heavy-Duty Nail Driving One-Shot POP® Rivet Buste Rivet Sets	s
Accessories Ratchet Wrei Regulators Retainers Chipper Rivet Buste Riveter Pump Riveters Accessories Aircraft Chisels Compression Hand Heavy-Duty Nail Driving One-Shot POP® Rivet Buste Rivet Sets Riv-Nut/Riv	s
Accessories Ratchet Wrei Regulators Retainers Chipper Rivet Buste Riveter Pump Riveters Accessories Aircraft Chisels Compressic Hand Heavy-Duty Nail Driving One-Shot POP® Rivet Buste Rivet Sets Riv-Nut/Riv Squeezer A	s

Accessories	
Rivet Sets	
Rock Drills	134, 136
Accessories	134-137
Roto Hammers	134
Accessories	134-135
Routers	
S	
Sanders	
Accessories	63, 72-73
Angle	
Belt	
Disc	
Dual Action	
Jitterbug	
Orbital	
Orbital w/Vacuum.	
Palm	
Right Angle	,
Straight	
Vacuum Assisted	
Vertical	
Water Feed	
Sand Rammers	
Accessories	
Saws	120
Accessories	77-78
Band	
Chain	
Circular	
Concrete	
Panel	
Reciprocating	
Rotary	
Scaling Hammers	
Accessories	112-113 110
Concrete	
Long Reach	
Needle	
Piston	
Triplex	
Weldflux	
Scissor Shears	
Screwdrivers	
Accessories	
Scribe	
	91
Shears	00 01 00
Air	
Electric	
Sockets, Impact	
Spray Guns	91
Springs, Retainer	440 444
Chipper	
Rivet Buster	
Riveter	102-103

Squeezers, Rivet92-93
•
Accessories88, 94-97
Stone Tool
Swivels 155, 158-159
Т
Tampers126-127
-
Tappers
Tire Gauge 160
Tool Balancers 148-149
Torque Controlled, Impacts21
Trimmers
Trolleys 144
Tuggers 146-147
1499013
U
Habaaaa I Oo aa baaa
Universal Couplings159
Utility Cut-Off
V
V
Vacuums, Air Cleaner 160
Ventilators/Air Movers161
Vertical Grinders70-71
Vertical Sanders 48
Vibrators 135, 151
Vises151
W
W.18. 0. 1
Weldflux Scalers115-118, 120
Winches146-147
Wire Brush/Wheel72
Wire Trimmers 76
Wood Borers36-37, 40
, ,
Z
Zip Guns 99-101

As a valuable link in your supply chain, **Michigan Pneumatic** maintains an enormous warehouse inventory.

If you are unable to find the items you require, please call our Customer Service Staff:

1-800-521-8104

Conversion Tables



In.-Lbs. x 0.113 = Newton Meters (Nm) $Nm \times 8.849 = In.-Lbs.$ Ft. -Lbs. x 1.356 = NmNm \times 0.737 = Ft.-Lbs.

Torque Conversion

FtLbs. to Newton Meters (Nm)			
FtLbs.	Nm	FtLbs.	Nm
1	1.356	64	86.8
2 3	2.7	65	88.1
4	4.1 5.4	66 67	90.0
5	6.8	68	90.9 92.2
6 7	8.1 9.5	69 70	93.6 94.9
8	10.9	70	96.3
9	12.2	72	97.6
10	13.6	73	99.0
11	14.9	74	100.3
12	16.3	75	102.0
13	17.6	76	103.1
14	19.0	77	104.4
15	20.3	78	105.8
16	21.7	79	107.1
17	23.1	80	108.5
18	24.4	81	110.0
19	25.8	82	111.2
20	27.1	83	112.6
21	28.5	84	114.0
22	29.8	85	115.3
23	31.2	86	117.0
24	32.5	87	118.0
25	33.9	88	119.3
26	35.3	89	121.0
27	36.6	90	122.0
28	38.0	91	123.4
29	39.3	92	125.0
30	40.7	93	126.1
31	42.0	94	127.5
32	43.4	95	129.0
33 34	44.8	96 97	130.2
35	46.1 47.5	98	131.5 133.0
36	48.8	99	134.2
37	50.2	100	135.6
38	52.0	110	149.2
39	52.9	115	156.0
40	54.2	120	163.0
41	55.6	125	170.0
42	57.0	130	176.3
43	58.3	135	183.1
44	60.0	140	190.0
45	61.0	145	197.0
46	62.4	150	203.4
47	63.7	155	210.2
48	65.1	160	217.0
49	66.4	165	224.0
50	67.8	170	231.0
51	69.2	175	237.3
52	70.5	180	244.1
53	71.9	185	251.0
54 55	73.2	190	258.0
55 56	74.6	195	264.4
56 57	75.9 77.3	200 225	271.2 305.1
58	78.7	250	339.0
59	80.0	275	373.0
60	81.4	300	407.0
61	82.7	350	475.0
62	84.1	400	542.4
63	85.4	130	O TE.T
- 00	30.1		

Torque Conversion

In.-Lbs. to Newton Meters (Nm)

FtLbs.	Nm	FtLbs.	Nm
5	0.565	90	10.17
10	1.13	100	11.30
15	1.70	110	12.40
20	2.26	120	13.60
25	2.83	130	14.70
30	3.39	140	15.80
35	3.96	150	17.00
40	4.52	160	18.10
45	5.09	170	19.20
50	5.65	180	20.30
60	6.78	190	21.50
70	7.91	200	22.60
80	9.04		

Air Pressure

PSI	kPa*	Bar [†]
90	620	6.0
95	655	6.5
100	690	7.0

^{*} Preferred - Approximate to the nearest 5 kPa

Standard Sheet Steel Gauge

Gauge	Decimal	Gauge	Decimal
3	.239	12	.104
4	.224	13	.089
5	.209	14	.074
6	.194	15	.067
7	.179	16	.059
8	.164	17	.053
9	.149	18	.047
10	.134	19	.041
11	.119	20	.035

Lbs. to Kilograms

Lbs.	Kg.	Lbs.	Kg.
1/16	.028	10	4.536
1/8	.057	11	4.989
3/16	.085	12	5.443
1/4	.113	13	5.987
5/16	.142	14	6.350
3/8	.170	15	6.804
7/16	.198	16	7.257
1/2	.227	17	7.711
9/16	.255	18	8.165
5/8	.283	19	8.618
11/16	.312	20	9.072
3/4	.340	21	9.525
13/16	.369	22	9.979
7/8	.397	23	10.433
15/16	.425	24	10.886
1	.454	25	11.340
2	.907	26	11.793
3	1.361	27	12.247
4	1.814	28	12.701
5	2.268	29	13.154
6	2.722	30	13.608
7	3.175	31	14.061
8	3.629	32	14.515
9	4.082		

[†] Approximate to the nearest .5 Bar

Fax/Mail-In Order Form



MICHIGAN PNEUMATIC Tool, Inc.

V-Code: (3-Digit Code on back of Credit Card)

10650 Cloverdale • P.O. Box 04950 • Detroit, MI 48204-0950

Phone: (313) 933-5890
Toll Free: 1-800-521-8104
www.michiganpneumatic.com
e-mail: mpt@michiganpneumatic.com

24 Hour Fax Line (313) 933-0440 Order Now

If you require an item not in this catalog, please call and we will

obtain it for you.

Bill To: Customer Acct. No.: Purchase Order No.: Contact: Company Name: Address: City: State: Phone: ()		Reference Purchase Order Contact: Company Name: Address: City: State: Phone: ()	Reference Purchase Order No.:		
Quantity Iter	n Number	Description		Unit Price	Total
	MPTCAT	Catalog		3.00	
	Marila de CD		¬ s	ubtotal	
	payable to: atic Tool, Inc. require a money eck. MasterCard	ment (please check one) C.O.D. Open Account (I agree to the terms stated below) 99% of all orders are shipped the same day. Expires: /	tax. If e enter sa	nts add 6% sales exempt, please les tax # below. In the same sales exempt, please les tax # below. In the sales tax # below. In the sales tax # below. In the sales tax # below.	plicable)

Terms: Net 30 days, FOB Detroit. 1-1/2% service charge per month (18% per annum) will be added on past due invoices. Firms with established credit or an approved Dun & Bradstreet rating will be shipped on an open account basis. New cutomers without a good rating should submit a completed credit application. Please allow up to three weeks for processing. For immediate delivery, if credit has not yet been established, please indicate above whether to ship your order C.O.D., credit card, or if a check has been enclosed (Some restrictions may apply).

Minimum Billing: \$25.00 Net (\$50.00 if using Credit Card). For information concerning returns or damages/shortages, see page 2. Note: Shipping and handling charges for UPS shipments (items under 150 lbs.) will be added to your credit card, invoice or C.O.D. shipments. When sending a check with your order, add a minimum shipping & handling charge of \$8.50. We will bill you for any difference in freight charges. Any shipment over 150 lbs. will be shipped via truck, freight collect, including \$5.00 per pallet LTL handling fee.

Prices of any product are subject to change or withdrawal without notice.

Print Name _



MICHIGAN PNEUMATIC TOOL, INC.

10650 Cloverdale • P.O. Box 04950 • Detroit, MI 48204-0950
Toll Free: 1-800-521-8104 • Phone: (313) 933-5890 • Fax: 313-933-0440
www.michiganpneumatic.com • e-mail: mpt@michiganpneumatic.com

Commercial Credit Application					
Date	DUNS Number	Purchase Order Required?	Taxable?	If Tax Exempt, enter Tax Exempt number (certificate copy must be attached)	
Company Information					
Full Legal Business Name			Billing Phone Number	E-mail Address	
DBA or AKA			Billing Fax Number	Shipping Phone Number	Shipping Fax Number
Billing Address			City	State	Zip Code
Shipping Address		City	State	Zip Code	
Business Credit Information					
Name of Principal(s), Authorized Officer(s) or Owner(s)		Title(s)	Home Address		Phone Number
2.					Phone Number
					Phone Number
3. Name of Person Responsible	e for Paying Invoices	Title	Phone Number	Number of Employees	Type of Business
Taxpayer ID Number	In Business Since	Number of Locations	Estimated Annual Sales	Names of Persons Authorize	L d to Make Purchases
Company Type (check one)	☐ Partnership	☐ Corporation ☐ Ot	ther (please specify)		
Trade & Bank References (please supply companies which are well rated with Dun & Bradstreet)					
Trade Reference Name Contact			are well rated with Dull & D	Phone Number	Fax Number
Address			City	() State	() Zip Code
Trade Reference Name		Contact		Phone Number	Fax Number
Address			City	() State	() Zip Code
Trade Reference Name		Contact		Phone Number	Fax Number
Address			City	() State	() Zip Code
Bank Name		Phone Number	Fax Number	Contact	Checking Account Number
Bank Address		()	()	Zip	Savings Account Number
Darity idarees		City	Ciaio		Gavinge / Goodine (Valinge)
For faster processing of your application, please fill out all information where required. Your assistance will be greatly appreciated. Please enclose your latest year end financial statement and interim statements if possible.					
Guaranty Agreement					
In consideration of the extension of credit, granted by Michigan Pneumatic Tool, Inc. ("Seller"), the undersigned does hereby unconditionally guaranty payment of whatever amount the Credit Applicant, named above, shall at any time owe to Seller on account of goods and materials hereafter delivered, furnished or supplied, whether said indebtedness is in the form of notes, bills or open account. This shall be an open and continuing guaranty, and shall continue in force notwithstanding any change in the form of such indebtedness, or renewals of extensions granted by Seller, without obtaining any consent thereto, and until expressly revoked by written notice from me to you, and any such revocation shall not, in any manner, affect my liability as to any indebtedness contracted for prior thereto. The undersigned Guarantor further agrees to pay all expenses, including court costs, attorney's fees paid or incurred by the Seller in collection of any or all amounts owed them by the Credit Applicant or in enforcing this Guaranty Agreement.					
This guaranty shall be a continuing, absolute and unconditional guaranty, and shall be enforceable by Seller, its successor or assigns. All diligence in collection or protection, and all presentment, demand, protest, and/or notice of dishonor, default, nonpayment, or of the creation and existence of any and all guaranteed debts, and of any and all extensions of credit and indulgence hereunder, are expressly waived. The liability of the undersigned Guarantor(s) shall be joint and several. Payment from the Guarantor of monies due and owing as a result of this Guaranty Agreement shall be due upon demand by Seller.					
The undersigned represents and warrants that all of the information provided in this Commercial Credit Application is true and accurate and that Seller may rely upon it in deciding to grant credit.					
If this credit application is approved, I agree to your terms of Net 30 Days. A finance charge of 1-1/2% per month, 18% per annum, will be added on past due invoices.					
Print Name:					
Address:					
Sign Individually:			Sign Individually:		

Air Tool Repair Service

Let Michigan Pneumatic Tool Be Your Service Department

- All tools are completely torn down.
- Every part is carefully inspected for wear and tear.
- · All worn parts are replaced.
- Every part is thoroughly cleaned and degreased.
- Tools are reassembled to manufacturer's specifications.
- Every tool is inspected with air consumption meters, tachometers and torque calibrators.
- Fast service is standard procedure. Estimates are provided upon request, or when the cost to repair exceeds 50% of the new tool price.



Gena Davidovs, Denis Birger, Ben Rudicil, Charles Cremeans Andrew Skakun, Scott Fronczak

Your Satisfaction with MPT's Quality and Performance is Guaranteed

Repair Service Rental Fleet



Maintenance and Lubrication

All **Michigan Pneumatic** air tools are built to withstand the most rigorous applications. Receive your money's worth from your tools by maintaining and operating them properly. Proper tool installation, care and regularly scheduled preventive maintenance can more than double tool life. Proper air line filters, regulators and lubricators will also increase tool efficiency.

Air Supply

Optimum air tool performance is based on a clean, dry air supply that delivers 90 psi of air pressure at the tool, while the tool is running. Lower air pressure will reduce the efficiency of the tool. Air line filters will effectively eliminate moisture and corrosive particles from the air supply. To get the ultimate in performance from your air tool's ample air compressor capacity, proper air hoses and fittings are essential.

Lubrication

Proper lubrication is the most important requirement in preventive maintenance. The majority of tool failures can be linked to inadequate lubrication. Tools should be oiled daily through the air inlet or through the lubricators. Air line lubricators automatically provide oil to tools allowing them to operate at peak efficiency. Use a light oil similar to a #10 spindle oil, or **Michigan Pneumatic** oil for best results.

Periodic Inspection

For maximum performance and protection of your air operated equipment, inspect all tools regularly to prevent unnecessary damage and prevent downtime. All air line accessories should be checked on a regular basis.

